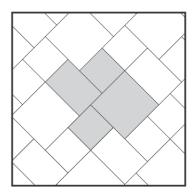

Tile Patterns Made Simple

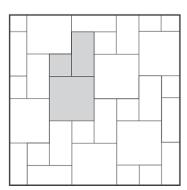


Format 45x45 39,1% 30x30 34,8%

30x45 26,1%

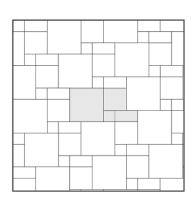


Format 60x60 66,7% 30x60 33,3%



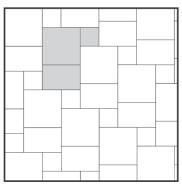
Format

30x30 14,3%	15x15 14,3%
30x60 28,6%	15x30 28,6%
60x60 57,1%	30x30 57,1%



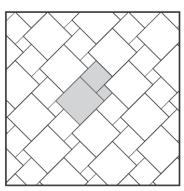
Format 45x45 56,3% 15x30 12,5%

15x15 6,2% 30x30 25%



Format

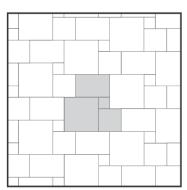
49x49 52% 33x49 35% 24,5x24,5 13%



Format

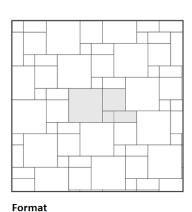
15x15 7,2% 30x30 28,6%

45x45 64,2%

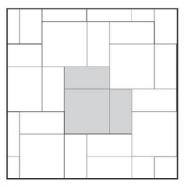


Format

15x15 5% 30x45 30% 30x30 19,9% 45x45 45,1%

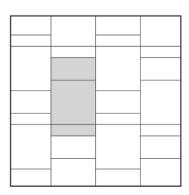


45x45 56,3% 15x30 12,5% 15x15 6,2% 30x30 25%



Format

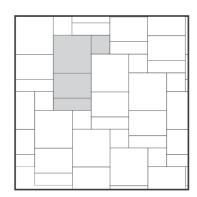
60x60 50% 30x60 50% 30x30 50% 15x30 50%



Format

60x60 57,1% 30x60 28,6%

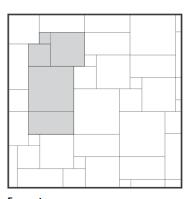
15x60 14,3%



Format

50x50 44,4%


15x50 14,7% 30x50 29,9% 25x25 11%




Format

15x15 2,7% 45x45 23,7% 30x60 21% 30x30 10,6%

60x60 42%

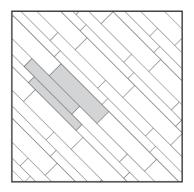


Format 45x45 69,2% 30x30 30,8%



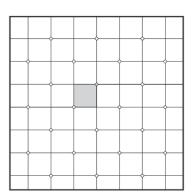
Format 60x60 39,4% 45x45 21,8%

30x45 29% 30x30 9,8%




Format 20x100 46% 15x100 31%

10x100 23%

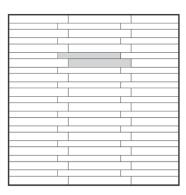


Format 45x45 99,5% 4,5x4,5 0.5%

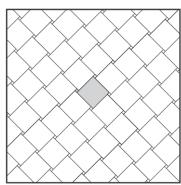


Format 30x45 54,6% 30x30 36,4%

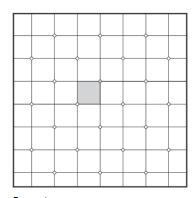
15x15 9%



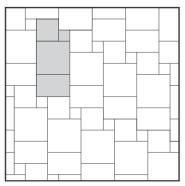
Format 10x90 42,9% 15x90 57,1%




Format 30x30 98,6% 3,5x3,5 1,4%



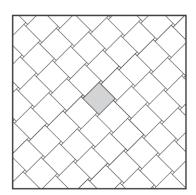
Format 30x30 99,3% 3,5x3,5 0,7%



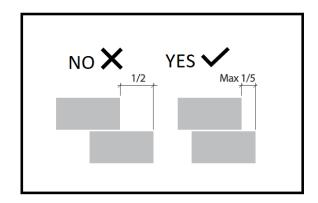
Format 15x15 5% 45x45 45,1% 30x45 30% 30x30 19,9%



Format 15x90 40% 20x90 60%



Format 45x45 99% 4,5x4,5 1%



- * We are recommend using at least 2mm joint when you are laying same size ectified edged tiles
- * We are recommend using more than 2mm joint when you are laying different sized rectified edged tiles
- * We are recommend using **3mm** or more joint when you are laying same sized **non-rectified** edged tiles

Ceramica Homes

www.ceramicahomes.com.au