### CLEARION™ ELITE ELECTRIC APPLIANCE

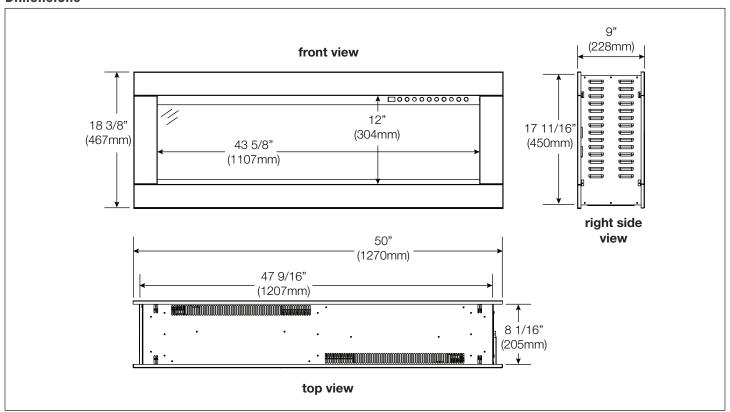


### **Specifications**

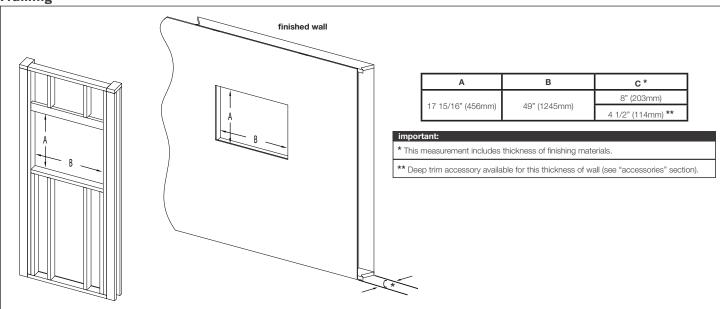
Model	BTU	Width		Height		Depth		Viewing Area
NEFBD50HE	5,000 /	Actual	Framing	Actual	Framing	Actual	Framing	43 5/8 x 12
	10,000	50	49	18 3/8	17 15/16	9	8 / 4 1/2*	

<sup>\*</sup> Deep trim accessory available for 4 1/2" (114mm) thick walls (see "accessories" section of manual).

#### **Dimensions**



### **Framing**



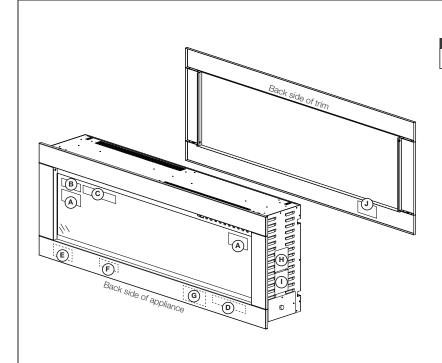
Product information provided is not complete and is subject to change without notice. Please consult the installation manual for the most up to date installation information.

W415-2032 / 09.06.19

# **CLEARION™ ELITE ELECTRIC APPLIANCE**



### **Label Location**

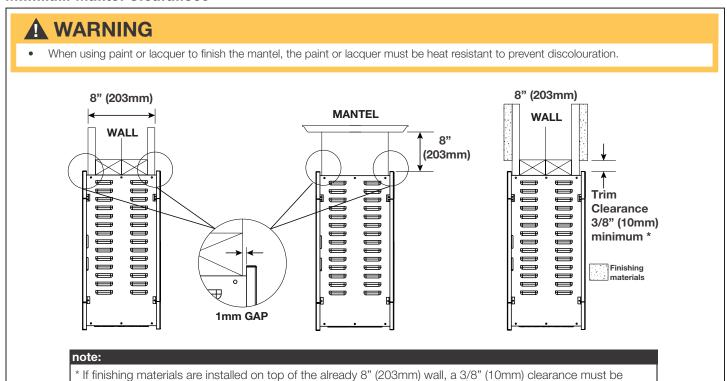


# **note:**Labels may not always appear exactly where they are illustrated.

Ref.	Part Number	Description		
A*	W385-2235	Locker Label		
B*	W385-1946	"Do Not Cover" Label		
C*	W385-2017	"Hot Surface" Label		
D**	W385-2163	Warning Label		
E**	W385-2408	Rating Plate		
F**	-	Serial Number Label		
G**	W385-2167	Caution Label		
Н	W385-4513	120V Hard-Wiring Label		
I	W385-4514	240V Hard-Wiring Label		
J***	W385-4515	Wiring Diagram Label		

- \* Labels located on front and back sides of glass.
- \*\* Label located behind trim on front and back sides of appliance.
- \*\*\* Labels located on back side of trim.

### **Minimum Mantel Clearances**



maintained at the top of the trim in order to service the appliance.

### CLEARION™ ELITE 60" ELECTRIC APPLIANCE

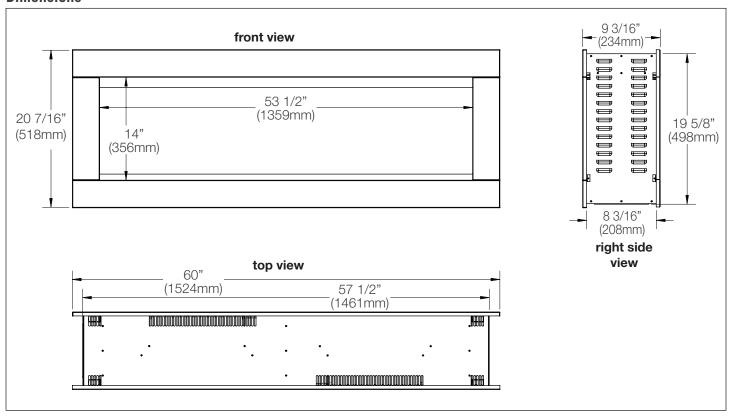


### **Specifications**

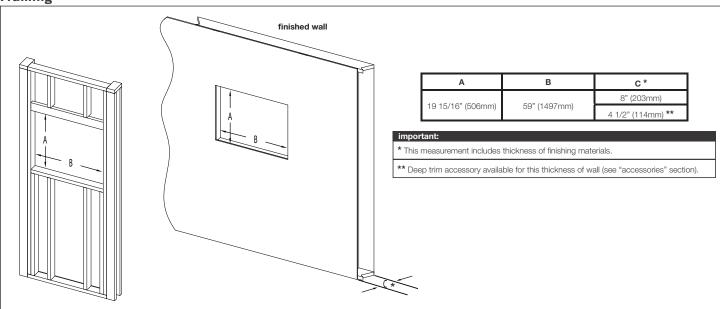
Model	BTU	Width		Height		Depth		Viewing Area
NEFBD60HE	5,000 /	Actual	Framing	Actual	Framing	Actual	Framing	53 1/2 x 14
	10,000	60	59	20 7/16	19 15/16	9 3/16	8 / 4 1/2*	

<sup>\*</sup> Deep trim accessory available for 4 1/2" (114mm) thick walls (see "accessories" section of manual).

#### **Dimensions**



### **Framing**



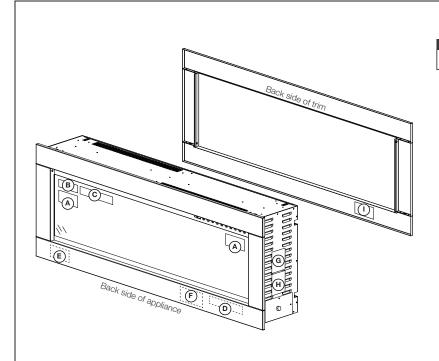
Product information provided is not complete and is subject to change without notice. Please consult the installation manual for the most up to date installation information.

W415-2914 / 04.16.20

### CLEARION™ ELITE 60" ELECTRIC APPLIANCE



### **Label Location**



## **note:**Labels may not always appear exactly where they are illustrated.

Ref.	Part Number	Description		
A*	W385-2235	Locker Label		
В*	W385-2210	"Do Not Cover" Label		
C*	W385-2017	"Hot Surface" Label		
D**	W385-2163	Warning Label		
E**	W385-2469	Rating Plate		
F**	W385-2167	Caution Label		
G	W385-4513	120V Hard-Wiring Label		
н	W385-4514	240V Hard-Wiring Label		
l***	W385-2477	Wiring Diagram Label		

- \* Labels located on front and back sides of glass.
- \*\* Label located behind trim on front and back sides of appliance.
- \*\*\* Labels located on back side of trim.

#### **Minimum Mantel Clearances**

