

WTB5404SC

503L top freezer refrigerator, natural stainless steel with pole handles, FlexStor adjustable door bins, 4-star energy rating, FreshSeal[™] sealed crisper with humidity control, & SpillSafe glass shelves



Product Details

FEATURES

Flat Door Design	Pole Handles	Full-width humidity controlled crisper bin	Spillsafe™ glass shelves
FamilySafe™ lockable compartment	Fingerprint Resistant Real Stainless Steel	Twist Ice & Serve Dispenser	LED lighting
Blue feature lighting	Multi-flow air delivery system	Frost free	More environmentally friendly refrigerant (R600a)
Internal electronic controls	Quick chill function	Temperature sensor	Service mode with diagnostics feature
Door alarm	Egg tray	Rear rollers	Adjustable front rollers
Hidden hinges			

BENEFITS

Understanding new capacity and energy ratings From the 15th August 2021, the way refrigerators are tested to calculate Energy Star Ratings and energy consumption have changed. This means that the capacity and energy rating calculations have changed, however the product remains unchanged. Be sure to check all new ratings to ensure that your comparisons are consistent with the new standards.

Stylish Design

Crafted with ultra-modern flat doors, elegant handle options and your choice of Dark or Natural Real Stainless Steel or white your fridge will be the centrepiece of your kitchen. (Options vary by model)



FreshSeal Crispers

Our FreshSeal Crispers have advanced seals, and with humidity control you get better flexibility to look after your food the right way. Our seals assist in preventing moisture loss, while the humidity control lets you provide a better environment for fresher tasting food.

FlexStor Adjustable Door Bins

When life gets busy, flexibility is a life saver. Thats why Westinghouse created the FlexStor system. The adjustable door bins allow for quick and easy adjustment whenever or however you need it. We make it easy to do more with your fridge.

SpillSafe[™] Glass Shelves

Spills happen, but when they do, the world doesnt have to end. The Westinghouse SpillSafe[™] glass shelves help with the mess by containing the spilt liquid to one shelf, so you have less to clean.

Specifications

PRODUCT PROFILE

Domestic warranty details (yrs)	2
Additional domestic warranty for the sealed refrigeration system only (yrs)	3
Refrigerator Type	top mount
Exterior door finish	Stainless steel
Handle design	bar handle
Fridge door opening	left or right
Cooling system	frost free
Refrigerant	R600a
Compressor	Inverter

DIMENSIONS

Total height (mm)	1725
Cabinet height (mm)	1718
Total width (mm)	796
Cabinet width (mm)	790
Total depth (mm)	769
Cabinet depth (mm)	641
Depth door open 90degree (mm)	1457
Food Compartment Capacity (L) - AS/NZS 4474.1 2007 (IEC 62552- 2015) *	384
Freezer Compartment Capacity (L) - AS/NZS 4474.1 2007 (IEC 62552- 2015) *	119
Convertible Compartment Capacity (L) - AS/NZS 4474.1 2007 (IEC 62552- 2015) *	503
Food compartment capacity (gross in litres)	395



WTB5404SC

DIMENSIONS

Freezer compartment capacity (gross in litres)	141
Total Gross Capacity (L)	536
Food compartment capacity (net in litres)	381
Total Net Capacity (L)	497

ENERGY

Energy Star Rating - 4 AS/NZS 4474.1 2007 (IEC 62552- 2015) *

Energy Consumption (kWh/year) - AS/NZS 4474.1 2007 (IEC 62552-2015) *

Energy Star Rating AS/NZS 4.0 4474.2:2009

Energy consumption AS/NZS 4474.2:2009 (kWhr/yr) 366

353

REFRIGERATOR SYSTEM

Controls	electronic (without display)
Controls location	internal
Controls type	touch
Control functions	quick chill
Door alarm	fridge

FOOD COMPARTMENT

CHILLER COMPARTMENT

SHELVING

Shelf material

glass



WTB5404SC

Large compartment	1	Type of shelf	spill safe shelf,adjustable shelf
Small compartment	1		

CRISPERS

 -	 		-
 G	 ГΠ	NL	\mathbf{C}
G		IN	G.
-			_

Crisper lid/shelf	glass	Feat
Crispers Runner system	suspended	Mair
Full width crisper	1	
Crisper features	humidity controlled	

Feature lighting	blue LED
Main light	LED

FOOD COMPARTMENT DOOR

BINS		
Deep bottle bin	1	
Shallow bin	1	

SPECIAL COMPARTMENTS

Family Safe lockable 1 compartment

FREEZER COMPARTMENT

ICE FACILITY	ICE	FACI	LITY
--------------	-----	------	------

Twist ice and serve

2

SHELVING

Shelving	glass shelf
Type of shelf	spill safe shelf



FREEZER DOOR

INTERNAL

Freezer door bins - full width

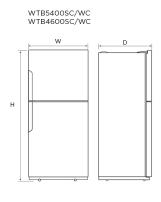
Seals

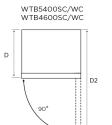
fixed, mould resistant


1



Dimensions







WTB5404SC WTB4604SC

۹n°

н







Front face of bench aligned to front corner edge of cabinet.

If you have a cupboard above the refrigerator with a rear gap of less than 100mm (Y), recommended minimum clearance at the top of the refrigerator increases from 30mm to 70mm (X).

Please note: Doors are designed to sit proud of cabinetry (not flush).

When positioned In a corner area, clearance of at least 350mm on the hinge side will allow the doors to open enough to enable the removal of bins and shelves. This required clearance increases to 550mm for those models with telescopic extension slide-out bins.

Dimensions	Product Height (H)	Product Width (W)	Product Depth (D)	Product Depth (D2) (Door Open)	Airspace	Side - both	Тор	Behind
WTB5400SC/WC	1725	796	723	1457	WTB5400SC/WC	30	50	50
WTB5404SC	1725	796	769	1457	WTB5404SC	30	50	50
WTB4600SC/WC	1725	699	723	1360	WTB4600SC/WC	30	50	50
WTB4604SC	1725	699	769	1360	WTB4604SC	30	50	50

IMPORTANT

These dimensions are a guide only. All measurements are in millimetres (mm). For complete installation instructions, refer to the manual provided with product. © 2021 Electrolux Home Products Pty Ltd. ABN 51 004 762 341. W_DIM_LTM_Oct21



Terms and Conditions

IMPORTANT

This is a guide of product dimensions only. For complete installation instructions, refer to the manual provided with product.

PRODUCT INFORMATION

The descriptors and illustrations in this publication apply to the specific products and models described as at the date of issue. Under our policy of continuous productdevelopment, product specifications may change without notice. Prospective purchasers should therefore check with their retailer to ensure this publication correctly describes theproducts that are being offered for sale. All information supplied is to be used for general reference purposes only and is on the understanding that Electrolux Home Products PtyLtd (Australia) and Electrolux (NZ) Ltd (New Zealand) will not be liable for any loss, liability or damage of whatever kind arising as a result of reliance on such information. Colours ofproducts illustrated are as close as printing limitations allow. Electrolux will at all times comply with its obligations pursuant to law including Trade Practices (Australian Consumer Law) Act and Regulations.

WARRANTY

This warranty only applies to Appliances purchased and used in Australia or New Zealand and used in normal domestic applications and is in addition to (and does not exclude, restrict, or modify in any way) any non-excludable statutory warranties in Australia or New Zealand. All warranties are subject to the conditions set out in the warranty card accompanying the product when purchased.

ELECTROLUX HOME PRODUCTS AUSTRALIA

telephone: 1300 363 640 fax: 1800 350 067 email: customercare@electrolux.com.au web: www.electrolux.com.au

ELECTROLUX HOME PRODUCTS NEW ZEALAND telephone: 09 573 2230 fax: 09 573 2221 email: customercare@electrolux.co.nz web: www.electrolux.co.nz