

25L built-in stainless steel microwave oven. 900w, 10 auto cook programs, 5 power levels, defrost option, programmable timer and child lock.





## **Product Details**

#### **FEATURES**

Fully built in design	Auto Cook Options	Auto Defrost	Quick start
Touch & dial controls	8 programmed functions		

#### **BENEFITS**

Designed to fit in

You'll be right at home with the clean and simple good looks of our microwaves. The range is designed to integrate seamlessly with the entire Westinghouse kitchen collection. Versatile options put you in control

All our microwaves give you a range of great options to help you cook with convenience and control. Choose MultiStage cooking to cook straight from the freezer. Defrost without fuss with time and weight options based on your food selection. Or when you just want to be fed fast, the Quick Start option will get you going.

Hard wearing, stylish and easy to clean Full fingerprint stainless steel metal fascia on the trim panel and microwave provides a hard wearing and practical look to your kitchen



# **Specifications**

### PRODUCT PROFILE

Domestic warranty details (yrs)	1
Type of Microwave	solo
Under-counter installation	Yes

### **PROGRAMS**

PROGRAM OPTIONS	
Number of Programmed functions	10
Auto cook programs	Yes
Auto cook from frozen programs	Yes

### **DIMENSIONS**

PRODUCT	
Total height (mm)	460
Total width (mm)	596
Total depth (mm)	400

### **INTERNAL**

Internal height (mm)	206
Internal width (mm)	328
Internal depth (mm)	368
Turntable diameter (mm)	315

### **CONTROLS**

Controls	electronic push button & rotary dial
Display	LED

#### **TIMER**

Type of timer	programmable timer
Signals	end



### **CONTROLS**

Knob finish	black
Number of power levels	5

### **TIMER**

Timer functions	acoustic signal,duration,time of day

### **EXTERIOR**

Туре	built in
Fascia material/Colour	glass
Trim	Yes
Trim material	mark resistant stainless steel

### **INTERIOR**

Interior finish	stainless steel
Grill	no grill
Capacity (litres)	25

### DOOR

Door material (exterior)	full glass
Door opening mechanism	push button
Door opening	side opening

### **POWER**

Power Connection	10 amp plug and cord
Microwave power watts	900

### **SHIPPING**

Shipping Volume (m3)	0.19
Chipping Volume (me)	0.10

### STUFFING QUANTITIES

20ft	140





### **SHIPPING**

Shipping Weight (Kg)	22.48
Pack Dimensions Height (mm)	533
Pack Dimension Width (mm)	670
Pack Dimension Depth (mm)	550

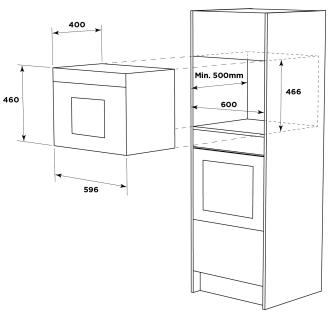
## STUFFING QUANTITIES

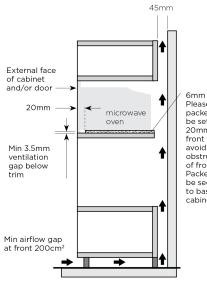
40ft	296
40ft HC	368



## **Dimensions**

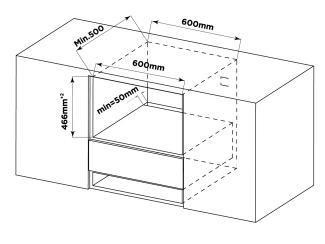
## Wall Cabinet Installation

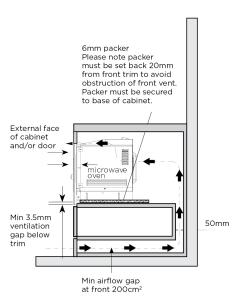




6mm packer Please note packer must be set back 20mm from front trim to avoid obstruction of front vent. Packer must be secured to base of cabinet.

#### **Under-bench Installation**





#### IMPORTANT

These dimensions are a guide only. All measurements are in millimetres (mm). For complete installation instructions, refer to the manual provided with product.



## **Terms and Conditions**

#### **IMPORTANT**

This is a guide of product dimensions only. For complete installation instructions, refer to the manual provided with product.

#### PRODUCT INFORMATION

The descriptors and illustrations in this publication apply to the specific products and models described as at the date of issue. Under our policy of continuous productdevelopment, product specifications may change without notice. Prospective purchasers should therefore check with their retailer to ensure this publication correctly describes the products that are being offered for sale. All information supplied is to be used for general reference purposes only and is on the understanding that Electrolux Home Products PtyLtd (Australia) and Electrolux (NZ) Ltd (New Zealand) will not be liable for any loss, liability or damage of whatever kind arising as a result of reliance on such information. Colours of products illustrated are as close as printing limitations allow. Electrolux will at all times comply with its obligations pursuant to law including Trade Practices (Australian Consumer Law) Act and Regulations.

#### WARRANTY

This warranty only applies to Appliances purchased and used in Australia or New Zealand and used in normal domestic applications and is in addition to (and does not exclude, restrict, or modify in any way) any non-excludable statutory warranties in Australia or New Zealand. All warranties are subject to the conditions set out in the warranty card accompanying the product when purchased.

#### **ELECTROLUX HOME PRODUCTS AUSTRALIA**

telephone: 1300 363 640 fax: 1800 350 067

email: customercare@electrolux.com.au

web: www.electrolux.com.au

**ELECTROLUX HOME PRODUCTS NEW ZEALAND** 

telephone: 09 573 2230 fax: 09 573 2221

email: customercare@electrolux.co.nz

web: www.electrolux.co.nz