# Limni 101

Smartfill available

Collection: Elevate Former name: Paxi 101





### Freestanding bath - 2 sizes

#### **Features**

- Fine rim, elegant super-ellipse design
- Seamless design
- White sanitary grade acrylic, excellent heat retention properties
- Available in White Gloss finish
- Suits 40 mm waste
- Adjustable support feet

#### Available in 2 sizes

- 1500 mm long
- 1700 mm long

#### Available in 3 configuration options

- OPTION 1 Bath with No Overflow
- OPTION 2 Bath with Overflow
- **OPTION 3** Bath with Smartfill System (bath filler and overflow)

#### Installation

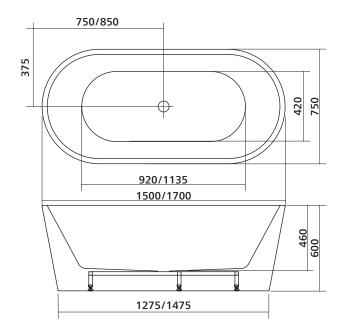
Refer to installation instructions.

The bath is supplied with four adjustable support feet on the base frame of the bath. Position the bath and use the adjustable feet to level the bath. Leave a 3mm void between the base of the bath and the floor. Use silicone around the base to seal the bath to the floor. Allow a 20mm gap in the silicone seal as a weephole (gap is designed to reveal any plumbing leakage).

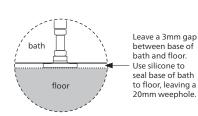
Use acetic cured silicone sealant. Do not use epoxy type adhesives.

#### Order codes

See next page for order codes.







SEIMA

kitchen + laundry + bathroom ware

#### Please note

- All measurements are in millimetres.
- Dimensions are nominal and subject to normal manufacturing variations.
- Fixing: Use silicone sealant. Do not use epoxy type adhesives.
- Specifications may vary without notice as part of our continuous improvement practices.
- Clean with a damp cloth. Do not use abrasive cleaners, liquids or pastes.



Scan to view bath on our website

# Limni 101 – Order Codes

#### Order codes

#### OPTION 1 Limni 101 bath with No Overflow

#### Bath only - Non-Overflow

192118 Limni 101, 1500, No Overflow (waste/kit not included) 192119 Limni 101, 1700, No Overflow (waste/kit not included)

OPTIONAL EXTRA — ORDER SEPARATELY

#### Bath Installation Kit + Pop-out Waste to suit Non-Overflow bath

FlexiWaste Installation Kit with premium Pop-out Bath Waste, with colour options, is available as an optional extra.

192179	FlexiWaste Bath Installn Kit w Pop-out Waste, no OF, Chrome
192329	FlexiWaste Bath Installn Kit w Pop-out Waste, no OF, Brushed Nickel
192332	FlexiWaste Bath Installn Kit w Pop-out Waste, no OF, Gunmetal
192333	FlexiWaste Bath Installn Kit w Pop-out Waste, no OF, Brushed Gold
192331	FlexiWaste Bath Installn Kit w Pop-out Waste, no OF, White Gloss
192458	FlexiWaste Bath Installn Kit w Pop-out Waste, no OF, White Matte
192330	FlexiWaste Bath Installn Kit w Pop-out Waste, no OF, Black Matte

#### Option 1 - Order Bath and Installation Kit separately.

#### Installation Kit - Non-overflow:

FlexiWaste Installation Kit with premium Pop-out Bath Waste. Colour options:

- Chrome
- Brushed Nickel Gunmetal
- Brushed GoldWhite Gloss
- White Matte
- Black Matte



#### **OPTION 2 Limni 101 bath with Overflow**

Bath with Overflow includes FlexiWaste Installation Kit with premium Pop-out Bath Waste and Overflow Dome with colour options.

192800 Limni 101, 1500 + FlexiWaste Bath Installn Kit w OF + Pop-out Waste, Chrome 192801 Limni 101, 1500 + FlexiWaste Bath Installn Kit w OF + Pop-out Waste, Brushed Nickel 192802 Limni 101, 1500 + FlexiWaste Bath Installn Kit w OF + Pop-out Waste, Gunmetal 192803 Limni 101, 1500 + FlexiWaste Bath Installn Kit w OF + Pop-out Waste, Brushed Gold 192804 Limni 101, 1500 + FlexiWaste Bath Installn Kit w OF + Pop-out Waste, White Gloss 192805 Limni 101, 1500 + FlexiWaste Bath Installn Kit w OF + Pop-out Waste, White Matte 192806 Limni 101, 1500 + FlexiWaste Bath Installn Kit w OF + Pop-out Waste, Black Matte 192807 Limni 101, 1700 + FlexiWaste Bath Installn Kit w OF + Pop-out Waste, Chrome 192808 Limni 101, 1700 + FlexiWaste Bath Installn Kit w OF + Pop-out Waste, Brushed Nickel 192809 Limni 101, 1700 + FlexiWaste Bath Installn Kit w OF + Pop-out Waste, Gunmetal 192810 Limni 101, 1700 + FlexiWaste Bath Installn Kit w OF + Pop-out Waste, Brushed Gold 192811 Limni 101, 1700 + FlexiWaste Bath Installn Kit w OF + Pop-out Waste, White Gloss 192812 Limni 101, 1700 + FlexiWaste Bath Installn Kit w OF + Pop-out Waste, White Matte 192813 Limni 101, 1700 + FlexiWaste Bath Installn Kit w OF + Pop-out Waste, Black Matte

Option 2 - Includes Bath and FlexiWaste Installation Kit with Overflow and Pop-out Waste

#### Installation Kit with Overflow:

Includes premium Pop-out Bath Waste and Overflow Dome. Colour options:



#### OPTION 3 Limni 101 bath with Smartfill System (bath filler + overflow)

Option 3, Smartfill: A revolutionary new bath filler and overflow system by Seima. The Smartfill system includes filler, overflow and premium Pop-out Bath Waste.

Your Smartfill bath will be supplied with the Smartfill head and connecting hoses pre-installed, ready for on-site installation.

The Smartfill bezel and bath waste are available in a range of colours.

192560	Limni 101, 1500, Smartfill, Brushed Nickel
192561	Limni 101, 1500, Smartfill, Gunmetal
192562	Limni 101, 1500, Smartfill, Brushed Gold
192563	Limni 101, 1500, Smartfill, Black Matte
192564	Limni 101, 1700, Smartfill, Brushed Nickel
192565	Limni 101, 1700, Smartfill, Gunmetal
192566	Limni 101, 1700, Smartfill, Brushed Gold
192567	Limni 101 1700 Smartfill Black Matte

#### IMPORTANT

Please refer to the following page, Planning Guide for baths installed with Smartfill, for essential information about Smartfill planning and pre-lay requirements.

#### Option 3 – Smartfill System

#### Smartfill System includes Filler, Overflow and Installation Kit:

Includes Bath, stainless steel Smartfill Bezel (filler at top, overflow at bottom), and premium Pop-out Bath Waste and installation kit. Colour options:

- Brushed Nickel
- Gunmetal Brushed Gold
- Black Matte







- All measurements are in millimetres.
- Dimensions are nominal and subject to normal manufacturing variations
- Fixing: Use silicone sealant. Do not use epoxy type adhesives.
- Specifications may vary without notice as part of our continuous improvement practices.
- Clean with a damp cloth. Do not use abrasive cleaners, liquids or pastes.

# Flexiwaste Bath Installation Kit with Overflow and Pop-out Bath Waste



Note: The above bath design is for illustration purposes only.

Location of overflow will depend on bath design.



# Planning Guide for baths to be installed with

# **Smartfill**®

# Bath filler + overflow by Seima

## Important!

Must be installed by a licensed plumber in accordance with Australian Standard AS3500 and meet all requirements of local licensing authorities.

Smartfill system includes FlexiWaste overflow kit with Pop-out bath waste

# Smartfill Planning + Pre-lay Guide

The plumbing set-up for Smartfill normally requires advance planning, to place the plumbing inlet and outlet in the best positions for your bath location.

The Smartfill system simply requires the plumbing to be placed under the bath within the bath footprint:

#### • Water Inlet Point

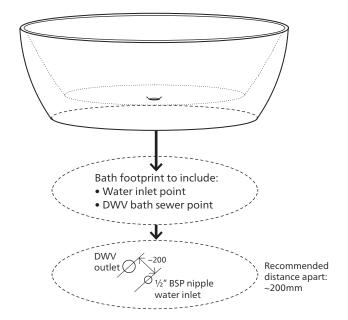
½" BSP nipple — to protrude a minimum of 30mm above FFL (finished floor level).

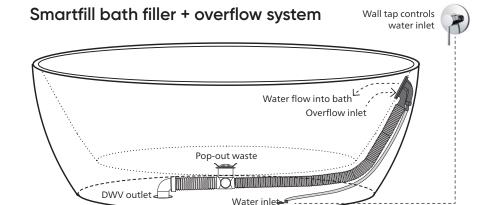
(This water point will be controlled via a wall mixer or other tapware, to fill the bath.)

# DWV Bath Sewer Point

Water outlet

The water inlet nipple and waste outlet pipe can be placed anywhere within the footprint of the bath and there must be sufficient clearance for connection pipes. The recommended distance between the Water Inlet Point and DWV Point is around 200mm but this is not essential.





Smartfill has two elements of backflow prevention built in to the device. Smartfill passes AS2845:2:1996 for backflow prevention with included air gap and also has a dual check valve (DualCV). WM Cert 23422.



kitchen + laundry + bathroom ware

seima.com.au



WMTS 040 LN 23422 ID: 192130, 191992, 191993



Designed and made in Australia by Seima. This Seima innovation is a patented, registered design.