## **Brodware**

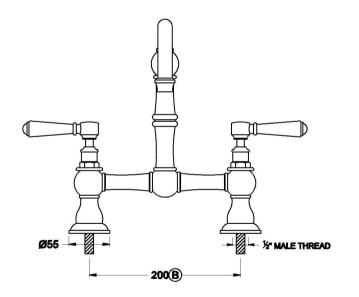
## WINSLOW KITCHEN SET WITH METAL LEVERS

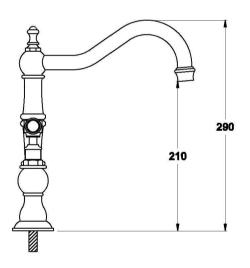
1.8131.02.3.XX

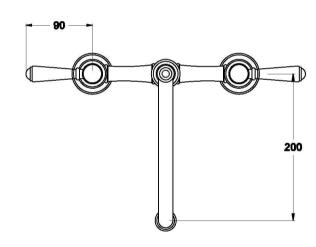


## PRODUCT DIMENSIONS:

Front view Side view: Top view:







(B)Fixed 200mm centres