
## **FITTING GUIDE - D-RACK** DOES MY BIKE FIT ON THE D-RACK?

With our Fitting Guide you can easily find out if your bike fits on our D-Rack.

The best bikes are those with a diamond frame. The top tube can be horizontal or slightly inclined. A square of 10x10cm (3.92") should fit into the triangle of top tube, bottom tube and saddle tube.

Max. handlebar width size M: 52cm Max. handlebar width size L: 66cm

Our D-Rack is very stable. However, the maximum weight of your bike should not exceed 20kg. Of course your wall should be load bearing.

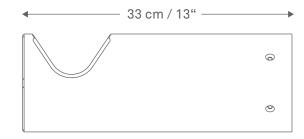





## SIDE VIEW

## **FRONT VIEW**

D-Rack / Size M - Handlebar up to 52 cm (20.5")





D-Rack / Size L - Handlebar up to 66 cm (26")

