

## PURACELL II P-S & PH-S

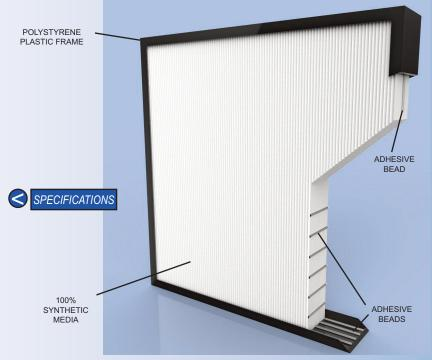
Mini-Pleat Synthetic Media Series

- 100% Synthetic Media
- Compact Design for Maximum Air Flow
- Lightweight High-Impact Polystyrene Plastic Frame Construction
- Box and Header Style Frames
- MERV 11, 13 and 15
- Media Will Not Support Microbial Growth

**FEATURES** 

The Glasfloss Puracell II P-S & PH-S 4" Plastic Frame Synthetic Mini-Pleat Series filters are designed for use in applications where a high degree of efficiency is required in a 4" deep filter. The Puracell II P-S & PH-S Synthetic Series combines state-of-the-art mini-pleat construction techniques with superior reliability to offer maximum value for commercial and industrial applications. Additionally, the Puracell II S P-S & PH-S Series offers unique advantages over the traditional 12" rigid box filter including lower freight costs, reduced storage area requirements and less impact on landfills. The Glasfloss Puracell II P-S & PH-S filters come in a variety of standard sizes and performances.

The Glasfloss Puracell II P-S & PH-S synthetic filter is a mini-pleat cartridge encapsulated with a high impact polystyrene plastic frame. An optional gasket can be applied to the filter frame. The Puracell II P-S & PH-S pack is a pleated 100% synthetic fiber media. The pleats are separated and supported by a uniform glue bead that produces a low initial pressure drop while maximizing the filtration area. The media pack is resistant to moisture and does not support the SPECIFICATIONS growth of bacteria and mold. The media pack is thoroughly sealed to the inside of the plastic frame to prevent air bypass. The filter shall be rated to withstand temperatures up to 180 degrees Fahrenheit. The recommended final resistance for Puracell II P-S & PH-S synthetic filters is 1.5" w.g.





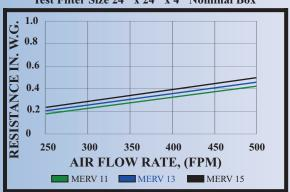
## **PURACELL II P-S & PH-S SYNTHETIC MEDIA SERIES**

BASE MODEL NUMBER	SIZE W x H x D NOMI- NAL	SIZE W x H x D EXACT	RATED VELOCITY FPM	INITIAL RESIST. IN. W.G. P-S PH-S		FINAL RESIST. IN. W.G.	MEDIA SQUARE FEET P-S PH-S		SIZE W x H x D NOMINAL MM
MERV 15									
242449 202549 202449 202049 182449 162549 162049 122449	24 x 24 x 4 20 x 25 x 4 20 x 24 x 4 20 x 20 x 4 18 x 24 x 4 16 x 25 x 4 16 x 20 x 4	23-3/8" x 23-3/8" x 3-3/4" 19-3/8" x 24-3/8" x 3-3/4" 19-3/8" x 23-3/8" x 3-3/4" 19-3/8" x 19-3/8" x 3-3/4" 17-3/8" x 23-3/8" x 3-3/4" 15-3/8" x 24-3/8" x 3-3/4" 11-3/8" x 23-3/8" x 3-3/4"	500 500 500 500 500 500 500 500	.46 .46 .46 .46 .46 .46 .46	.54 .54 .54 .54 .54 .54 .54	1.50 1.50 1.50 1.50 1.50 1.50 1.50 1.50	75.56 65.17 62.97 52.14 55.62 51.63 41.30 36.73	64.05 54.51 52.41 42.66 46.58 42.05 32.91 28.14	610 x 610 x 102 508 x 635 x 102 508 x 610 x 102 508 x 508 x 102 457 x 610 x 102 406 x 635 x 102 406 x 508 x 102 305 x 610 x 102
MERV 13									
242442 202542 202442 202042 182442 162542 162042 122442	24 x 24 x 4 20 x 25 x 4 20 x 24 x 4 20 x 20 x 4 18 x 24 x 4 16 x 25 x 4 16 x 20 x 4 12 x 24 x 4	23-3/8" x 23-3/8" x 3-3/4" 19-3/8" x 24-3/8" x 3-3/4" 19-3/8" x 23-3/8" x 3-3/4" 19-3/8" x 19-3/8" x 3-3/4" 17-3/8" x 23-3/8" x 3-3/4" 15-3/8" x 24-3/8" x 3-3/4" 15-3/8" x 19-3/8" x 3-3/4" 11-3/8" x 23-3/8" x 3-3/4"	500 500 500 500 500 500 500 500	44 .44 .44 .44 .44 .44 .44	.52 .52 .52 .52 .52 .52 .52 .52	1.50 1.50 1.50 1.50 1.50 1.50 1.50 1.50	75.56 65.17 62.97 52.14 55.62 51.63 41.30 36.73	64.05 54.51 52.41 42.66 46.58 42.05 32.91 28.14	610 x 610 x 102 508 x 635 x 102 508 x 610 x 102 508 x 508 x 102 457 x 610 x 102 406 x 635 x 102 406 x 508 x 102 305 x 610 x 102
MERV 11									
242441 202541 202441 202041 182441 162541 162041 122441	24 x 24 x 4 20 x 25 x 4 20 x 24 x 4 20 x 20 x 4 18 x 24 x 4 16 x 25 x 4 16 x 20 x 4 12 x 24 x 4	23-3/8" x 23-3/8" x 3-3/4" 19-3/8" x 24-3/8" x 3-3/4" 19-3/8" x 23-3/8" x 3-3/4" 19-3/8" x 19-3/8" x 3-3/4" 17-3/8" x 23-3/8" x 3-3/4" 15-3/8" x 24-3/8" x 3-3/4" 15-3/8" x 19-3/8" x 3-3/4" 11-3/8" x 23-3/8" x 3-3/4"	500 500 500 500 500 500 500 500	.42 .42 .42 .42 .42 .42 .42 .42	.50 .50 .50 .50 .50 .50 .50	1.50 1.50 1.50 1.50 1.50 1.50 1.50 1.50	75.56 65.17 62.97 52.14 55.62 51.63 41.30 36.73	64.05 54.51 52.41 42.66 46.58 42.05 32.91 28.14	610 x 610 x 102 508 x 635 x 102 508 x 610 x 102 508 x 508 x 102 457 x 610 x 102 406 x 635 x 102 406 x 508 x 102 305 x 610 x 102

Tolerances shall be +/- 1/16" for width and height. Performance values based on ASHRAE and in-house testing methods.

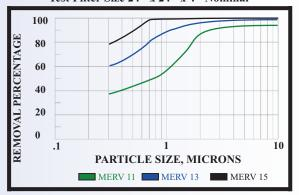
## STANDARD PRESSURE DROP

Test Filter Size 24" x 24" x 4" Nominal Box



## MINIMUM PARTICLE SIZE EFFICIENCY

Test Filter Size 24" x 24" x 4" Nominal







Distributed by:

