LeonLite®

LeonLite® Spot&Washer Lighting XGEN™ Acuto Ordinario Spot Light

SX4LSLLO-SCDL5N3CCTH-BLK







WARRANTY & RATING





SPECIFICATIONS

· Wattage: 5 watts

Voltage: 12-24 Volts AC/DC

• Luminous Flux: 350 Lumen

• Beam Angle: 15° ± 3°

• Color Rendering Index (CRI): 90.00

• Lifespan: 30,000 Hours

• Light Source: LED

 Color Temperature (CCT): 2700K/3000K/4000K Adjustable

• Waterproof Rating: IP65

• Operating Temperature: -4°F to 122°F

• Material: Die-Cast Aluminum

PRODUCT DESCRIPTION

LEONLITE's 5W Spotlight offers a 15° narrow beam for precise lighting of architectural details or garden elements, featuring a 180° adjustable head, selectable CCT, and stake-free installation option for versatile outdoor use.

FEATURES & BENEFITS

- Precision Lighting: 15° narrow beam for highlighting specific features.
- Flexible Positioning: 180° adjustable head for targeted illumination.
- Customizable Ambiance: 3CCT color selection for varied lighting needs.
- Versatile Installation: Stake-free option for easy outdoor spotlight use.
- Durable and Safe: ETL listed, IP65 waterproof, and high CRI90 for true color rendering.

LeonLite®

LeonLite® Spot&Washer Lighting XGEN™ Acuto Ordinario Spot Light

SX4LSLLO-SCDL5N3CCTH-BLK

POWER AND ELECTRICAL FEATURES

- The product is ETL certified, suitable for North American safety standards, and operates on a 12V to 24V AC/DC range with a 5-watt power consumption.
- It features UL certified wires and plug, made from brass. Connections are made using waterproof wire caps for secure and safe outdoor use. The electrical cord is a 20 AWG outdoor wire, roughly 4.9 feet long, provided for easy installation.

DESIGN AND STRUCTURE

- The spotlight's 15° narrow beam is ideal for illuminating distinct features like a building's cross or a garden flower from afar, similar to narrow-angle spotlights.
- It has a 180° adjustable head for flexible lighting direction, reaching up to a horizontal level but not downwards, enhancing its targeting capability.
- Designed for versatile installation, it can be used without a ground stake, making it suitable as a standalone outdoor spotlight, offering flexibility in placement.

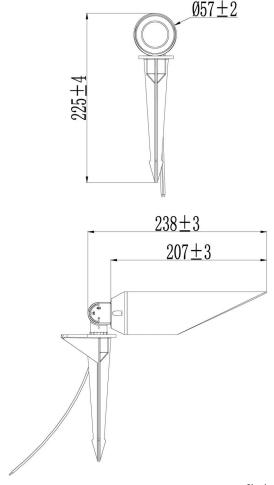
ADDITIONAL COMPONENTS

 The package includes two waterproof caps for the wire connections, enhancing the product's durability and safety in outdoor environments.

LED AND OPTICAL PERFORMANCE

- The spotlight offers three selectable color temperatures: 2700K, 3000K, and 4000K, adjustable via a silicone button.
- The spotlight contains 6 SMD LED beads, size 3030, with a high color rendering index (CRI) of ≥90+, ensuring vibrant and accurate color representation in outdoor settings.
- An optical lens is used in conjunction with an external glass cover for optimal light distribution. The luminaire provides a luminous flux of 350lm±5% as a complete unit and 450lm±5% for the LED module alone.

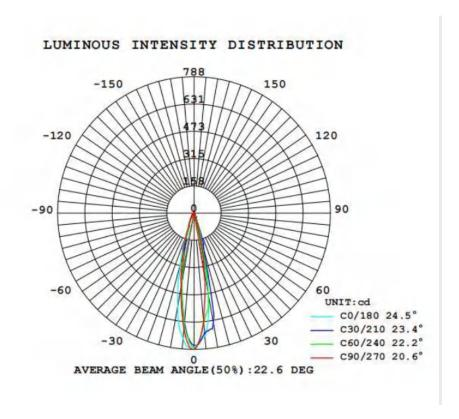
PRODUCT DIAGRAM



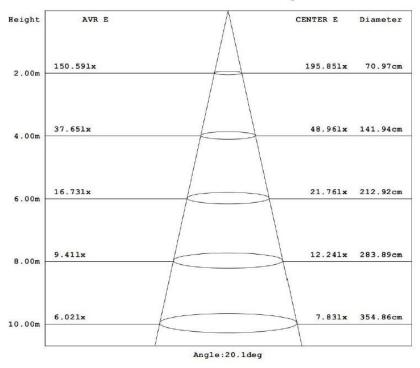
Size in mm 1" = 25.4mm.

XGEN™ Acuto Ordinario Spot Light SX4LSLLO-SCDL5N3CCTH-BLK

PHOTOMETRICS



AVERAGE AND CENTER E Figure



LeonLite® Spot&Washer Lighting

*Current offerings as of January 2024; visit leonlite.com for additional choices

Commercial-Style Wide-Angle Flood Lights

Designed to illuminate extensive outdoor spaces with a clear, widespread glow.







Beam angle: 65°

Beam angle: 75°

Beam angle: 65°

Versatile Mid-Angle Outdoor Flood Lights

wall washing, highlighting, texture grazing, shadow casting, and silhouette lighting.





Beam angle: 48°

Beam angle: 48°

Narrow-Beam Focus Spot Lights

Perfect for accentuating specific features, whether it's building decor or garden highlights.





Beam angle: 15°

Beam angle: 15°

277V High-Luminosity Commercial Lights

Engineered for extraordinary brightness in commercial applications.





Beam angle: 35°

Beam angle: 120°

Fountain & Pond Underwater Lights

Designed to accentuate water flows and illuminate fish, without harming the ecosystem.



Beam angle: 15°

All Color Options

some models may have limited choices.







Stainless Steel

Matte Black

Oiled Rubbed Bronze

Compatible Accessories













Note: Also available in 10/2, 12/2, 14/2 sizes.



