

LeonLite® Deck & Steps Lighting ZincTech Commercial Louvered Step & Deck Light

ST1SLLO-HDW4D3CCTH







WARRANTY & RATING





SPECIFICATIONS

• Wattage: 4.5W

Voltage: AC 120-277VLuminous Flux: 300lm

• Beam Angle: 30°

• Color Rendering Index (CRI): >90

Lifespan: 30,000hrsLight Source: LED

 Color Temperature (CCT): 2700K / 3000K / 4000K selectable

• Waterproof Rating: IP65

• Operating Temperature: -4°F-104°F

• Material: Zinc Alloy

PRODUCT DESCRIPTION

LEONLITE's 120V-277V LED Step Lights are ideal for professional environments, with durable, corrosion-resistant zinc alloy and glare-free louvers. Offering high CRI of 90 and three selectable temperatures, these dimmable lights suit various indoor and outdoor spaces.

FEATURES & BENEFITS

- Professional-Grade High Voltage: 120V-277V adaptability for diverse commercial settings.
- Durable Zinc Alloy Construction: Ideal for corrosive coastal environments, wear-resistant.
- Dimmable with Anti-Glare Design: Customizable brightness, comfortable downward lighting for steps and walls.
- Three Selectable Color Temperatures: 2700K/3000K/4000K options for varied ambiance settings.
- High CRI for True Color: CRI90 for vivid, natural color rendering in both residential and commercial use.

ST1SLLO-HDW4D3CCTH

POWER AND ELECTRICAL FEATURES

- ETL certified for safety and efficiency, this lighting product operates at 4.5W power, replacing 30W incandescent bulbs, with a voltage range of AC 120V-277V and a current of 0.035A at AC120V.
- Wiring and Plug: Features UL certified 18AWG UL1015 tinned copper wire and P3 spiral wire caps for secure connections.

DESIGN AND STRUCTURE

- Material and Finish: Constructed from zinc alloy, suitable for corrosive coastal environments.
 Offers a robust, smooth, wear-resistant finish in Oil Rubbed Bronze and Satin Nickel options.
- Voltage Compatibility: Designed to seamlessly integrate with 277V commercial voltages, making it suitable for indoor and outdoor commercial spaces, especially for low steps and walls.
- Blind Design: Features a louvered design to prevent glare. The embedded louvers add an extra layer of safety by preventing accidental scrapes to passersby.

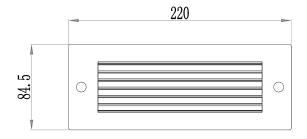
ADDITIONAL COMPONENTS

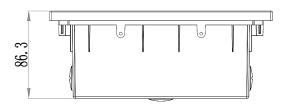
- Screws: Includes 4 stainless steel KA430 selftapping screws and 2 stainless steel PA416 selftapping screws.
- Wire Caps and Fixings: Comes with 3 wire caps, 4 expansion screws, and 2 plastic plugs for a complete installation kit.

LED AND OPTICAL PERFORMANCE

- Dimming Capability: Supports triac dimming at 120V with a range of 10-100%. Compatible with a wide array of dimmer models including LEVITON (6161-A, IPL06-10Z, IPIO-1LZ, IPI06-1LZ, 6674, 6633-POG, 6681, 6151, 6633-I) and LUTRON (MACL-153MR-WH, MACL-153P, TGCL-153P, SCL-153PR-WH, SCL-153-LA, DVCL-153P, CTCL-153P, LGCL-153P, N-600, S-603PG-WH, CTELV-303P-WH).
- LED Specs: Equipped with 48 (24*2pcs) SMD 2835 LEDs. Each LED has a power rating of 0.2W, a working current of 0.035A, and an efficiency of 66LM/W, with a CRI of ≥90 for high-quality light output.

PRODUCT DIAGRAM





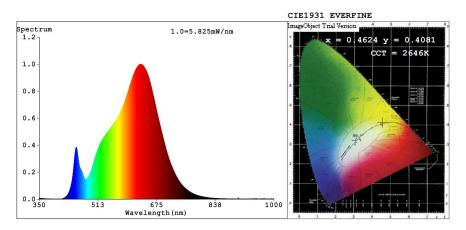
Size in mm 1" = 25.4mm.

Size in mm 1" = 25.4mm.

ST1SLLO-HDW4D3CCTH

ZincTech Commercial Louvered Step & Deck Light

PHOTOMETRICS (2700K)



Color Parameters:

Chromaticity Coordinate:x=0.4624 y=0.4081/u'=0.2652 v'=0.5268

CCT=2646K(Duv=-0.0011) Dominant WL:Ld =584.8nm Purity=61.3%

Ratio:R=27.3% G=70.5% B=2.2% Peak WL:Lp=630.2nm FWHM=149.2nm

Render Index:Ra=95.5 CRI=93.4 AvgR=93.4

R1 =97 R2 =98 R3 =97 R4 =96 R5 =96 R6 =97 R7 =95

R8 =89 R9 =75 R10=93 R11=97 R12=85 R13=97 R14=97 R15=94

Photo Parameters:

Flux = 253.9 lm Eff. : 57.57 lm/W Fe = 952.8 mW

Electrical parameters:

V = 120.64 V I = 0.03784 A P = 4.410 W PF = 0.9661

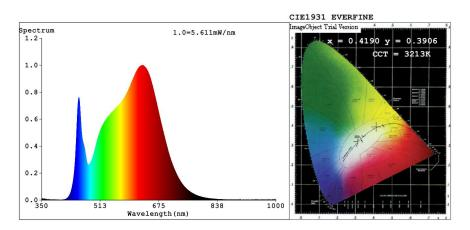
LEVEL:OUT WHITE:ANSI_2700K

Status: Integral T = 73 ms Ip = 44626 (68%)

ST1SLLO-HDW4D3CCTH

ZincTech Commercial Louvered Step & Deck Light

PHOTOMETRICS (3000K)



Color Parameters:

Chromaticity Coordinate:x=0.4190 y=0.3906/u'=0.2447 v'=0.5133 CCT=3213K(Duv=-0.0028) Dominant WL:Ld =583.1nm Purity=43.0% Ratio:R=23.8% G=72.9% B=3.3% Peak WL:Lp=630.2nm FWHM=177.3nm Render Index:Ra=97.0 CRI=95.1 AvgR=95.3 R1 =99 R2 =99 R3 =97 R4 =98 R5 =98 R6 =96 R7 =96

R8 = 94 R9 = 86 R10 = 96 R11 = 97 R12 = 80 R13 = 99 R14 = 97 R15 = 98

Photo Parameters:

Flux = 284.7 lm Eff. : 66.48 lm/W Fe = 1.042 W

Electrical parameters:

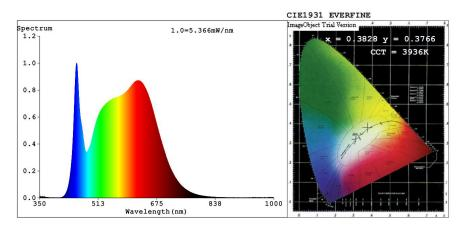
V = 120.61 V I = 0.03685 A P = 4.282 W PF = 0.9636

LEVEL:OUT WHITE:ANSI_3000K

Status: Integral T = 73 ms Ip = 43412 (66%)

ZincTech Commercial Louvered Step & Deck Light ST1SLLO-HDW4D3CCTH

PHOTOMETRICS (4000K)



Color Parameters:

Chromaticity Coordinate:x=0.3828 y=0.3766/u'=0.2267 v'=0.5019 CCT=3936K(Duv=-0.0007) Dominant WL:Ld =579.7nm Purity=27.9% Ratio:R=20.4% G=75.5% B=4.1% Peak WL:Lp=452.7nm FWHM=25.1nm Render Index:Ra=95.8 CRI=93.2 AvgR=93.3

R1 =97 R2 =97 R3 =96 R4 =96 R5 =95 R6 =94 R7 =97 R8 =93 R9 =83 R10=92 R11=96 R12=73 R13=97 R14=97 R15=96

Photo Parameters:

Flux = 281.7 lm Eff. : 64.07 lm/W Fe = 1.001 W

Electrical parameters:

V = 120.67 V I = 0.03771 A P = 4.397 W PF = 0.9663

LEVEL:OUT WHITE:ANSI_4000K

Status: Integral T = 73 ms Ip = 37236 (57%)

LeonLite®

LeonLite® Deck & Steps Lighting

*Current offerings as of January 2024; visit leonlite.com for additional choices

Dual-Purpose Step and Deck Lights

Slim and safe, dual-purpose low-voltage lighting for steps and decks.



Tende Orizzontali Step & Deck Light



Retro Baffle Step & Deck Light

All Color Options

some models may have limited choices.

Satin Nickel



Matte Black



Oiled Rubbed Bronze

277V Compatible Commercial Step Lighting

Seamlessly integrates with commercial voltages.



ZincTech Commercial Upright Gradience Step & Deck Light



ZincTech Commercial Parallel Gradience Step & Deck Light



ZincTech Commercial Louvered Step & Deck Light

Compatible Accessories



Outdoor Transformer, AC to DC, 12V 60W, Timer & Photocell



Outdoor Transformer, AC to DC, 12V 100W, Timer & Photocell



Outdoor Transformer, AC to DC, 12V 120W, Timer & Photocell

Classic Glow Series

Retro design meets modern lighting.



Semisfera Deck & Rail Light



Quadrifoglio Deck & Rail Light



Pro Parallel Retro Louvered Step & Deck Light

Waterproof Wire Nuts -Large(For terminals/ multiple connections, fits 12AWG - 22AWG, up to 8 wires of 16/2)



Waterproof Wire Nuts -Medium(Fits 14AWG -22AWG, up to 3 wires of 16/2)

Modern Elegance Series

Blending utility with modern aesthetics.



Affusolato Deck & Rail Light



Nova Deck & Rail Light



Vertebre Deck & Rail Light



Low Voltage Landscape Lighting Cable, 16/2

Note: Also available in 10/2, 12/2, 14/2 sizes.



Landscape Light Wire Connector(14-16 AWG Compatible)



EasyConnect Wire Connector(14-16 AWG Compatible)