### **LeonLite**®

### LeonLite® Patio & Hardscape Lighting Pivot Hardscape & Step Light - 7" Tall 5CCT

SJ1HSLLO-7SDL4N5CCTH-BRNW







### **WARRANTY & RATING**







#### **SPECIFICATIONS**

· Wattage: 4.5W

Voltage: 12V-24V AC/DC

• Luminous Flux: 2200K-100lm、2700K-105lm、 3000K-110lm、4000K-120lm、5000K-126lm

• Beam Angle: 100°

• Color Rendering Index (CRI): 90

• Lifespan: 40,000hrs

• Light Source: LED

 Color Temperature (CCT): 2200K/2700K/3000K/4000K/5000K adjustable

Waterproof Rating: IP65

• Operating Temperature: -4°F to 104°F

Material: Die-casted aluminum

#### PRODUCT DESCRIPTION

This hardscape light, with a rotatable head and a durable die-cast aluminum body, outlasts softer pressed aluminum options and provides enduring landscape lighting. It features 5 color temperatures adjustable, perfect for accenting retaining walls or serving as versatile paver lights, ensuring consistent, low-glare illumination and superior color accuracy.

#### **FEATURES & BENEFITS**

- Robust die-cast aluminum body; superior to standard pressed aluminum; ideal for heavy-duty outdoor use.
- Customizable cut-to-size stainless steel plate; detachable light bar for effortless installation.
- 180° Rotatable Light Head: Enables fine-tuning of wall texture highlights and precise light direction towards steps and pathways.
- 5CCT and High CRI 90: Seamlessly blends with existing lights, ensuring vibrant colors and consistent illumination.
- IP65 waterproof rating; assured reliability in wet conditions; perfect for a variety of outdoor settings.

SJ1HSLLO-7SDL4N5CCTH-BRNW

### **POWER AND ELECTRICAL FEATURES**

- Product: ETL and FCC certified, with a total power consumption of 4.5 Watts and operating on 12V-24V AC/DC. It is designed to replace 18W incandescent bulbs.
- Wiring and Plug: UL certified, with brass wiring.
   The connection method uses waterproof connector caps. The length of the power cord is 4.9 feet (1500mm).

#### **DESIGN AND STRUCTURE**

- Material Durability: Our fixtures feature thick, diecast aluminum, more robust than commonly used stamped aluminum, ensuring less deformation.
- 180° Rotatable Head: Adjustable lamp head for targeted lighting, ideal for illuminating pathways and enhancing wall textures.
- Versatile Use: Designed for both standard and ground-insertion installation, providing even lighting similar to paver lights.
- Consistent Sizing: Available in various lengths, with a recommendation for uniform size selection for design consistency.

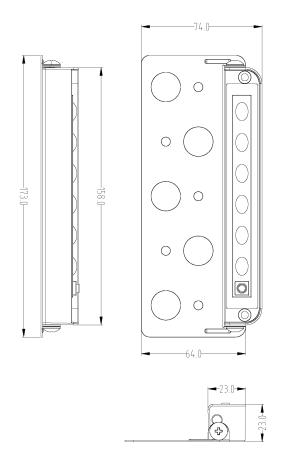
### **ADDITIONAL COMPONENTS**

- Waterproof Connector Caps: 2 included.
- Screws and Expansion Bolts: 4 of each.
- Long Screws: 2 included.

### LED AND OPTICAL PERFORMANCE

- The LED light features 12 efficient and bright SMD 2835 chips, with a high CRI of 90 for accurate color rendering. Its luminous efficacy of 170 lumens per watt signifies excellent light output efficiency.
- The light includes a reliable button for easy switching among five color temperatures (2200K/2700K/3000K/4000K/5000K), bypassing the use of inconsistent remotes or apps.

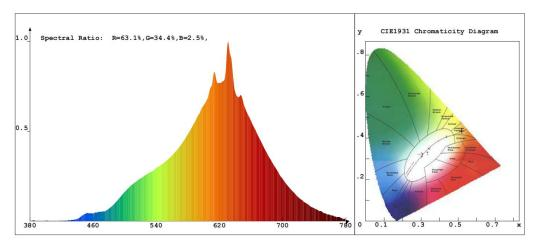
### PRODUCT DIAGRAM



Size in mm 1" = 25.4mm.

SJ1HSLLO-7SDL4N5CCTH-BRNW

### **PHOTOMETRICS (2200K)**



Chroma Parameters

Chro.Coor.:x=0.5205 y=0.4336 u=0.2907 v=0.3632 duv=0.0057

CCT: 2180K Dominant Wave.:585.8nm Purity:86.4%

Rendering Index: Ra= 91.5

R1 =92 R2 =95 R3 =96 R4 =92 R5 =93 R6 =98 R7 =89 R8 =77 R9 =50 R10=89 R11=93 R12=92 R13=92 R14=97 R15=84

Photo Parameters

Flux:254.72lm Effi.:61.7lm/W Radiant:697.2mW Iv:0.0mcd

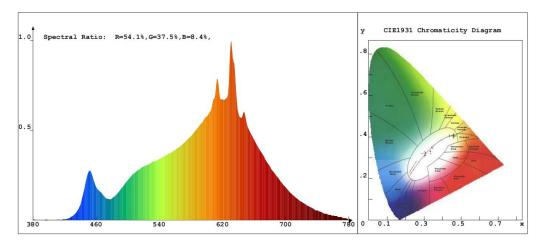
Efficiency:0.156 Effi Level:A+ (EU 874-2012)

Ele. Parameters

Voltage:U=12.710V Current:I=0.4250A
Power:P=4.13W Power Factor:PF=0.762

SJ1HSLLO-7SDL4N5CCTH-BRNW

### **PHOTOMETRICS (2700K)**



Chroma Parameters

Chro.Coor.:x=0.4613 y=0.4058 u=0.2656 v=0.3505 duv=-0.0019

CCT: 2643K Dominant Wave.:585.1nm Purity:60.3%

Rendering Index: Ra= 96.0

Photo Parameters

Flux:272.88lm Effi.:66.2lm/W Radiant:725.4mW Iv:0.0mcd

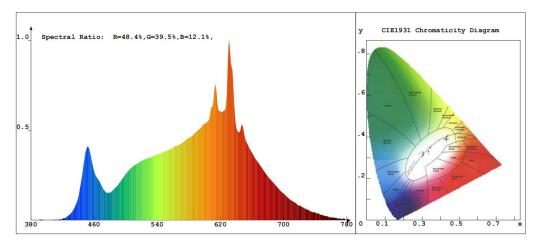
Efficiency:0.148 Effi Level:A+ (EU 874-2012)

Ele. Parameters

Voltage:U=12.660V Current:I=0.4260A
Power:P=4.12W Power Factor:PF=0.763

SJ1HSLLO-7SDL4N5CCTH-BRNW

### PHOTOMETRICS (3000K)



Chroma Parameters

Chro.Coor.:x=0.4300 y=0.3909 u=0.2518 v=0.3434 duv=-0.0044

CCT: 3010K Dominant Wave.:584.5nm Purity:46.4%

Rendering Index:Ra= 95.9

R1 =98 R2 =98 R3 =99 R4 =97 R5 =98 R6 =93 R7 =93 R8 =91 R9 =82 R10=98 R11=94 R12=86 R13=98 R14=98 R15=98

Photo Parameters

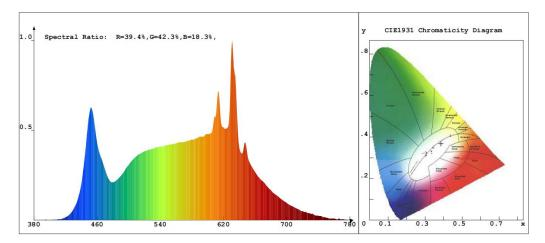
Efficiency:0.142 Effi Level:A+ (EU 874-2012)

Ele. Parameters

Voltage:U=12.660V Current:I=0.4260A
Power:P=4.12W Power Factor:PF=0.763

SJ1HSLLO-7SDL4N5CCTH-BRNW

### **PHOTOMETRICS (4000K)**



Chroma Parameters

Chro.Coor.:x=0.3854 y=0.3681 u=0.2320 v=0.3323 duv=-0.0055

CCT: 3795K Dominant Wave.:583.1nm Purity:26.1%

Rendering Index: Ra= 96.5

Photo Parameters

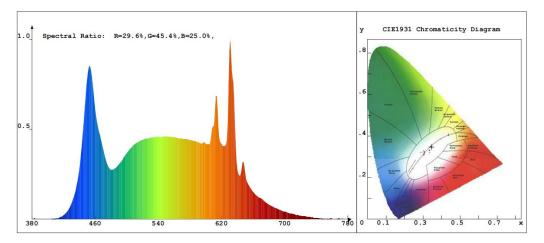
Efficiency:0.134 Effi Level:A+ (EU 874-2012)

Ele. Parameters

Voltage:U=12.660V Current:I=0.4260A
Power:P=4.12W Power Factor:PF=0.763

SJ1HSLLO-7SDL4N5CCTH-BRNW

### **PHOTOMETRICS (5000K)**



Chroma Parameters

Chro.Coor.:x=0.3451 y=0.3476 u=0.2130 v=0.3218 duv=-0.0020

CCT: 4987K Dominant Wave.:575.7nm Purity:7.9%

Rendering Index: Ra= 96.6

R1 = 97 R2 = 99 R3 = 96 R4 = 98 R5 = 97 R6 = 95 R7 = 96 R8 = 95 R9 = 89 R10 = 96 R11 = 97 R12 = 71 R13 = 99 R14 = 97 R15 = 97

Photo Parameters

Efficiency:0.125 Effi Level:A+ (EU 874-2012)

Ele. Parameters

Voltage:U=12.660V Current:I=0.4270A
Power:P=4.13W Power Factor:PF=0.763

### **LeonLite® Patio & Hardscape Lighting**

\*Current offerings as of January 2024; visit leonlite.com for additional choices

### **Basic Retaining Wall and Paver Lighting**

Designed for downward illumination to enhance wall textures, or to lie flush in pavements.







### **All Color Options**

some models may have limited choices.







Brass Yellow

Red Bronze

Oiled Rubbed Bronze

### **Rotatable Retaining Wall and Paver Lighting**

 $270^{\circ}$  rotation for fine-tuning wall texture highlights or focusing on steps and paths.







**Compatible Accessories** 







### **Basic Outdoor Pendant Lights**

Hang from trees or gazebo/pergola to bathe patios and lawns in soft, expansive lighting.







### **Designer Crafted Ambient Pendant Lights**





# SOUTHER ON VOCAGE

Note: Also available in 10/2, 12/2, 14/2 sizes.

### **Edge & Sparkle Light Series**

Neon for bold outlines, strings for delicate points.









