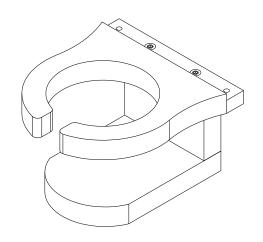
Cape Collection

Easy Add Cup Holder

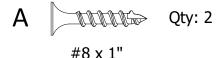
Assembly Guide

IMPORTANT!

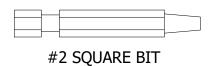
<u>DO NOT fully tighten the bolts</u> until all bolts are started. Once all bolts are inserted, go back & tighten all the bolts.



HARDWARE INCLUDED



TOOLS INCLUDED



CUSTOMER SUPPLIED TOOLS

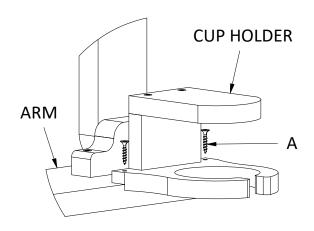
Cordless screwdriver/drill OR Multi-bit handle for the Square Bit



STEP 1

With the chair turned over, attach the Cup Holder to the arm of the chair using (2) A screws.

(The Cup Holder can be installed on either arm.)





BV-CUPH1 12.05.22