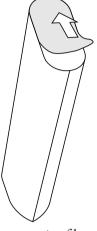
Mallo

Slim headphones stand

1



Remove the protective film

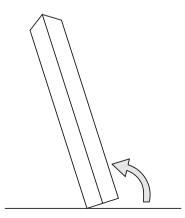
2



Now you can place it in any surface

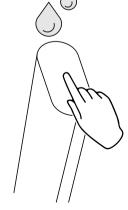
(Depending on the surface, it will stick more or less,take your time to get used to the removable adhesive)

3



Mallo will release easier if you tilt it to one side

4



When the adhesive gets dirty, wash gently with your fingers, with water and without soap.