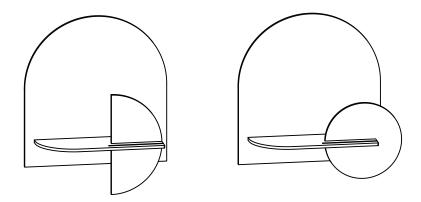
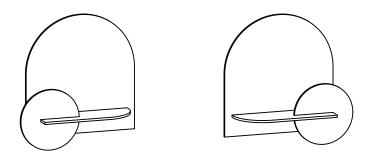
Alba Wall shelf

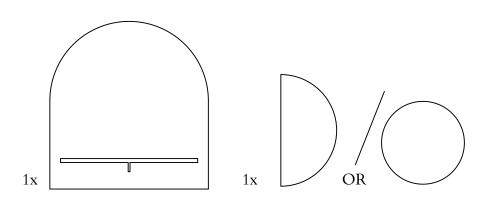
ASSEMBLY INSTRUCTIONS

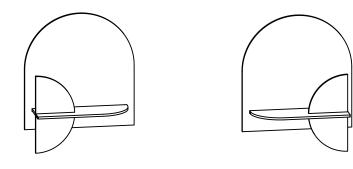


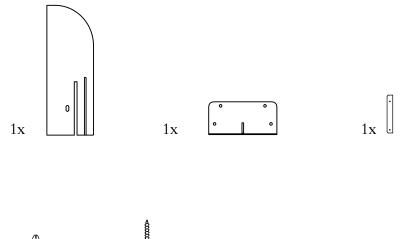


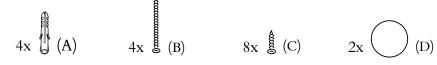


2 DIFFERENT POSSIBILITIES









Ñ

We recommend two people for the installation

-**@** }| You will need a manual drill for the wall holes

The drill bit required is Ø 6 mm or 15/64" Depth of the hole in wall: 50 mm / 1.96"

For the hole to be the exact depth, measure 50mm/1.96" on the drill bit and place tape around it to mark the distance. Stop drilling when it reaches that depth.

4 DIFFERENT POSSIBILITIES

