

Page | 1

Protonify

1451 Island Highway East Nanoose Bay, BC V9P 9A3 afisher@protonify.com License: LIC- C36HD6C4YY-2024 Sample Amount Submitted: 32.0g

> Sample Received: 03/05/2024 Report Created: 03/14/2024

Report ID: PR-0115-03042024-1025-FINAL_03-14-2024

Sample: PR-0115-03042024-1025 Sample Description: THC Acid Isolate

Total THC %*	Total CBD %*	Total Cannabinoids %
82.48	0.26	99.63

Cannabinoid	LOQ %	Percent by Weight	mg/g
THC Acid	0.01	92.702	927.02
CBC-Acid	0.01	3.340	33.40
Δ9-ΤΗС	0.01	1.181	11.81
CBN Acid	0.01	0.896	8.96
CBG Acid	0.01	0.782	7.82
CBG	0.01	0.430	4.30
CBD Acid	0.01	0.293	2.93
THCV Acid	0.01	<loq< td=""><td><loq< td=""></loq<></td></loq<>	<loq< td=""></loq<>
CBC	0.01	<loq< td=""><td><loq< td=""></loq<></td></loq<>	<loq< td=""></loq<>
CBD	0.01	<loq< td=""><td><loq< td=""></loq<></td></loq<>	<loq< td=""></loq<>
CBDV	0.01	<loq< td=""><td><loq< td=""></loq<></td></loq<>	<loq< td=""></loq<>
CBDV Acid	0.01	<loq< td=""><td><loq< td=""></loq<></td></loq<>	<loq< td=""></loq<>
CBL	0.01	<loq< td=""><td><loq< td=""></loq<></td></loq<>	<loq< td=""></loq<>
CBN	0.01	<loq< td=""><td><loq< td=""></loq<></td></loq<>	<loq< td=""></loq<>
THCV	0.01	<loq< td=""><td><loq< td=""></loq<></td></loq<>	<loq< td=""></loq<>
Δ10-ΤΗС	0.01	<loq< td=""><td><loq< td=""></loq<></td></loq<>	<loq< td=""></loq<>
Δ8-ΤΗС	0.01	<loq< td=""><td><loq< td=""></loq<></td></loq<>	<loq< td=""></loq<>

Method: HPLC-DAD. LOQ = Limit of Quantitation; LOD = Limit of Detection; ND = Not Detectable, NR = Not Reported, NT = Not Tested. Unless otherwise stated all quality control samples performed within specifications established by the Laboratory. *When reporting totals, acidic cannabinoids are multiplied by 0.877 to account for loss of mass from decarboxylation upon heating; therefore, this is the POTENTIAL amount upon complete decarboxylation from smoking/ vaping.

PURA ANALYTICAL LABS

Pura Analytical Labs Inc.
Unit 1, 2984 Boys Road, DUNCAN, BC
(250) 929-2002 https://www.puralabs.ca
Health Canada Lic # LIC-LEHSCQYIYN-2022

Denise Johnson
Head of Laboratory



Page | 2

Protonify

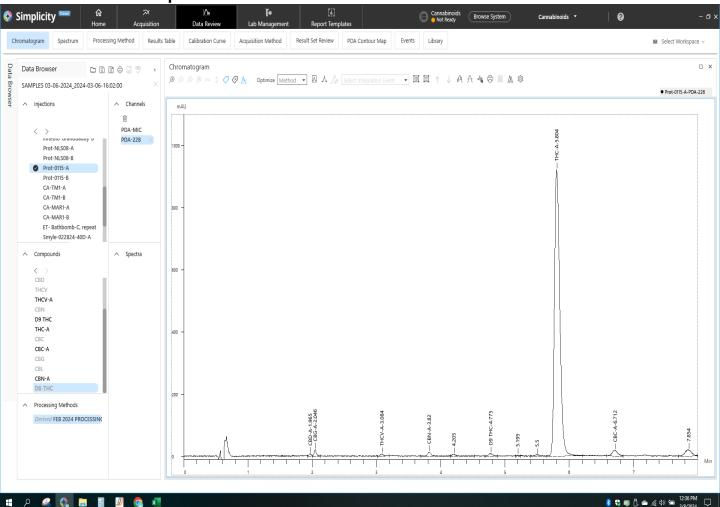
1451 Island Highway East Nanoose Bay, BC V9P 9A3 afisher@protonify.com License: LIC- C36HD6C4YY-2024 Sample Amount Submitted: 32.0g

> Sample Received: 03/05/2024 Report Created: 03/14/2024

Report ID: PR-0115-03042024-1025-FINAL_03-14-2024

Sample: PR-0115-03042024-1025 Sample Description: THC Acid Isolate

CHROMATOGRAM Rep A:



PURA ANALYTICAL LABS

Pura Analytical Labs Inc.
Unit 1, 2984 Boys Road, DUNCAN, BC
(250) 929-2002 https://www.puralabs.ca
Health Canada Lic # LIC-LEHSCQYIYN-2022

Denise Johnson Head of Laboratory



Page | 3

Protonify

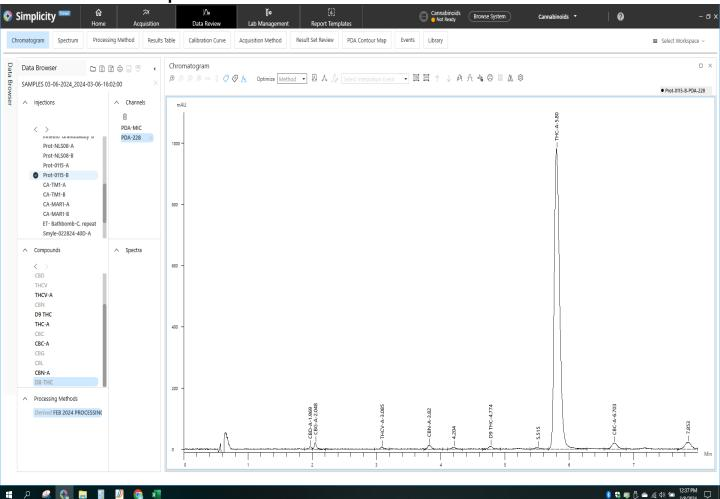
1451 Island Highway East Nanoose Bay, BC V9P 9A3 afisher@protonify.com License: LIC- C36HD6C4YY-2024 Sample Amount Submitted: 32.0g

> Sample Received: 03/05/2024 Report Created: 03/14/2024

Report ID: PR-0115-03042024-1025-FINAL_03-14-2024

Sample: PR-0115-03042024-1025 Sample Description: THC Acid Isolate

CHROMATOGRAM Rep B:



PURA ANALYTICAL LABS

Pura Analytical Labs Inc.
Unit 1, 2984 Boys Road, DUNCAN, BC
(250) 929-2002 https://www.puralabs.ca
Health Canada Lic # LIC-LEHSCQYIYN-2022

Denise Johnson Head of Laboratory



Page 4

Protonify

1451 Island Highway East Nanoose Bay, BC V9P 9A3 afisher@protonify.com License: LIC- C36HD6C4YY-2024 Sample Amount Submitted: 32.0g

> Sample Received: 03/05/2024 Report Created: 03/14/2024

Report ID: PR-0115-03042024-1025-FINAL_03-14-2024

Sample: PR-0115-03042024-1025 Sample Description: THC Acid Isolate

MICROBIALS

Microbial Parameters	Permissible Limit	LOD/LOQ	Results	Status
	CFU/g	CFU/g	CFU/g	
Total Aerobic Bacteria	100	10	ND	PASS
Total Yeast/ Mold	10	10	ND	PASS
BTGN Bacteria (Enterobacteriaceae)	Absent in 1g	1	ND	PASS
Pseudomonas aeruginosa	Absent in 1g	1	ND	PASS
Staphylococcus aureus	Absent in 1g	1	ND	PASS
E. coli	Absent in 1g	1	ND	PASS
Salmonella sp.	Absent in 25g	1	ND	PASS

Method: Total Counts via Petrifilm Plate method. Presence/ Absence assays via Quantitative PCR.

Criteria: Eur. Ph. 5.1.4: Inhalation Use Limits and Eur. Ph. 5.1.8. Table C, Oral Use Limits.

Absence of Salmonella in a 25 g sample, Absence of E. coli, BTGN, Pseudomonas aeruginosa and Staphylococcus aureus in 1g.

LOQ = Limit of Quantitation; CFU = Colony Forming Units. The reported result is based on a sample weight with the applicable moisture content for that sample; Unless otherwise stated all quality control samples performed within specifications established by the Laboratory. ND = Not Detectable, NR = Not Reported, NT = Not Tested

PURA ANALYTICAL LABS

Pura Analytical Labs Inc.
Unit 1, 2984 Boys Road, DUNCAN, BC
(250) 929-2002 https://www.puralabs.ca
Health Canada Lic # LIC-LEHSCQYIYN-2022

Denise Johnson Head of Laboratory



Page | 5

Protonify

1451 Island Highway East Nanoose Bay, BC V9P 9A3 afisher@protonify.com License: LIC- C36HD6C4YY-2024 Sample Amount Submitted: 32.0g

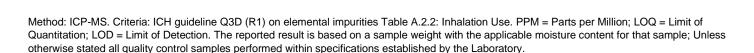
> Sample Received: 03/05/2024 Report Created: 03/14/2024

Report ID: PR-0115-03042024-1025-FINAL_03-14-2024

Sample: PR-0115-03042024-1025 Sample Description: THC Acid Isolate

HEAVY METALS

Analyte	Permissible Limit	LOQ	Results	Status	
	ppm	ppm	ppm		
Arsenic	0.2	0.0001	0.0072	PASS	
Cadmium	0.3	0.0001	0.0022	PASS	
Lead	0.5	0.0001	0.0016	PASS	
Mercury	0.1	0.0001	0.0037	PASS	



PURA ANALYTICAL LABS

Pura Analytical Labs Inc.
Unit 1, 2984 Boys Road, DUNCAN, BC
(250) 929-2002 https://www.puralabs.ca
Health Canada Lic # LIC-LEHSCQYIYN-2022

Denise Johnson Head of Laboratory



Page | 6

Protonify

1451 Island Highway East Nanoose Bay, BC V9P 9A3 afisher@protonify.com License: LIC- C36HD6C4YY-2024 Sample Amount Submitted: 32.0g

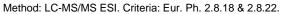
> Sample Received: 03/05/2024 Report Created: 03/14/2024

Report ID: PR-0115-03042024-1025-FINAL_03-14-2024

Sample: PR-0115-03042024-1025 Sample Description: THC Acid Isolate

MYCOTOXINS

Analyte	Permissible Limit	LOQ	Results	Status
	ppb	ppb	ppb	
Aflatoxin B1	1	1	ND	PASS
Aflatoxin B2	1	1	ND	PASS
Aflatoxin G1	1	1	ND	PASS
Aflatoxin G2	1	1	ND	PASS
Total Aflatoxins	4	4	ND	PASS
Ochratoxin A	20	10	ND	PASS



LOQ = Limit of Quantitation; LOD Limit of Detection; PPB = Parts per Billion.

The reported result is based on a sample weight with the applicable moisture content for that sample; Unless otherwise stated all quality control samples performed within specifications established by the Laboratory. ND = Not Detectable, NR = Not Reported, NT = Not Tested

PURA ANALYTICAL LABS

Pura Analytical Labs Inc.
Unit 1, 2984 Boys Road, DUNCAN, BC
(250) 929-2002 https://www.puralabs.ca
Health Canada Lic # LIC-LEHSCQYIYN-2022

Denise Johnson Head of Laboratory



Page | 7

Protonify

1451 Island Highway East Nanoose Bay, BC V9P 9A3 afisher@protonify.com License: LIC- C36HD6C4YY-2024 Sample Amount Submitted: 32.0g

> Sample Received: 03/05/2024 Report Created: 03/14/2024

Report ID: PR-0115-03042024-1025-FINAL_03-14-2024

Sample: PR-0115-03042024-1025 Sample Description: THC Acid Isolate

PESTICIDES

Analyte	Permissible Limit	LOQ	Results	Status	Analyte	Permissible Limit	LOQ	Results	Status
	ppm	ppm	ppm			ppm	ppm	ppm	
Abamectin	0.25	0.25	<loq< td=""><td>PASS</td><td>Cyprodinil</td><td>0.25</td><td>0.25</td><td><loq< td=""><td>PASS</td></loq<></td></loq<>	PASS	Cyprodinil	0.25	0.25	<loq< td=""><td>PASS</td></loq<>	PASS
Acephate	0.05	0.05	<loq< td=""><td>PASS</td><td>Daminozide</td><td>0.10</td><td>0.10</td><td><loq< td=""><td>PASS</td></loq<></td></loq<>	PASS	Daminozide	0.10	0.10	<loq< td=""><td>PASS</td></loq<>	PASS
Acequinocyl	0.05	0.05	<loq< td=""><td>PASS</td><td>Deltamethrin</td><td>1.00</td><td>1.00</td><td><loq< td=""><td>PASS</td></loq<></td></loq<>	PASS	Deltamethrin	1.00	1.00	<loq< td=""><td>PASS</td></loq<>	PASS
Acetamiprid	0.10	0.10	<loq< td=""><td>PASS</td><td>Diazinon</td><td>0.02</td><td>0.02</td><td><loq< td=""><td>PASS</td></loq<></td></loq<>	PASS	Diazinon	0.02	0.02	<loq< td=""><td>PASS</td></loq<>	PASS
Aldicarb	1.00	1.00	<loq< td=""><td>PASS</td><td>Dichlorvos</td><td>0.10</td><td>0.10</td><td><loq< td=""><td>PASS</td></loq<></td></loq<>	PASS	Dichlorvos	0.10	0.10	<loq< td=""><td>PASS</td></loq<>	PASS
Allethrin	0.20	0.20	<loq< td=""><td>PASS</td><td>Dimethoate</td><td>0.02</td><td>0.02</td><td><loq< td=""><td>PASS</td></loq<></td></loq<>	PASS	Dimethoate	0.02	0.02	<loq< td=""><td>PASS</td></loq<>	PASS
Azadirachtin	1.00	1.00	<loq< td=""><td>PASS</td><td>Dimethomorph</td><td>0.05</td><td>0.05</td><td><loq< td=""><td>PASS</td></loq<></td></loq<>	PASS	Dimethomorph	0.05	0.05	<loq< td=""><td>PASS</td></loq<>	PASS
Azoxystrobin	0.02	0.02	<loq< td=""><td>PASS</td><td>Dinotefuran</td><td>0.10</td><td>0.10</td><td><loq< td=""><td>PASS</td></loq<></td></loq<>	PASS	Dinotefuran	0.10	0.10	<loq< td=""><td>PASS</td></loq<>	PASS
Benzovindiflupyr	0.02	0.02	<loq< td=""><td>PASS</td><td>Dodemorph</td><td>0.05</td><td>0.05</td><td><loq< td=""><td>PASS</td></loq<></td></loq<>	PASS	Dodemorph	0.05	0.05	<loq< td=""><td>PASS</td></loq<>	PASS
Bifenazate	0.05	0.05	<loq< td=""><td>PASS</td><td>Endosulfan Sulfate</td><td>0.50</td><td>0.50</td><td><loq< td=""><td>PASS</td></loq<></td></loq<>	PASS	Endosulfan Sulfate	0.50	0.50	<loq< td=""><td>PASS</td></loq<>	PASS
Bifenthrin	1.00	1.00	<loq< td=""><td>PASS</td><td>Endosulfan-alpha</td><td>0.20</td><td>0.20</td><td><loq< td=""><td>PASS</td></loq<></td></loq<>	PASS	Endosulfan-alpha	0.20	0.20	<loq< td=""><td>PASS</td></loq<>	PASS
Boscalid	0.02	0.02	<loq< td=""><td>PASS</td><td>Endosulfan-beta</td><td>0.50</td><td>0.50</td><td><loq< td=""><td>PASS</td></loq<></td></loq<>	PASS	Endosulfan-beta	0.50	0.50	<loq< td=""><td>PASS</td></loq<>	PASS
Buprofezin	0.02	0.02	<loq< td=""><td>PASS</td><td>Ethoprophos</td><td>0.02</td><td>0.02</td><td><loq< td=""><td>PASS</td></loq<></td></loq<>	PASS	Ethoprophos	0.02	0.02	<loq< td=""><td>PASS</td></loq<>	PASS
Carbaryl	0.05	0.05	<loq< td=""><td>PASS</td><td>Etofenprox</td><td>0.05</td><td>0.05</td><td><loq< td=""><td>PASS</td></loq<></td></loq<>	PASS	Etofenprox	0.05	0.05	<loq< td=""><td>PASS</td></loq<>	PASS
Carbofuran	0.02	0.02	<loq< td=""><td>PASS</td><td>Etoxazole</td><td>0.02</td><td>0.02</td><td><loq< td=""><td>PASS</td></loq<></td></loq<>	PASS	Etoxazole	0.02	0.02	<loq< td=""><td>PASS</td></loq<>	PASS
Chlorantraniliprole	0.02	0.02	<loq< td=""><td>PASS</td><td>Etridiazol</td><td>0.03</td><td>0.03</td><td><loq< td=""><td>PASS</td></loq<></td></loq<>	PASS	Etridiazol	0.03	0.03	<loq< td=""><td>PASS</td></loq<>	PASS
Chlorphenapyr	0.10	0.10	<loq< td=""><td>PASS</td><td>Fenoxycarb</td><td>0.02</td><td>0.02</td><td><loq< td=""><td>PASS</td></loq<></td></loq<>	PASS	Fenoxycarb	0.02	0.02	<loq< td=""><td>PASS</td></loq<>	PASS
Chlorpyrifos	0.04	0.04	<loq< td=""><td>PASS</td><td>Fenpyroximate</td><td>0.02</td><td>0.02</td><td><loq< td=""><td>PASS</td></loq<></td></loq<>	PASS	Fenpyroximate	0.02	0.02	<loq< td=""><td>PASS</td></loq<>	PASS
Clofentezine	0.02	0.02	<loq< td=""><td>PASS</td><td>Fensulfothion</td><td>0.02</td><td>0.02</td><td><loq< td=""><td>PASS</td></loq<></td></loq<>	PASS	Fensulfothion	0.02	0.02	<loq< td=""><td>PASS</td></loq<>	PASS
Clothianidin	0.05	0.05	<loq< td=""><td>PASS</td><td>Fenthion</td><td>0.02</td><td>0.02</td><td><loq< td=""><td>PASS</td></loq<></td></loq<>	PASS	Fenthion	0.02	0.02	<loq< td=""><td>PASS</td></loq<>	PASS
Coumaphos	0.02	0.02	<loq< td=""><td>PASS</td><td>Fenvalerate</td><td>0.10</td><td>0.10</td><td><loq< td=""><td>PASS</td></loq<></td></loq<>	PASS	Fenvalerate	0.10	0.10	<loq< td=""><td>PASS</td></loq<>	PASS
Cyantranilipole	0.02	0.02	<loq< td=""><td>PASS</td><td>Fipronil</td><td>0.06</td><td>0.06</td><td><loq< td=""><td>PASS</td></loq<></td></loq<>	PASS	Fipronil	0.06	0.06	<loq< td=""><td>PASS</td></loq<>	PASS
Cyfluthrin	1.00	1.00	<loq< td=""><td>PASS</td><td>Flonicamid</td><td>0.05</td><td>0.05</td><td><loq< td=""><td>PASS</td></loq<></td></loq<>	PASS	Flonicamid	0.05	0.05	<loq< td=""><td>PASS</td></loq<>	PASS
Cypermethrin	1.00	1.00	<loq< td=""><td>PASS</td><td>Fludioxonil</td><td>0.02</td><td>0.02</td><td><loq< td=""><td>PASS</td></loq<></td></loq<>	PASS	Fludioxonil	0.02	0.02	<loq< td=""><td>PASS</td></loq<>	PASS

PURA ANALYTICAL LABS

Method: LC-MS/MS Dual Ion Source. *Limits are set by Health Canada for Cannabis Concentrates*. PPM = Parts per Million; LOQ = Limit of Quantitation. The reported result is based on a sample weight with the applicable moisture content for that sample; Unless otherwise stated all quality control samples performed within specifications established by the Laboratory. ND = Not Detectable, NR = Not Reported, NT = Not Tested

Pura Analytical Labs Inc.
Unit 1, 2984 Boys Road, DUNCAN, BC
(250) 929-2002 https://www.puralabs.ca
Health Canada Lic # LIC-LEHSCQYIYN-2022

Denise Johnson
Head of Laboratory



Page | 8

Protonify
1451 Island Highwa

1451 Island Highway East Nanoose Bay, BC V9P 9A3 afisher@protonify.com License: LIC- C36HD6C4YY-2024 Sample Amount Submitted: 32.0g

> Sample Received: 03/05/2024 Report Created: 03/14/2024

Report ID: PR-0115-03042024-1025-FINAL_03-14-2024

Sample: PR-0115-03042024-1025 Sample Description: THC Acid Isolate

PESTICIDES

Analyte	Permissible Limit	LOQ	Results	Status	Analyte	Permissible Limit	LOQ	Results	Status
	ppm	ppm	ppm			ppm	ppm	ppm	
Fluopyram	0.02	0.02	<loq< td=""><td>PASS</td><td>Piperonyl Butoxide</td><td>0.25</td><td>0.25</td><td><loq< td=""><td>PASS</td></loq<></td></loq<>	PASS	Piperonyl Butoxide	0.25	0.25	<loq< td=""><td>PASS</td></loq<>	PASS
Hexythiazox	0.01	0.01	<loq< td=""><td>PASS</td><td>Pirimicarb</td><td>0.02</td><td>0.02</td><td><loq< td=""><td>PASS</td></loq<></td></loq<>	PASS	Pirimicarb	0.02	0.02	<loq< td=""><td>PASS</td></loq<>	PASS
Imazalil	0.05	0.05	<loq< td=""><td>PASS</td><td>Prallethrin</td><td>0.05</td><td>0.05</td><td><loq< td=""><td>PASS</td></loq<></td></loq<>	PASS	Prallethrin	0.05	0.05	<loq< td=""><td>PASS</td></loq<>	PASS
Imidacloprid	0.02	0.02	<loq< td=""><td>PASS</td><td>Propiconazole</td><td>0.10</td><td>0.10</td><td><loq< td=""><td>PASS</td></loq<></td></loq<>	PASS	Propiconazole	0.10	0.10	<loq< td=""><td>PASS</td></loq<>	PASS
Iprodione	1.00	1.00	<loq< td=""><td>PASS</td><td>Propoxur</td><td>0.02</td><td>0.02</td><td><loq< td=""><td>PASS</td></loq<></td></loq<>	PASS	Propoxur	0.02	0.02	<loq< td=""><td>PASS</td></loq<>	PASS
Kinoprene	0.50	0.50	<loq< td=""><td>PASS</td><td>Pyraclostrobin</td><td>0.02</td><td>0.02</td><td><loq< td=""><td>PASS</td></loq<></td></loq<>	PASS	Pyraclostrobin	0.02	0.02	<loq< td=""><td>PASS</td></loq<>	PASS
Kresoxim-methyl	0.02	0.02	<loq< td=""><td>PASS</td><td>Pyrethrins</td><td>0.05</td><td>0.05</td><td><loq< td=""><td>PASS</td></loq<></td></loq<>	PASS	Pyrethrins	0.05	0.05	<loq< td=""><td>PASS</td></loq<>	PASS
Malathion	0.02	0.02	<loq< td=""><td>PASS</td><td>Pyridaben</td><td>0.05</td><td>0.05</td><td><loq< td=""><td>PASS</td></loq<></td></loq<>	PASS	Pyridaben	0.05	0.05	<loq< td=""><td>PASS</td></loq<>	PASS
Metalaxyl	0.02	0.02	<loq< td=""><td>PASS</td><td>Resmethrin</td><td>0.10</td><td>0.10</td><td><loq< td=""><td>PASS</td></loq<></td></loq<>	PASS	Resmethrin	0.10	0.10	<loq< td=""><td>PASS</td></loq<>	PASS
Methiocarb	0.02	0.02	<loq< td=""><td>PASS</td><td>Spinetoram</td><td>0.02</td><td>0.02</td><td><loq< td=""><td>PASS</td></loq<></td></loq<>	PASS	Spinetoram	0.02	0.02	<loq< td=""><td>PASS</td></loq<>	PASS
Methomyl	0.05	0.05	<loq< td=""><td>PASS</td><td>Spinosad</td><td>0.10</td><td>0.10</td><td><loq< td=""><td>PASS</td></loq<></td></loq<>	PASS	Spinosad	0.10	0.10	<loq< td=""><td>PASS</td></loq<>	PASS
Methoprene	2.00	2.00	<loq< td=""><td>PASS</td><td>Spirodiclofen</td><td>0.25</td><td>0.25</td><td><loq< td=""><td>PASS</td></loq<></td></loq<>	PASS	Spirodiclofen	0.25	0.25	<loq< td=""><td>PASS</td></loq<>	PASS
Mevinphos	0.05	0.05	<loq< td=""><td>PASS</td><td>Spiromesifen</td><td>3.00</td><td>3.00</td><td><loq< td=""><td>PASS</td></loq<></td></loq<>	PASS	Spiromesifen	3.00	3.00	<loq< td=""><td>PASS</td></loq<>	PASS
MGK-264	0.05	0.05	<loq< td=""><td>PASS</td><td>Spirotetramat</td><td>0.10</td><td>0.10</td><td><loq< td=""><td>PASS</td></loq<></td></loq<>	PASS	Spirotetramat	0.10	0.10	<loq< td=""><td>PASS</td></loq<>	PASS
Myclobutanil	0.02	0.02	<loq< td=""><td>PASS</td><td>Spiroxamine</td><td>0.10</td><td>0.10</td><td><loq< td=""><td>PASS</td></loq<></td></loq<>	PASS	Spiroxamine	0.10	0.10	<loq< td=""><td>PASS</td></loq<>	PASS
Naled	0.20	0.20	<loq< td=""><td>PASS</td><td>Tebuconazole</td><td>0.05</td><td>0.05</td><td><loq< td=""><td>PASS</td></loq<></td></loq<>	PASS	Tebuconazole	0.05	0.05	<loq< td=""><td>PASS</td></loq<>	PASS
Novaluron	0.05	0.05	<loq< td=""><td>PASS</td><td>Tebufenozide</td><td>0.02</td><td>0.02</td><td><loq< td=""><td>PASS</td></loq<></td></loq<>	PASS	Tebufenozide	0.02	0.02	<loq< td=""><td>PASS</td></loq<>	PASS
Oxamyl	3.00	3.00	<loq< td=""><td>PASS</td><td>Teflubenzuron</td><td>0.05</td><td>0.05</td><td><loq< td=""><td>PASS</td></loq<></td></loq<>	PASS	Teflubenzuron	0.05	0.05	<loq< td=""><td>PASS</td></loq<>	PASS
Paclobutrazol	0.02	0.02	<loq< td=""><td>PASS</td><td>Tetramethrin</td><td>0.10</td><td>0.10</td><td><loq< td=""><td>PASS</td></loq<></td></loq<>	PASS	Tetramethrin	0.10	0.10	<loq< td=""><td>PASS</td></loq<>	PASS
Parathion Methyl	0.05	0.05	<loq< td=""><td>PASS</td><td>Tetrachlorvinphos</td><td>0.02</td><td>0.02</td><td><loq< td=""><td>PASS</td></loq<></td></loq<>	PASS	Tetrachlorvinphos	0.02	0.02	<loq< td=""><td>PASS</td></loq<>	PASS
PCNB	0.02	0.02	<loq< td=""><td>PASS</td><td>Thiacloprid</td><td>0.02</td><td>0.02</td><td><loq< td=""><td>PASS</td></loq<></td></loq<>	PASS	Thiacloprid	0.02	0.02	<loq< td=""><td>PASS</td></loq<>	PASS
Permethrin	0.50	0.50	<loq< td=""><td>PASS</td><td>Thiamethoxam</td><td>0.02</td><td>0.02</td><td><loq< td=""><td>PASS</td></loq<></td></loq<>	PASS	Thiamethoxam	0.02	0.02	<loq< td=""><td>PASS</td></loq<>	PASS
Phenothrin	0.05	0.05	<loq< td=""><td>PASS</td><td>Thiophanate-Methyl</td><td>0.05</td><td>0.05</td><td><loq< td=""><td>PASS</td></loq<></td></loq<>	PASS	Thiophanate-Methyl	0.05	0.05	<loq< td=""><td>PASS</td></loq<>	PASS
Phosmet	0.02	0.02	<loq< td=""><td>PASS</td><td>Trifloxystrobin</td><td>0.02</td><td>0.02</td><td><loq< td=""><td>PASS</td></loq<></td></loq<>	PASS	Trifloxystrobin	0.02	0.02	<loq< td=""><td>PASS</td></loq<>	PASS

PURA ANALYTICAL LABS

Method: LC-MS/MS Dual Ion Source. *Limits are set by Health Canada for Cannabis Concentrates*. PPM = Parts per Million; LOQ = Limit of Quantitation. The reported result is based on a sample weight with the applicable moisture content for that sample; Unless otherwise stated all quality control samples performed within specifications established by the Laboratory. ND = Not Detectable, NR = Not Reported, NT = Not Tested

Pura Analytical Labs Inc.
Unit 1, 2984 Boys Road, DUNCAN, BC
(250) 929-2002 https://www.puralabs.ca
Health Canada Lic # LIC-LEHSCQYIYN-2022

Denise Johnson Head of Laboratory



Page 9

Protonify

1451 Island Highway East Nanoose Bay, BC V9P 9A3 afisher@protonify.com License: LIC- C36HD6C4YY-2024 Sample Amount Submitted: 32.0g

> Sample Received: 03/05/2024 Report Created: 03/14/2024

Report ID: PR-0115-03042024-1025-FINAL_03-14-2024

Sample: PR-0115-03042024-1025

Sample Description: THC Acid Isolate

RESIDUAL SOLVENTS

Analyte	Permissible Limit	LOQ	Result	Status
	ppm	ppm	ppm	
Methanol	≤ 3000	50	243.42	PASS
Isopropanol	≤ 5000	50	<loq< th=""><th>PASS</th></loq<>	PASS
Heptane	≤ 5000	50	207.81	PASS



Method: GC-FID. Criteria: ICH guideline Q3C (R6) on impurities: guideline for residual solvents; Class 2 & Class 3Residual Solvents, **Methanol and Heptane and Isopropanol screen only**. LOQ = Limit of Quantitation; The reported result is based on a sample weight with the applicable moisture content for that sample; Unless otherwise stated all quality control samples performed within specifications established by the Laboratory. ND = Not Detectable, NR = Not Reported, NT = Not Tested

PURA ANALYTICAL LABS

Pura Analytical Labs Inc.
Unit 1, 2984 Boys Road, DUNCAN, BC
(250) 929-2002 https://www.puralabs.ca
Health Canada Lic # LIC-LEHSCQYIYN-2022

Denise Johnson Head of Laboratory