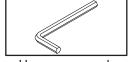
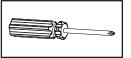


Makeup Vanities Installation

Tools You Will Need:Tools You MayNeed







Adjustable wrench

Hexagon wrench

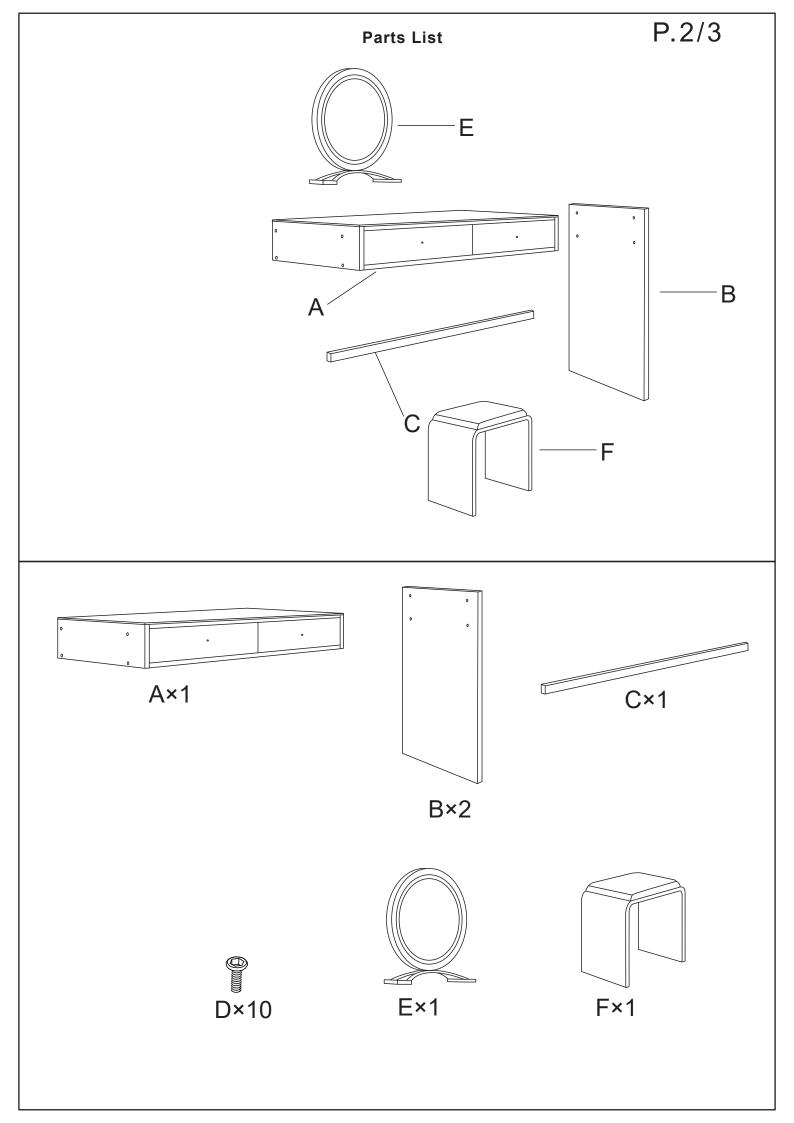
Philips Screwdriver

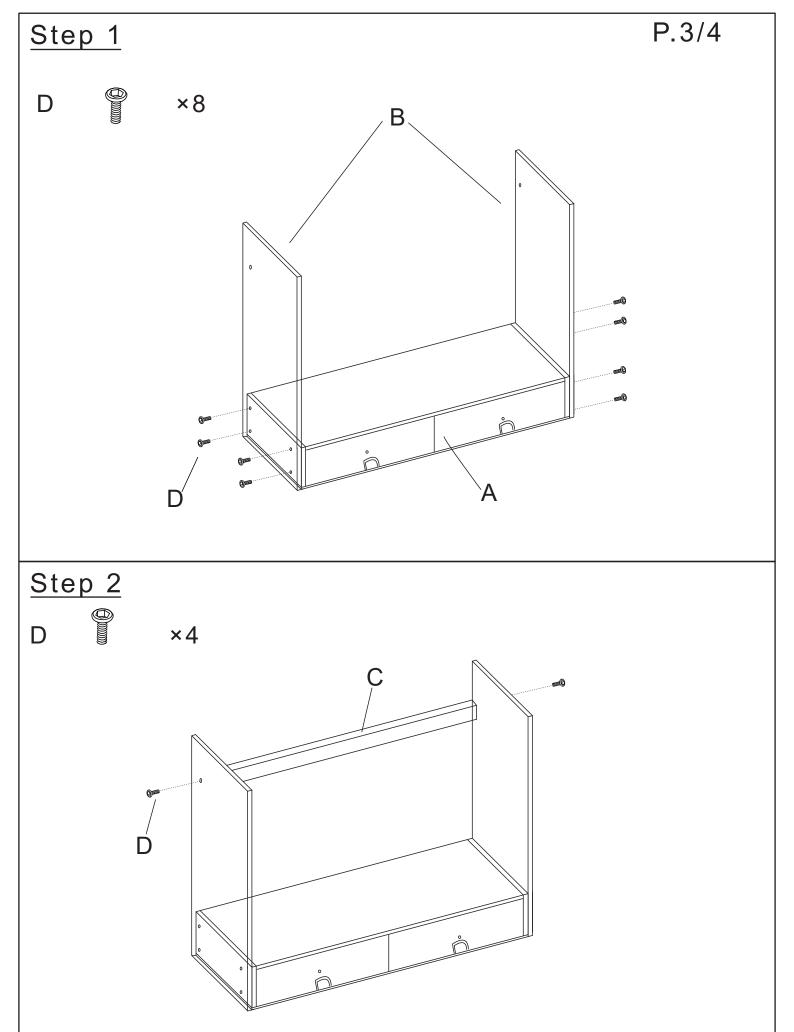
Before the Installation

- 1. Do not throw away packing materials until assembly is complete for small parts may come loose inside the carton during shipment. If parts are missing ,please contact us.
- 2. Assemble this item on a soft surface, such as carpet to protect the finish.
- 3. Proper assembly of this item reguires 2 people.
- 4. Periodically check to ensure that all connections are tight.
- 5. It is recommended that installation of the product be done by a qualified licensed furniture assembler.

Care and Cleaning

- 1. To protect the finish, avoid use chemicals and household cleaners.
- 2. All hot serving dishes should be placed on a pad.
- 3. Any liguid spilled onto the top should be cleaned up immediately with a damp cloth.





Step 3 P.4/4 Step 4

