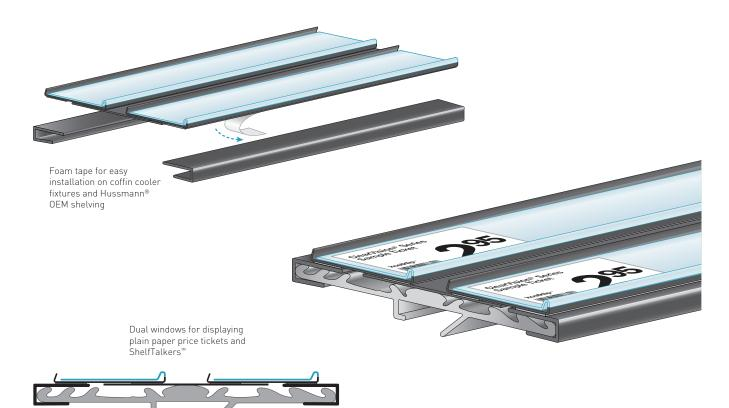
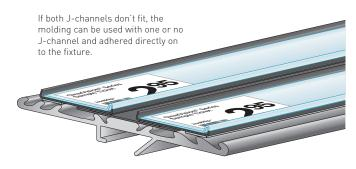
ClearVision® Coffin Cooler Ticket Molding

for Hussmann® OEM shelving and refrigerated merchandisers



Features

- Fits over coffin cooler fixtures or Hussmann® OEM shelving
- Easy-to-install ticket molding with foam tape
- Dual clear, flexible windows hold, display and protect plain paper price tickets
- Kit contains two J-channel pieces and one double row of ticket molding



Code	Description	Color	Pack
35DM-106376	1.25"H x 48"L	BL	10

^{*}Contact us for more color and length options

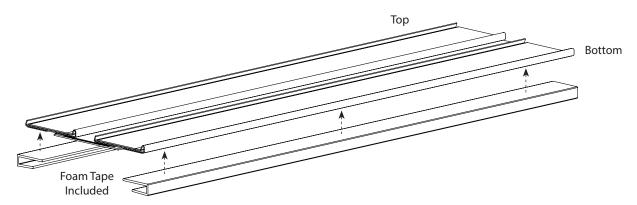



Toll-Free North America 1.800.661.5547

^{*}Hussmann® is a registered trademark owned by Hussmann Corporation.


ClearVision® Coffin Cooler Ticket Molding

installation sheet





Use on center cooler coffin fixtures, such as Hussmann® Double Flat PTM.



With the longer side on top, fit two the J-channels as far as they can go over the bottom and top edge of the fixture.



Remove the backing of the adhesive tape from the top and bottom of the Double ClearVision* piece.


*If both J-channels do not fit, adhere the Double ClearVision® piece directly to coffin cooler fixture.



Align the Double ClearVision® piece in between the two J-channel pieces.



Firmly press along the edges to adhere the tape to the attached J-channel pieces.



The final installed part should look like the above, where the windows of the double ticket molding open from the top.



Toll-Free North America 1.800.661.5547