

rauch BLACK





Carcase/Front/Applications	Interior colour	Colour code
Natural royal oak, partly solid / App. in champagne colour glass	Oldenburg beech	Z3460







Natural royal oak

Colour glass champagne

Handle stainl. steel look



Details of our made-to-measure service can be found after the wardrobes.

Matching rauch BLACK ACCESSORIES 1.0 can be found after the made-to-measure options.

Supplier: Möbelwerke Mastershausen GmbH

Quality features

rauch BLACK















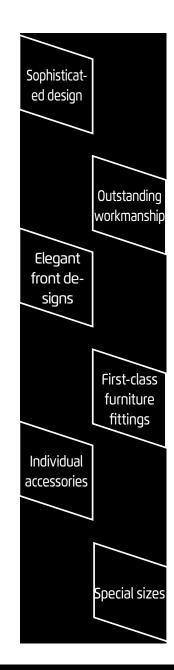












Signed and sealed quality

Quality in detail

Wardrobe

Carcase and passepar- Easy-care colour surface inside and out

touts. Front:

solid wood/glass overlay/mirror

LED lighting (with transformer and foot switch) Lighting:

Bed

Headboard and foot- Upholstery with woven fabric, solid wood

Bed frame: Colour surface Mattress height: 4-way adjustable Lighting: LED lighting

Bedside tables and matching pieces

Easy-care colour surface inside and out Carcase:

Front and top: Solid wood

Drawers: on silent ball-bearing runners, opening fully, with cush-

ioned self-closing mechanism

Made-to-measure range:

We can provide made-to-measure solutions on request.

Customised and unique solutions are possible for virtually any room situation.

Wardrobe carcase features

Optimum wardrobe dimensions

Take advantage of the maximum possible storage space, achieved thanks to:

50 cm width increments: 200 - 400 cm Height: 223 cm Usable depth: 57 cm

Functional and timeless interior design

Enhanced style and elegance in both presentation and inner values:

Interior colours: match the respective carcase colour

Elegant plinth height: 32 mm visible

Sturdy shelves: 22 mm thick, with double bevels and

bolted angle brackets

Inconspicuous pattern of

3 mm diameter drill holes:

Hinges: with dampers, 4 per hinged door

Dust protection

Dust brushes on the doors prevent any dust ingress.

See rauch BLACK ACCESSORIES 1.0 for robe accessories

Material information



Real wood furniture is durable and keeps its value. The surface is always unique, giving each piece of furniture an individual charm. The solid wood we use comes from controlled forestry operations in the EU and North America.

In our European oak, small and large knots and knot cracks are natural characteristics of solid wood and do not represent a quality defect. Open knots (except for hairline cracks) are filled with wood colour on the door fronts. Knots on the back of the doors remain natural and untreated.



Furniture with colour finish has an evenly attractive, hard-wearing surface. The surfaces are coated with very high-quality, easy-care furniture decor foil.



https://grco.de/rauch-belastungstabelle WOODMAX chipboard

This healthy green-wood chipboard was designed specifically for use in living areas. Our Woodmax chipboard is made only from pollutant-free small-diameter logs and windfall timber from sustainably managed forestry operations in regional woods.



Our natural raw material

Rauch has won various awards for the material used in its boards. Strict tests by impartial institutes consistently confirm that our materials and processes are not harmful to health.



Award-winning and certified



10 years rauch manufacturer's warranty.

Warranty terms and conditions on rauchmoebel.com/garantie and in information enclosed with the product.



Sustainability

Rauch was awarded the title of "Germany's most sustainable medium-sized company 2014" because we are consistent in pursuing our objective of offering ecologically and socially sustainable furniture at affordable prices...



Made in Germany


High-quality materials, state-of-the-art technology and perfect workmanship – for more than 120 years the name Rauch has been synonymous with reliable and durable quality furniture, made in Germany.





The "Golden M"

The Golden M is a sign that furniture has been tested for quality, safety and healthy living. So you can rest assured that you are buying quality furniture with good, reliable properties



rauch BLACK



Carcase/Front/Applications	Colour code	PG	Interior colour	Accessories
				See separate list
Natural royal oak, partly solid / App. in champagne colour glass	Z3460	1	Oldenburg beech	Z3010

BEDS	Footboard in solid wood, bar in stainless-steel colour; adjustable fittings for mattress height			
Polster-Kopfteil with woven fabric grey-brown W 180 cm W 200 cm	47 cm	Inlet depths slatted frame: Upper edge of bed side to lowest support height - max. 20,2 cm (adjustable in 2,5 cm steps upwards)		
	bed	bed	bed	bed
	headboard padding	headboard padding	headboard padding	headboard padding
	180x200 ↔187 cm ‡102 cm ∠ 215 cm BG 37	180x220 ↔187 cm ‡102 cm ∠ 235 cm BG 39	200x200 ↔207 cm ‡102 cm ✓215 cm BG 42	200x220 ↔207 cm ‡102 cm ∠235 cm BG 44
Article PG Price	5155	5155	5155	5155

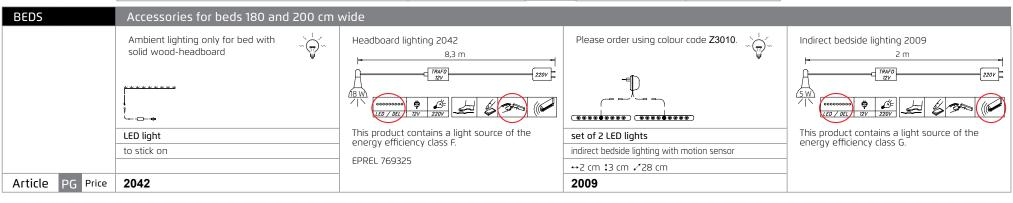
BEDS	Headboard and footboard in solid wood, bar in stainless-steel colour; adjustable fittings for mattress height				
Kopfteil massiv W 180 cm W 200 cm	Inlet depths slatted frame: Upper edge of bed side to lowest support height - max. 20,2 cm (adjustable in 2,5 cm steps upwards)				
	bed	bed	bed	bed	
	headboard matured	headboard matured	headboard matured	headboard matured	
	180x200 ↔187 cm ‡98 cm ∠²215 cm BG 37	180x220 ↔187 cm ‡98 cm ∠ 235 cm BG 39	200x200 ↔207 cm ‡98 cm ∠²215 cm BG 42	200x220 ↔207 cm ‡98 cm ∠ 235 cm BG 44	
Article PG Price	5156	5156	5156	5156	


	set of 2 180x200 BG 37	set of 2 180x220 BG 39	set of 2 200x200 BG 42	set of 2 200x220 BG 44
	set of 2	set of 2	set of 2	set of 2
			ĺ	
	plinth drawer	plinth drawer	plinth drawer	plinth drawer
W 200 cm				
W 200 cm				
W 180 cm				

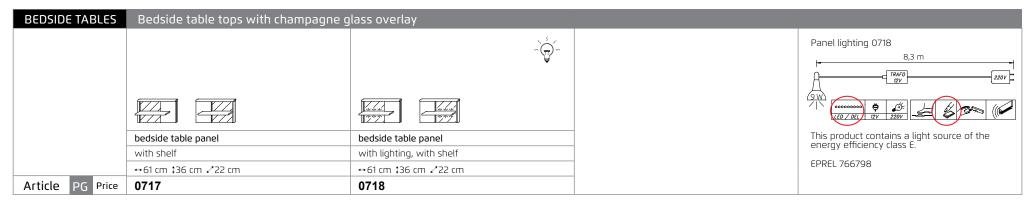
All dimensions approximate in cm



Carcase/Front/Applications	Colour code	PG	Interior colour	Accessories
				See separate list
Natural royal oak, partly solid / App. in champagne colour glass	Z3460	1	Oldenburg beech	Z3010







20-06-22//

rauch BLACK



Carcase/Front/Applications	Colour code	PG	Interior colour	Accessories
				See separate list
Natural royal oak, partly solid / App. in champagne colour glass	Z3460	1	Oldenburg beech	Z3010

MATCHING PIECES	Front and top in solid wood, handles	Front and top in solid wood, handles in stainless-steel colour				
COST CLOSE . LIND OF LOSE . COST						
	chest	chest	chest	chest		
	with 4 drawers	2-door, 2 drawers	1-door, hinged right, 5 drawers	1-door, hinged left, 5 drawers		
	↔61 cm ‡84 cm ∠41 cm	↔121 cm ‡84 cm 🗸41 cm	↔121 cm ‡84 cm .Z41 cm	↔121 cm ‡84 cm 🖍41 cm		
Article PG Price	B350	B356	B348	B349		

MATCHING PIECES	Front and top in solid wood, handles in stainless-steel colour			
COST CLOS C . LANO ON CONTROL				
	chest	chest	chest	
	2-door, 6 drawers	3-door, 3 drawers	4-door, 2 drawers	
	↔181 cm ‡84 cm 🗸41 cm	↔181 cm ‡84 cm 🗸41 cm	↔121 cm ‡144 cm 🗸41 cm	
Article PG Price	B347	B358	B359	

MATCHING PIECES	Doors with glass overlay champagne, Front and top in solid wood, handles in stainless-steel colour				
Doors with push-to- open hardware and Glass overlay					
500 St 100 St 10					
AND ZEMO ONE	chest	chest	chest	chest	
NEW BILLE OF	2-door, 2 glass doors, 2 drawers	1-door, 1 glass door, 5 drawers	1-door, 1 glass door, 5 drawers	2-door, 2 glass doors, 6 drawers	
	↔121 cm ‡84 cm 🗸41 cm	↔121 cm ‡84 cm ∠41 cm	↔121 cm ‡84 cm 🗸41 cm	↔181 cm ‡84 cm 🗸41 cm	
Article PG Price	B396	B398	B399	B392	

All dimensions approximate in cm

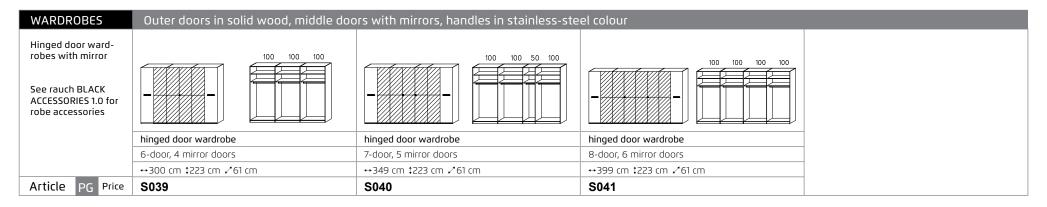




Carcase/Front/Applications	Colour code	PG	Interior colour	Accessories
				See separate list
Natural royal oak, partly solid / App. in champagne colour glass	Z3460	1	Oldenburg beech	Z3010

MATCHING PIECES	Doors with glass overlay champagne, Front and top in solid wood, handles in stainless-steel colour				
Doors with push-to- open hardware and Glass overlay					
Sept Clock					
OFFINEN BITTE DELLE	chest				
	3-door, 3 glass doors, 3 drawers				
	↔181 cm ‡84 cm ∠41 cm				
Article PG Price	B400				

WARDROBES	Outer doors in solid wood, middle doo	ors with mirrors, handles in stainless-ste	el colour	
Hinged door ward- robes with mirror See rauch BLACK ACCESSORIES 1.0 for robe accessories	100 100	100 50 100	100 50 100	100 100 100
	hinged door wardrobe	hinged door wardrobe	hinged door wardrobe	hinged door wardrobe
	4-door, 2 mirror doors	5-door, 1 mirror door	5-door, 3 mirror doors	6-door, 2 mirror doors
	↔200 cm ‡223 cm .⁄61 cm	↔250 cm ‡223 cm .⁄61 cm	↔250 cm ‡223 cm	↔300 cm ‡223 cm .⁄61 cm
Article PG Price	S034	S035	S037	S038



rauch BLACK



Carcase/Front/Applications	Colour code	PG	Interior colour	Accessories
				See separate list
Natural royal oak, partly solid / App. in champagne colour glass	Z3460	1	Oldenburg beech	Z3010

WARDROBES	Outer doors in solid wood, middle doo	Outer doors in solid wood, middle doors with champagne glass overlay, handles stainless-steel colour		
Drehtürenschränke mit Glasauflage See rauch BLACK ACCESSORIES 1.0 for robe accessories	100 100	100 50 100	100 50 100	100 100 100
	hinged door wardrobe	hinged door wardrobe	hinged door wardrobe	hinged door wardrobe
	4-door, 2 glass doors	5-door, 1 glass door	5-door, 3 glass doors	6-door, 2 glass doors
	↔201 cm ‡223 cm .⁄61 cm	↔250 cm ‡223 cm .⁄ 61 cm	↔250 cm ‡223 cm .⁄ 61 cm	↔300 cm ‡223 cm ∠*61 cm
Article PG Price	S364	S369	S365	S370

WARDROBES	Outer doors in solid wood, middle doo	ors with glass overlay, handles in stainles	ss-steel colour	
Hinged door ward- robes with glass overlay See rauch BLACK ACCESSORIES 1.0 for robe accessories	100 100 100	100 100 50 100	100 100 100 100	
	hinged door wardrobe	hinged door wardrobe	hinged door wardrobe	
	6-door, 4 glass doors	7-door, 5 glass doors	8-door, 6 glass doors	
	↔300 cm ‡223 cm .⁄61 cm	↔349 cm ‡223 cm .⁄61 cm	↔399 cm ‡223 cm .⁄61 cm	
Article PG Price	S366	S367	S368	

All dimensions approximate in cm



Carcase/Front/Applications	Colour code	PG	Interior colour	Accessories
				See separate list
Natural royal oak, partly solid / App. in champagne colour glass	Z3460	1	Oldenburg beech	Z3010

WARDROBES	Outer doors and drawers in solid wood, middle doors with mirrors, stainless-steel coloured handles			
Hinged door ward- robes with mirror doors and drawers. See rauch BLACK ACCESSORIES 1.0 for robe accessories	50 100 50	50 100 50 50	50 100 100 50	
	hinged door wardrobe	hinged door wardrobe	hinged door wardrobe	
	4-door, 2 mirror doors, 2 drawers	5-door, 3 mirror doors, 2 drawers	6-door, 4 mirror doors, 4 drawers	
	↔200 cm ‡223 cm .⁄61 cm	↔250 cm ‡223 cm .⁄61 cm	↔300 cm ‡223 cm .⁄61 cm	
Article PG Price	S344	S345	S346	

WARDROBES	Outer doors and drawers in solid woo	d, middle doors with champagne glass c	verlay, stainless-steel coloured handles	
Hinged door ward- robes with glass overlay and drawers See rauch BLACK ACCESSORIES 1.0 for robe accessories	50 100 50	50 100 50 50	50 100 100 50	
	hinged door wardrobe	hinged door wardrobe	hinged door wardrobe	
	4-door, 2 glass doors, 2 drawers	5-door, 3 glass doors, 2 drawers	6-door, 4 glass doors, 4 drawers	
	↔200 cm ‡223 cm .⁄61 cm	↔250 cm ‡223 cm .⁄61 cm	↔300 cm ‡223 cm .⁄61 cm	
Article PG Price	S348	S349	S350	





Carcase/Front/Applications	Colour code	PG	Interior colour	Accessories
				See separate list
Natural royal oak, partly solid / App. in champagne colour glass	Z3460	1	Oldenburg beech	Z3010

Article PG Price	3184	3185	3186	3187	
	↔206 cm ‡226 cm . ₹66 cm	↔256 cm ‡226 cm 1⁄66 cm	↔306 cm ‡226 cm 1/66 cm	↔356 cm ‡226 cm . ₹66 cm	
	for hinged door robe 200cm	for hinged door robe 250cm	for hinged door robe 300cm	for hinged door robe 350cm	
	passepartout	passepartout	passepartout	passepartout	
without lighting					
PASSEPARTOUTS	in carcase colour, measurements = w	in carcase colour, measurements = wardrobe dimensions incl. passepartout frame.			

PASSEPARTOUTS	in carcase colour, measurements = wa	ardrobe dimensions incl. passepartout fr	ame.	
without lighting				
	U U			
	passepartout			
	for hinged door robe 400cm			
	↔406 cm ‡226 cm . ₹66 cm			
Article PG Price	3188			

PASSEPARTOUTS	in carcase colour, measurements = wardrobe dimensions incl. passepartout frame.			
with lighting	<u>`</u>	<u>`</u>	, in the second	Passepartout with lighting art. 3194-3196
	~~~~~~~~~~~~~~~~~~~~~~~~~~~~~~~~~~~~~~	~~~~~~~~~~~~~~~~~~~~~~~~~~~~~~~~~~~~~~		7,3 m
	*****		****	TRAFO 220V
				2(-4.2) (000000000
	passepartout	passepartout	passepartout	This product contains a light source of the energy efficiency class G.
	<u> </u>	· · ·	· · ·	energy emiciency class d.
	for hinged door robe 200cm with lighting	for hinged door robe 250cm with lighting	for hinged door robe 300cm with lighting	
	↔206 cm ‡226 cm .⁄ 66 cm	↔256 cm ‡226 cm 1/66 cm	↔306 cm ‡226 cm 1/66 cm	
Article PG Price	3194	3195	3196	



rauch BLACK

for hinged/sliding door wardrobes Element width 50, 60, 80, 90, 100, 120 cm





Interior colour	Colour code
Oldenburg beech colour	Z3010
Structure grey	Z3011



colour

Structure grey

Supplier: Möbelwerke Mastershausen GmbH

### rauch BLACK

___

for hinged/sliding door wardrobes Element width 50, 60, 80, 90, 100, 120 cm

Interior colour	Colour code	PG
Oldenburg beech colour	Z3010	1
Structure grey	Z3011	1

ACCESSORIES She			Shelves	shelves						
			50	60	80	90	100	120		
			Shelves	Shelves	Shelves	Shelves	Shelves	Shelves		
			for unit width 50cm	for unit width 60cm	for unit width 80cm	for unit width 90cm	for unit width 100cm	for unit width 120 c		
			↔48 cm ‡2,2 cm ∠50 cm	↔58 cm ‡2,2 cm ∠50 cm	↔78 cm ‡2,2 cm ∠*50 cm	↔88 cm ‡2,2 cm ∠50 cm	↔98 cm ‡2,2 cm ∠50 cm	↔117 cm ‡2,2 cm ∠*50 cm		
Article	PG	Price	2055	2056	2057	2170	2058	2059		
Sets of 3	PG	Price	2155	2156	2157	2171	2158	2159		

ACCESSORIES	Clothes rails	Clothes rails					
	50	60	80	90	100	120	
	hanging rail	hanging rail					
	for unit width 50cm	for unit width 60cm	for unit width 80cm	for unit width 90cm	for unit width 100cm	for unit width 120 c	
	↔47 cm ‡3 cm ∠2 cm	↔57 cm ‡3 cm ∠2 cm	↔77 cm ‡3 cm ∠2 cm	↔87 cm ‡3 cm 🗸2 cm	↔97 cm ‡3 cm 🗸2 cm	↔116 cm ‡3 cm 1⁄2 cm	
Article PG Price	2011	2012	2017	2172	2013	2014	

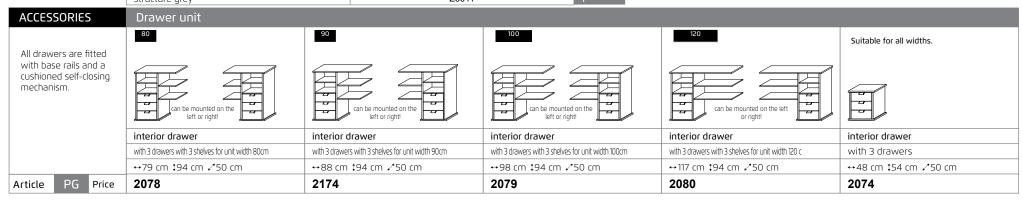
ACCESSORIES	S Drawer unit					
All drawers are fitted with base rails and a	50	60	80	90	Not for sliding door robes W 180 cm.	120
cushioned self-closing mechanism.						
	interior drawer	interior drawer				
	with 3 drawers for unit width 50cm	with 3 drawers for unit width 60cm	with 3 drawers for unit width 80cm	with 3 drawers for unit width 90cm	with 3 drawers for unit width 100cm	with 3 drawers for unit width 120 c
	↔48 cm ‡53 cm ∠*50 cm	↔58 cm ‡53 cm ₹50 cm	↔79 cm ‡53 cm ∠*50 cm	↔88 cm ‡53 cm ∡50 cm	↔98 cm ‡53 cm ∠*50 cm	↔117 cm ‡53 cm ∠50 cm
Article PG Price	2070	2071	2069	2173	2072	2073



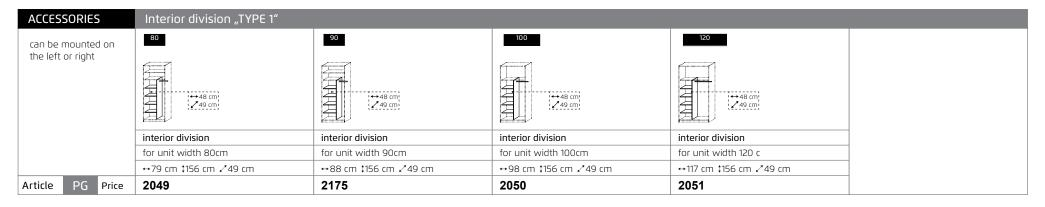
rauch BLACK

for hinged/sliding door wardrobes Element width 80, 90, 100, 120 cm

Interior colour	Colour code	PG
Oldenburg beech colour	Z3010	1
Structure grey	73011	1



ACCESSORIES	Trouser pull-outs	Trouser pull-outs			clothes lift
	80	90	100	120	80 100 120 Max. load: 10 kg
	9 bars	13 bars	13 bars	17 bars	Only suitable for hinged door robes.
	trouser pull-out	trouser pull-out	trouser pull-out	trouser pull-out	clothes lift
	with 1 shelf for unit width 80cm	with 1 shelf for unit width 90cm	with 1 shelf for unit width 100cm	with 1 shelf for unit width 120 c	
	↔79 cm ‡11 cm ∠50 cm	↔88 cm ‡11 cm .⁄250 cm	↔98 cm ‡11 cm ∠750 cm	↔117 cm ‡11 cm ∠50 cm	↔98 cm ‡120 cm .⁄14 cm
Article PG Price	2082	2176	2083	2084	2120



20-06-22//

### rauch BLACK

for hinged/sliding door wardrobes Element width 80, 90, 100, 120 cm



Interior colour		Colour code	PG
Oldenburg beech co	olour	Z3010	1
Structure grey		Z3011	1

ACCESSORIES	Interior division "TYPE 2"			
can be mounted on	80	90	100	120
the left or right	   <del>左</del>	(年3)	任	医引
	interior division	interior division	interior division	interior division
	incl. 4 fabric boxes for unit 80	incl. 4 fabric boxes for unit width 90cm	incl. 4 fabric boxes for unit width 100cm	incl. 4 fabric boxes for unit width 120 c
	↔79 cm ‡156 cm 🖍49 cm	↔88 cm ‡156 cm ∠49 cm	↔98 cm ‡156 cm 1⁄249 cm	↔117 cm ‡156 cm 🗸 49 cm
Article PG Price	2138	2139	2140	2141

ACCESSORIES	Interior division "TYPE 3"		Interior division "TYPE 4"		
	100	120	100	120	
	   医引	   <b>左</b>	   <b>左</b> 引	   <b>左</b> 引	
	interior division	interior division	interior division	interior division	
	3 drawers, 3 Clothes rails, Element width 100	3 drawers, 3 Clothes rails, Element width 120	3 drawers, 3 Shelf, 2 Clothes rails, Width 100	3 drawers, 3 Shelf, 2 Clothes rails, Width 120	
	↔98 cm ‡156 cm .⁄ 49 cm	↔117 cm ‡156 cm ∠49 cm	↔98 cm ‡156 cm 🛂 49 cm	↔117 cm ‡156 cm ∠49 cm	
Article PG Price	2142	2143	2144	2145	

ACCESSORIE	ES	Interior division "TYPE 5"			
can be mounte the left or righ		100	120		
		interior division  3 drawers, 7 Shelf, 1 Clothes rail, Width 100	interior division  3 drawers, 7 Shelf, 1 Clothes rail, Width 120		
		↔98 cm ‡156 cm 1⁄49 cm	↔117 cm ‡156 cm ∠49 cm		
Article PG	Price	2146	2147		



rauch BLACK

for hinged/sliding door wardrobes General

Interior colour	Colour code	PG
Oldenburg beech colour	Z3010	1
Structure grey	Z3011	1

ACCESSORIES				
	Suitable for all widths. for short (split) hinged doors	Suitable for all widths. for long hinged doors	Suitable for all widths. For hinged doors with inlay panel/horizontal handle	
	interior mirror	interior mirror	interior mirror	coat hanger rail
	↔28 cm ‡128 cm ∠1 cm	↔30 cm ‡160 cm ∠1 cm	↔30 cm ‡150 cm ∠1 cm	↔27 cm ‡51 cm ∠7 cm
Article PG Price	2117	2118	2119	2001

ACCESSORIES		Cupboard extras		
	tie rack	trouser holder		interior division
		pull-out		for drawer 120 cm plexiglass
	↔33 cm ‡33 cm	↔25 cm ‡10 cm ∠46 cm		
Article PG Price	0003	0007		2148

ACCESSORIES	Door dampers rauch EASY SLIDE				
EASY SLIDE		Installation not possible on wardrobes with front lighting.	Installation not possible on wardrobes with front lighting.		
SLIDE	1,				
	set of 2 dampers for sliding wardrobes EASY SLIDE	damper for middle door EASY SLIDE	Collision dampers EASY SLIDE		
	of 2-4 door sliding door wardrobes	of 3 door Sliding door wardrobes	of 2 door Sliding door wardrobes		
	↔5 cm ‡2 cm ∠27 cm	↔4 cm ‡2 cm ∠28 cm	↔6 cm ‡11 cm ∠11 cm		
Article PG Price	2182	2183	2180		

20-06-22//

### rauch BLACK

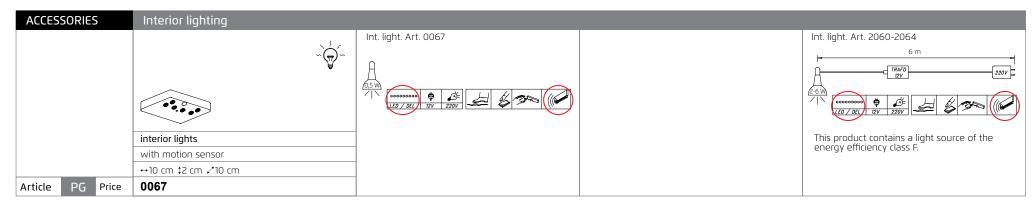
for hinged/sliding door wardrobes General



Interior colour	Colour code	PG
Oldenburg beech colour	Z3010	1
Structure grey	Z3011	1

ACCESSORIES					
for angled elements and corner robes	Not for Casante model!			Only to be mounted in conjunction with a laundry shelf!	
	shelf	1 shelf	1 shelf	hanging rail	utensil rack
	angled	for corner robe 45°	for corner robe 90°	set of 2 for corner robe 90°	for corner robe 45°
	↔45 cm ‡2,2 cm ∠50 cm	↔98 cm ‡2,2 cm ∠*50 cm	↔111 cm ‡2,2 cm 🖍111 cm	↔3 cm ‡85 cm ∠*85 cm	↔34 cm ‡85 cm ∠13 cm
Article PG Price	2052	2053	2054	2018	0008

ACCESSORIES	Interior lighting					
				90 The state of th		120 To me
	interior lights	interior lights	interior lights	interior lights	interior lights	interior lights
	for unit width 50cm  →3 cm ‡2 cm ₹50 cm	for unit width 60cm  →3 cm ‡2 cm ₹60 cm	for unit width 80cm  →3 cm ‡2 cm ∠*80 cm	for unit width 90cm  →3 cm ‡2 cm ₹80 cm	for unit width 100cm  →3 cm ‡2 cm ₹100 cm	for unit width 120 c  ↔3 cm ‡2 cm ∠120 cm
Article PG Price	2060	2062	2063	2178	2061	2064



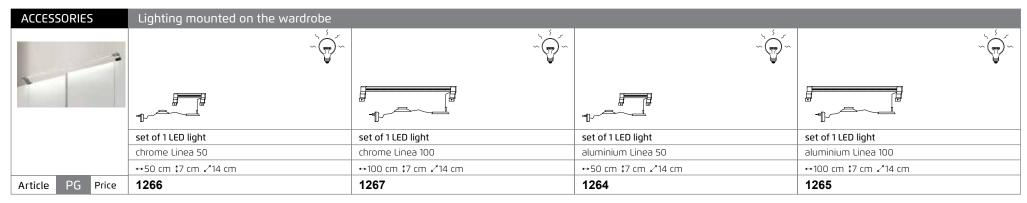


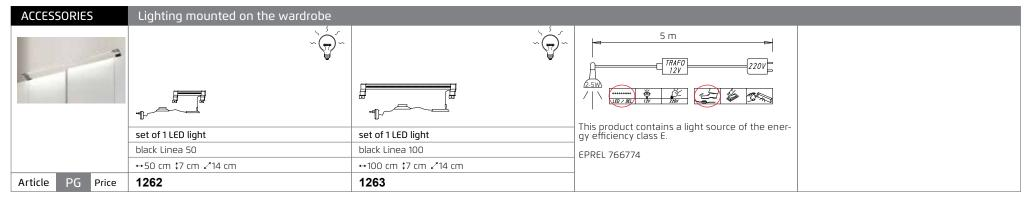
rauch BLACK

for hinged/sliding door wardrobes General

Interior colour	Colour code	PG
Oldenburg beech colour	Z3010	1
Structure grey	Z3011	1

	Structure grey	20011		
ACCESSORIES	Lighting mounted on the wardrobe			
* Note: not suitable for sliding door ward- robes	*	*	*	7.8 m
				2W 2
THE REAL PROPERTY.	set of 1 LED light	set of 2 LED lights	set of 3 LED lights	This product contains a light source of the energy efficiency class G.
	aluminium Carree*	aluminium Carree*	aluminium Carree*	
	↔16 cm ‡4 cm ∠33 cm	↔16 cm ‡4 cm ≠33 cm	↔16 cm ‡4 cm 🛂33 cm	EPREL 766530
Article PG Price	2191	2192	2193	





### rauch BLACK

for beds General



Interior colour	Colour code	PG
Oldenburg beech colour	Z3010	1
Structure arev	73011	1

ACCESSORIES	Suitable for all beds, Width 70 cm			
Clip-on padding is attached to the upper edge of the sides of the bed.				
Faux leather in a choice of basalt or cream.				
	bed edge padding	bed edge padding		
	basalt faux leather	cream faux leather		
	↔7 cm ‡8 cm ∠70 cm	↔7 cm ‡8 cm ∠70 cm		
Article PG Price	9030	9038		

ACCESSORIES	Suitable for all beds, Width 130 cm				
Clip-on padding is attached to the upper edge of the sides of the bed.  Faux leather in a choice of basalt or cream.					
erean	bed edge padding	bed edge padding			
	basalt faux leather	cream faux leather			
	↔7 cm ‡8 cm ∠130 cm	↔7 cm ‡8 cm ∠130 cm			
Article PG Price	9035	9039			

ACCESSORIES	Dampers for drawers		Lighting for beds	
for beds	for single beds	for double beds	~~~~~~~~~~~~~~~~~~~~~~~~~~~~~~~~~~~~~~	2 m
				LED / DEL / 12V 220V
	bed drawer damper	bed drawer damper	set of 2 LED lights	This product contains a light source of the energy efficiency class G.
		set of 2	indirect bedside lighting with motion sensor	
	↔2 cm ‡1 cm ∠15 cm	↔2 cm ‡1 cm ∠15 cm	↔2 cm ‡3 cm ∠*28 cm	
Article PG Price	2201	2200	2009	