ATENA

valid from 01.06.2022 GW-Export UK





Table of contents

Finishes and price groups	Page	3
Product information and planning information	Page	4-7
Wall combinations	Page	8-25
Sideboards and Highboards	Page	26-27
Planning system for individual models		
Lowboards	Page	28-29
Sideboards	Page	30-31
Highboards	Page	32-35
Tall cabinet elements	Page	36-43
Wall-mounted cabinets	Page	44-49
Angled shelves and shelf units	Page	50-51
Shelf system, side panels and shelves	Page	52-53
Shelf wall units	Page	54-57
Accessories (lighting, shelves, etc.)	Page	58-61
Recommendations: Coffee tables and dining collection (tables, benches and chairs)	Page	62

Customer services:

Sales:

You can call us: Mon to Fri 8 a.m. - 5 p.m. Tel. +49 (0)7445 183 0 **Planning information:**

You can call us:

Mon to Fri 8 a.m. - 5 p.m. Tel. +49 (0)7445 183 370

Fax +49 (0)7445 183 399

Website: www.gwinner.de

Finishes

Matt silk lacquer: White,

cream, fango, anthracite

Available on all areas.

Veneers: Honey wild oak,

honey oak timber,

natural planked walnut

For plinths, cover panels and contrasting surfaces, as well as shelf side panels and shelves.

Grained veneers: Grained oak,

grained walnut

Only for contrasting surfaces.

Price groups	Front & carcase	Plinth & cover panel	Contrasting surfaces
PG1	Lacquer	Lacquer	Lacquer or veneer
PG2	Lacquer	Lacquer	Grained veneer
PG3	Lacquer	Veneer	Lacquer or veneer
PG4	Lacquer	Veneer	Grained veneer

Planning information for handles

Handles will be delivered in the stainless steel look for all finishes as standard.

They are also available in anthracite at no extra cost; if required, please state this clearly on the order.

The colour and wood finishes have been specifically created for Gwinner models and can therefore not be found in any standard. Colour samples provide an approximate reproduction and serve only as a guide.

Product information

Atena has been awarded the DGM mark of quality by the German Furniture Quality Association

Country of manufacture: Germany





Materials used:

The carcase and front are made from lacquered or veneered E1 chipboard. The outer sides and shelves are 19-mm thick, the rear panels are 5-mm thick. Cover panels, plinth panels, shelf side panels and shelves are 26-mm thick. Cover panels, plinth panels and contrasting surfaces are also available in veneer depending on the finish.

The drawers are mounted on soft-close, partial-extension Quadro runners, and have been tested 40,000 times.

Doors and glass doors are mounted on nickel-plated, three-way adjusting, fast-assembly metal cup hinges, which have been tested 40,000 times.

Display-unit doors, glass shelves and glass panels are made from clear float glass.

Veneers:

Please note that every piece of precious veneer is unique and can vary widely from one veneer trunk to another by its very nature. Despite our veneer specialists taking the greatest care, variations from brochure illustrations and unit samples cannot be ruled out.



Load-bearing capacity: Lowboard drawers have a load-bearing capacity of 15 kg; all other drawers have a load-bearing capacity of 10 kg when loaded evenly. Wooden shelves have a load-bearing capacity of 15 kg; glass shelves have a load-bearing capacity of 10 kg; additional information relating to load-bearing capacity can be found on the corresponding element.

Home hygiene:

Atena meets the requirements for a healthy home environment, it has been tested for harmful substances in accordance with RAL-GZ 430/1-1.





Care instructions:

Wipe with a dry duster or a slightly damp cloth. Our lacquers are highly resistant to abrasion in accordance with DIN 68861.

Electrics:

All lighting elements and connection cables are VDE-tested.

Energy usage:



Die eingesetzten LED-Beleuchtungen enthalten eine Lichtquelle der Energieeffizienzklasse <F> auf einer Skala von A (höchste Effizienz) bis G (geringste Effizienz).

Die Lichtquellen in den LED-Beleuchtungen sind nicht tauschbar.

Subject to errors, as well as design, colour and material modifications as part of technical progress.

General planning information

Quality features:

Visible front and carcase parts are lacquered; cover panels, plinth panels and contrasting surfaces can – depending on the finish – also be veneered.

The drawers are mounted on soft-close, partial-extension Quadro runners. Soft-close full-extension runners are available at a surcharge.

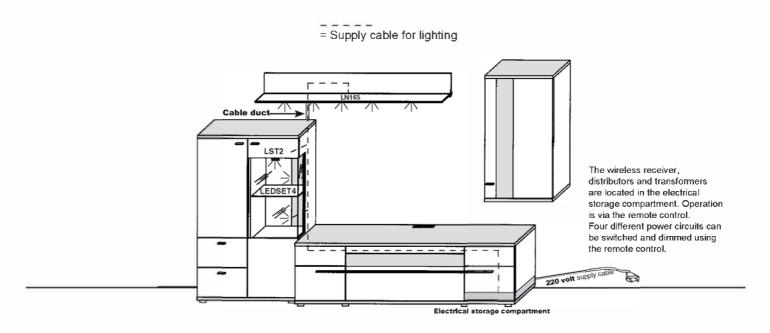
The all-metal clip-on hinges are adjustable in three directions and are soft-closing as standard.

Please note that the timbers used for the veneers are a genuine natural product, for which colour and structural differences, knots and darker growth patterns cannot be ruled out, and cannot therefore be seen as a quality defect. Despite our specialists taking the greatest care, variations from brochure illustrations and unit samples cannot be ruled out. For oak timber, timbers with cracks and knots are purposely chosen and filled to be darker. Only this time-consuming process gives the timber surfaces their natural character. We would like to expressly state that these growth and processing characteristics are desired features on the Atena, and cannot therefore be seen as a quality defect.

Electrical installation: The following drawing offers a schematic view of the electrical installation positions and routing. The illustrations of the wiring, lighting and electrical storage compartment are only symbolic and are not to scale. Except for the cable duct, the wiring shown is on the rear of the elements.

> A white, paintable cable duct is supplied to optimise the cable routing between the lowboard and wall units or shelves. The cable duct can be glued or screwed to the wall. Depending on the cable cross-section, one to three cables can be laid in the duct.

Lighting example for AT2 wall combination

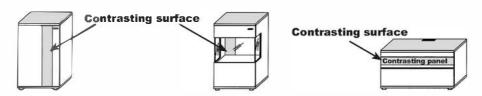


General planning information

Cover panels:

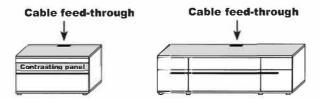
In either depth, these can be planned individually or across several elements, the maximum length of the cover panels is 260 cm.

Contrasting surfaces: Areas on the front or display-unit rear panel that are different in colour or material. Available in lacquer, veneer or grained veneer.



Handles and cable feed-throughs:

Both are supplied in the stainless steel look as standard; also available in the anthracite finish – if required, simply state this clearly on your order. The colour of the handles and cable feed-throughs always match.



The cable feed-through has a flap and a sealing brush to guide cables easily.

Elements that feature this symbol in the illustrations have a cable feed-through as standard. If this is not required, please note this clearly on your order.

Reductions:

Width reductions are possible on elements with closed door or drawer fronts, the surcharge is calculated at 30% of the element price.

Width can be shortened.





As an exception, lowboards with contrasting panels or continuous handles cannot be shortened.



Depth reductions are only possible on elements with closed door fronts, the surcharge is calculated at 30% of the element price.

Depth can be shortened.

Depth cannot be shortened.







Two-way reductions: Should an element be shortened in depth and width, the surcharge is calculated at 50% of the element price.

Shelf reductions are possible, both in terms of length and height, at no extra cost; however, depth reductions are not possible for construction reasons.

Drilled holes are possible in a line on cabinets. The surcharge per element is It is not possible to drill holes in a line on shelf side panels.

If you are unable to meet your planning requirements using standard elements, please get in touch. We will try to find a solution.

Planning and ordering information

Atena can be configured in any way using the planning programme

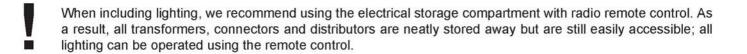


Only the current type list applies for price, dimensions and design information.

Have you included everything in your plan?

The following information is required for the Atena:

- The lacquer colour for front and carcase
- The lacquer colour or veneered finish for plinth and cover panels
- The lacquer colour or veneered finish for side panels and shelves
- The lacquer colour, veneer or grained veneer finish for the contrasting surfaces
- The handle finish
- Positioning sequence or sketch for freely designed configurations
- Accessories and lights if required
- Send orders via e-mail to: auftrag@gwinner.de

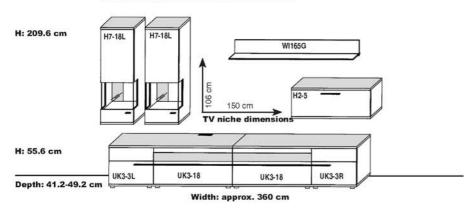


Please note that the delivery time may be extended if an order is unclear or incomplete. Please ensure you provide all details when placing your order to enable us to process your order quickly and correctly.

Recommended accessories:

Dimensions in cm directly beside the corresponding picture.

Combination with contrast



Order no. AT1 (as shown)

PG₁

PG 2

PG 3

PG 4

Lighting 2 LED spotlights for display units LST2 LEDSET2 2 LED lights for contrasting panels LN165 1 LED light for angled shelf FKS4-30 1 remote control with transformer 30 watt LES60K 1 electrical storage compartment General accessories 1 IR repeater IRST 2 full-extension runners for lowboard VZ400 1-2 drawer organisers EK2-105

each

each

LST2

LN165

FKS4-30

LES60K

IRST

RW2-45

EK2-105

For article descriptions and information about energy classes, see Accessories on p. 58-61

Recommended accessories:

2 LED spotlights for display units

1 remote control with transformer

1 electrical storage compartment

2 display-unit rear panels in veneer

1 LED light for angled shelf

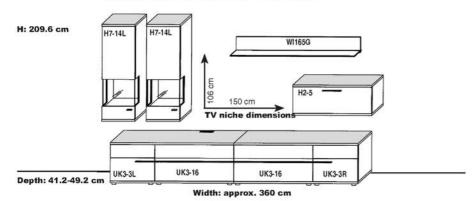
General accessories

1-2 drawer organisers

Lighting

30 watt

Combination without contrast



PG₁

AT101-SV (mirror-image)

AT1-SV (mirror-image)

Order no. AT101 (as shown)

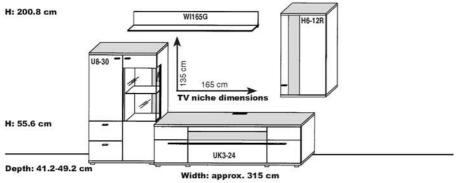
PG 2

PG 3 PG 4

For article descriptions and information about energy classes, see Accessories on p. 58-61

2 full-extension runners for lowboard VZ400

Combination with contrast



Order no. AT2 (as shown) AT2-SV (mirror-image)

PG₁

PG 2

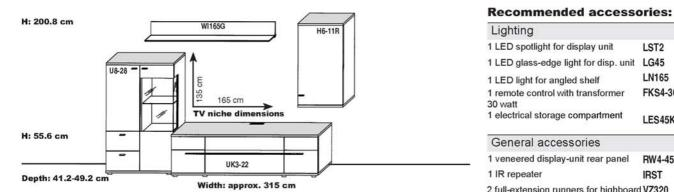
PG 3

PG 4

Recommended accessories: each Lighting 1 LED spotlight for display unit LST2 1 LED light for contrasting panels LEDSET4 LN165 1 LED light for angled shelf 1 remote control with transformer FKS4-30 1 electrical storage compartment LES45K General accessories 1 IR repeater 2 full-extension runners for highboard VZ320 1 full-extension runner for lowboard VZ400 1 drawer organiser EK2-105

For article descriptions and information about energy classes, see Accessories on p. 58-61

Combination without contrast



Order no. AT102 (as shown)

AT102-SV (mirror-image)

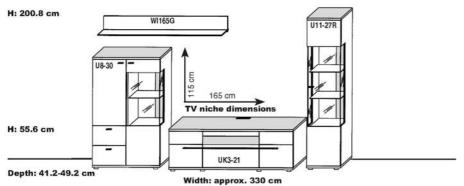
PG₁ PG 2 PG 3

PG 4

Lighting		
1 LED spotlight for display unit	LST2	
1 LED glass-edge light for disp. unit	LG45	
1 LED light for angled shelf	LN165	
1 remote control with transformer 30 watt	FKS4-30	
1 electrical storage compartment	LES45K	
General accessories		
1 veneered display-unit rear panel	RW4-45	
1 IR repeater	IRST	
2 full-extension runners for highboard	d VZ320	
1 full-extension runner for lowboard	VZ400	
1 drawer organiser	EK2-105	

see Accessories on p. 58-61

Combination with contrast



Order no. AT3 (as shown)

AT3-SV (mirror-image)

PG₁ PG 2

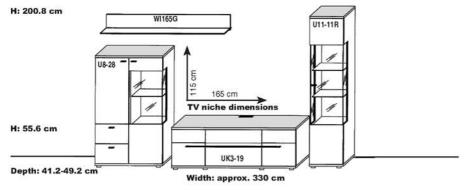
PG 4

PG 3

Recommended accessories: each Lighting 2 LED spotlights for display units LST2 1 LED light for contrasting panels LEDSET6 1 LED light for contrasting panels LEDSET4 1 LED light for angled shelf LN165 FKS4-30 1 remote control with transformer 30 watt 1 electrical storage compartment LES45K General accessories 1 IR repeater IRST 2 full-extension runners for highboard VZ320 1 full-extension runner for lowboard VZ400 1 drawer organiser EK2-75

For article descriptions and information about energy classes, see Accessories on p. 58-61

Combination without contrast



Order no.

AT103 (as shown)

PG₁ PG 2 PG 3

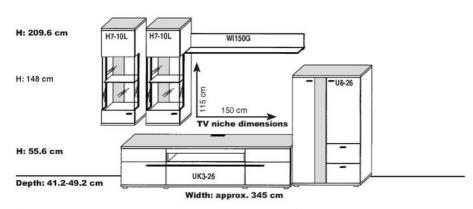
PG 4

AT103-SV (mirror-image)

Lighting		
2 LED spotlights for display units	LST2	
3 LED glass-edge lights for disp. unit	s LG45	
1 LED light for angled shelf	LN165	
1 remote control with transformer 30 watt	FKS4-30	
1 electrical storage compartment	LES45K	
General accessories		
1 veneered display-unit rear panel	RW4-45	
1 veneered display-unit rear panel	RW6-45	
1 IR repeater	IRST	
2 full-extension runners for highboar	dVZ320	
1 full-extension runner for lowboard	VZ400	
1 drawer organiser	EK2-75	

information about energy classes, see Accessories on p. 58-61

Combination with contrast



Order no. AT4 (as shown)

AT4-SV (mirror-image)

PG₁

PG 2

PG 3

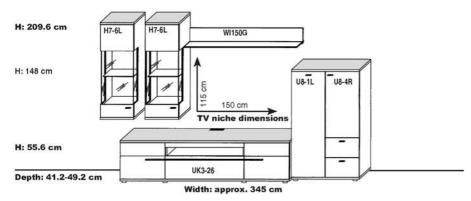
PG 4



see Accessories on p. 58-61

Recommended accessories:

Combination without contrast



Order no. AT104 (as shown) AT104-SV (mirror-image)

PG₁

PG 2

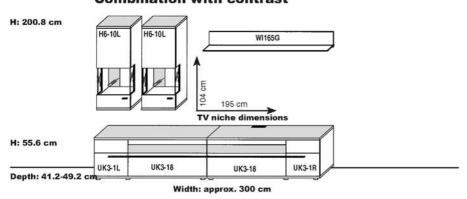
PG 3

PG 4

Lighting 2 LED spotlights for display units 2 LED glass-edge lights for disp. units LG45 LN150 1 LED light for angled shelf 1 LED light for TV niche LN105 1 remote control with transformer FKS4-30 30 watt 1 electrical storage compartment LES60K General accessories 2 display-unit rear panels in veneer RW4-45 2 full-extension runners for highboard VZ320 1 full-extension runner for lowboard VZ400 1 drawer organiser For article descriptions and information about energy classes, see Accessories on p. 58-61

each

Combination with contrast



AT5-SV (mirror-image)

Order no. AT5 (as shown)

PG₁

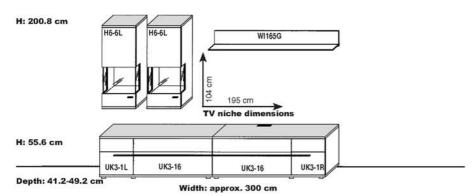
PG 4

PG 2 PG 3

Recommended accessories: each Lighting 2 LED spotlights for display units LST2 2 LED lights for contrasting panels LEDSET2 LN165 1 LED light for angled shelf 1 remote control with transformer FKS4-30 30 watt 1 electrical storage compartment LES45K General accessories 1 IR repeater 2 full-extension runners for lowboard VZ400 1-2 drawer organisers EK2-105

For article descriptions and information about energy classes, see Accessories on p. 58-61

Combination without contrast



AT105-SV (mirror-image)

AT6-SV (mirror-image)

AT106-SV (mirror-image)

Order no. AT105 (as shown)

PG₁

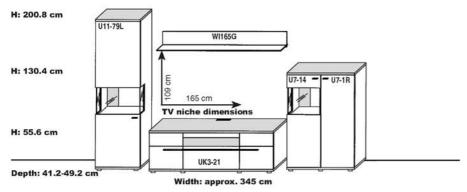
PG 2 PG 3

PG 4

Recommended accesso	ories:	each
Lighting		
2 LED spotlights for display units	LST2	
1 LED light for angled shelf	LN165	
1 remote control with transformer 30 watt	FKS4-30	
1 electrical storage compartment	LES45K	
General accessories		
2 display-unit rear panels in veneer	RW2-45	
1 IR repeater	IRST	
2 full-extension runners for lowboard	VZ400	
1-2 drawer organisers	EK2-105	

For article descriptions and information about energy classes, see Accessories on p. 58-61

Combination with contrast



Order no. AT6 (as shown)

PG₁

PG 2

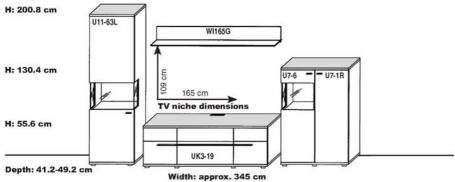
PG 4

PG 3

Recommended access	ories:	each
Lighting		
2 LED spotlights for display units	LST2	
2 LED lights for contrasting panels	LEDSET2	
1 LED light for angled shelf	LN165	
1 remote control with transformer 30 watt	FKS4-30	
1 electrical storage compartment	LES45K	
General accessories		
1 IR repeater	IRST	
1 full-extension runner for lowboard	VZ400	
1 drawer organiser	EK2-75	

information about energy classes, see Accessories on p. 58-61

Combination without contrast



Order no.

AT106 (as shown)

PG₁

PG 2

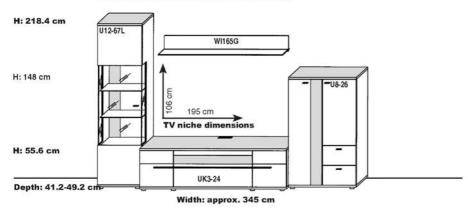
PG 3

PG 4

Recommended accessories: Lighting 2 LED spotlights for display units LST2 1 LED light for angled shelf LN165 1 remote control with transformer FKS4-30 1 electrical storage compartment LES45K General accessories 1 veneered display-unit rear panel RW2-60 1 veneered display-unit rear panel RW2-45 1 IR repeater IRST 1 full-extension runner for lowboard VZ400 1 drawer organiser EK2-75

For article descriptions and information about energy classes, see Accessories on p. 58-61

Combination with contrast



Order no. AT7 (as shown)

PG₁

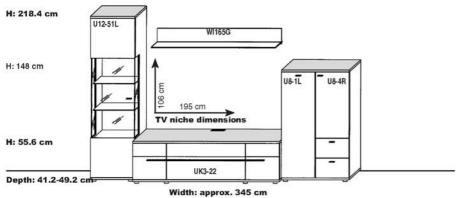
PG 2 PG 3 PG 4

AT7-SV (mirror-image)

Recommended accessories: each Lighting 1 LED spotlight for display unit LST2 1 LED light for contrasting panel LEDSET6 LN165 1 LED light for angled shelf 1 remote control with transformer FKS4-30 30 watt 1 electrical storage compartment LES45K General accessories 1 IR repeater IRST 2 full-extension runners for highboardVZ320 1 full-extension runner for lowboard VZ400 1 drawer organiser EK2-105

For article descriptions and information about energy classes, see Accessories on p. 58-61

Combination without contrast



Order no. AT107 (as shown)

AT8 (as shown)

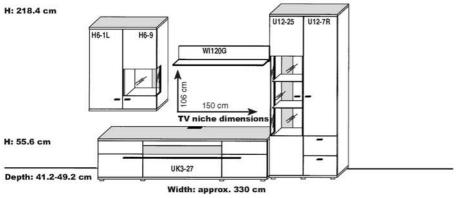
AT8-SV (mirror-image)

AT107-SV (mirror-image)

Recommended accessories: Lighting 1 LED spotlight for display unit LST2 2 LED glass-edge lights for disp.units LG60 LN165 1 LED light for angled shelf 1 remote control with transformer FKS4-30 1 electrical storage compartment LES45K General accessories 1 veneered display-unit rear panel RW6-60 1 IR repeater IRST 2 full-extension runners for highboard VZ320 1 full-extension runner for lowboard VZ400 1 drawer organiser EK2-105

For article descriptions and information about energy classes, see Accessories on p. 58-61

Combination with contrast



Order no.

PG₁

PG 2

PG 3

PG 4

PG₁ PG 2

PG 3

PG 4

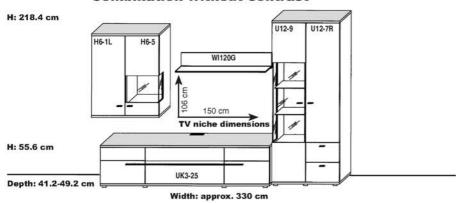
Lighting		
2 LED spotlights for display units	LST2	
1 LED light for contrasting panels	LEDSET2	
1 LED light for contrasting panels	LEDSET6	
1 LED light for angled shelf	LN120	
1 remote control with transformer 30 watt	FKS4-30	
1 electrical storage compartment	LES60K	
General accessories		
1 IR repeater	IRST	
2 full-extension runners for highboar	dVZ320	
1 full-extension runner for lowboard	VZ400	
1 drawer organiser	EK2-105	

information about energy classes, see Accessories on p. 58-61

Recommended accessories:

Dimensions in cm directly beside the corresponding picture.

Combination without contrast



Order no. AT108 (as shown) PG₁

AT108-SV (mirror-image)

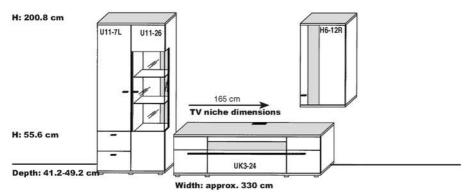
PG 2

PG 3

PG 4

Lighting 2 LED spotlights for display units 2 LED glass-edge lights for disp. unitsLG45 LN120 1 LED light for angled shelf 1 remote control with transformer FKS4-30 1 electrical storage compartment LES60K General accessories 1 veneered display-unit rear panel RW2-45 1 veneered display-unit rear panel RW6-45 1 IR repeater IRST 2 full-extension runners for highboardVZ320 1 full-extension runner for lowboard VZ400 1 drawer organiser EK2-105 For article descriptions and information about energy classes, see Accessories on p. 58-61

Combination with contrast



Order no. AT9 (as shown)

PG₁ PG 2

PG 3 PG 4

AT9-SV (mirror-image)

Recommended accessories: Lighting

each

Ligitung	
1 LED spotlight for display unit	LST2
1 LED light for contrasting panel	LEDSET6
1 remote control with transformer	FKS4-30
30 watt	

1 electrical storage compartment

LES45K

General accessories

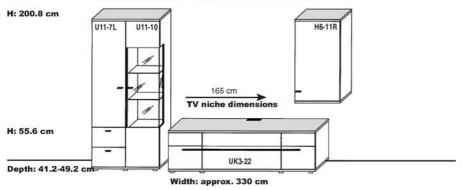
1 IR repeater

2 full-extension runners for highboard VZ320

1 full-extension runner for lowboard VZ400 EK2-105 1 drawer organiser

For article descriptions and information about energy classes, see Accessories on p. 58-61

Combination without contrast



AT109 (as shown) Order no.

AT109-SV (mirror-image)

PG₁ PG 2

PG 3

PG 4

Recommended accessories: Lighting

1 LED spotlight for display unit LST2 2 LED glass-edge lights for disp. units LG45 FKS4-30 1 remote control with transformer 30 watt 1 electrical storage compartment LES45K

General accessories

1 veneered display-unit rear panel **RW6-45** 1 IR repeater IRST 2 full-extension runners for highboard VZ320

1 full-extension runner for lowboard VZ400 1 drawer organiser EK2-105

For article descriptions and information about energy classes, see Accessories on p. 58-61

2 LED spotlights for display units

1 LED light for angled shelf 1 remote control with transformer

Lighting

Recommended accessories:

2 LED glass-edge lights for disp. units LG45

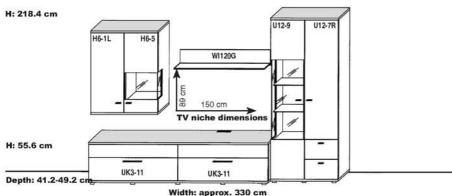
each

LN120

FKS4-30

Dimensions in cm directly beside the corresponding picture.

Combination without contrast



Order no. AT10 (as shown)

PG 1

AT10-SV (mirror-image)

PG 2

PG 3

PG 4

PG₁

PG 2 PG 3 PG 4 30 watt
1 electrical storage compartment
LES45K

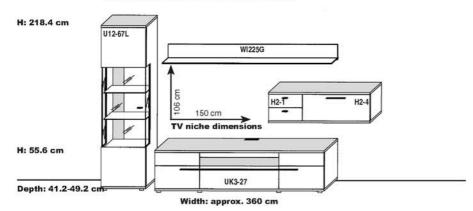
General accessories
1 veneered display-unit rear panel
1 veneered display-unit rear panel
RW2-45
1 IR repeater
1 IRST
2 full-extension runners for highboardVZ320
4 full-extension runners for lowboard
1-4 drawer organisers

LES45K

RW2-45
IRST
2 full-extension runners for highboardVZ320
4 full-extension runners for lowboard
EK2-60

For article descriptions and information about energy classes, see Accessories on p. 58-61

Combination with contrast



Order no. AT11 (as shown)

AT111 (as shown)

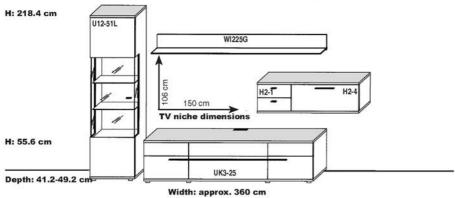
AT11-SV (mirror-image)

AT111-SV(mirror-image)

Recommended accessories: each Lighting 1 LED spotlight for display unit LST2 1 LED light for contrasting panel LEDSET6 LN225 1 LED light for angled shelf 1 remote control with transformer FKS4-30 30 watt 1 electrical storage compartment LES60K General accessories 1 IR repeater IRST 1 full-extension runner for lowboard VZ400 1 drawer organiser EK2-105

For article descriptions and information about energy classes, see Accessories on p. 58-61

Combination without contrast



PG₁

Order no.

PG 2

PG 3

PG 4

Recommended accessories: each Lighting 1 LED spotlight for display unit 2 LED glass-edge lights for disp.units LG60 LN225 1 LED light for angled shelf 1 remote control with transformer FKS4-30 30 watt 1 electrical storage compartment LES60K General accessories 1 veneered display-unit rear panel RW6-60 1 full-extension runner for lowboard VZ400 1 drawer organiser EK2-105

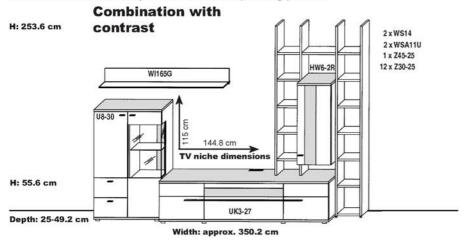
For article descriptions and information about energy classes, see Accessories on p. 58-61

Wall combinations

Prices excluding lighting and accessories

Recommended accessories:

Dimensions in cm directly beside the corresponding picture.



Order no. AT20 (as shown) PG₁

PG 2 PG 3

AT20-SV (mirror-image)

Lighting 1 LED spotlight for display unit LST2 1 LED light for contrasting panels LEDSET4 LN165 1 LED light for angled shelf LSZ1 LED spotlight for shelves 1 remote control with transformer FKS4-30 LES60K 1 electrical storage compartment General accessories 1 IR repeater IRST 2 full-extension runners for highboard VZ320 1 full-extension runner for lowboard VZ400 1 drawer organiser EK2-105

For article descriptions and information about energy classes, see Accessories on p. 58-61

Surcharge for shelf in veneer

Recommended accessories:

1 LED spotlight for display unit

1 LED light for angled shelf LED spotlight for shelves

1 LED glass-edge light for disp. unit

1 remote control with transformer

1 electrical storage compartment

General accessories

Lighting

30 watt

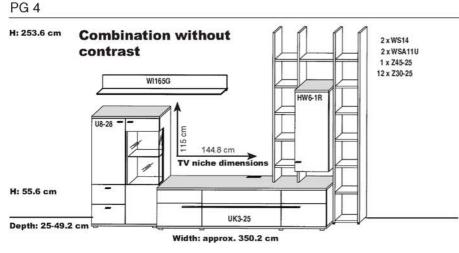
each

LG45 LN165

LSZ1

FKS4-30

LES60K



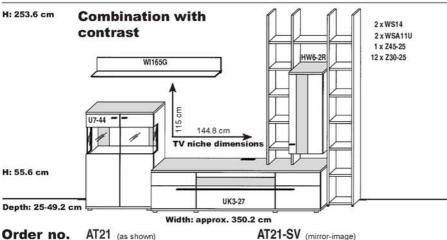
Order no. AT120 (as shown)

PG₁ PG 2 PG 3 PG 4

AT120-SV (mirror-image)

1 veneered display-unit rear panel RW4-45 2 full-extension runners for highboard VZ320 1 full-extension runner for lowboard VZ400 1 drawer organiser EK2-105 For article descriptions and information about energy classes, see Accessories on p. 58-61

Surcharge for shelf in veneer



PG₁ PG 2

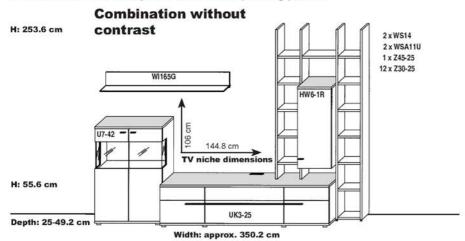
PG 3

PG 4

Recommended access	ories:	each
Lighting		
2 LED spotlights for display unit	LST2	
2 LED lights for contrasting panels	LEDSET2	
1 LED light for angled shelf	LN165	
LED spotlight for shelves	LSZ1	
1 remote control with transformer 30 watt	FKS4-30	
1 electrical storage compartment	LES60K	
General accessories		
1 IR repeater	IRST	
1 full-extension runner for lowboard	VZ400	
1 drawer organiser	EK2-105	

For article descriptions and information about energy classes, see Accessories on p. 58-61

Surcharge for shelf in veneer



Recommended accessories: each Lighting 2 LED spotlights for display unit LST2 1 LED light for angled shelf LN165 LED spotlight for shelves LSZ1 FKS4-30 1 remote control with transformer 30 watt 1 electrical storage compartment LES60K General accessories 1 veneered display-unit rear panel **RWO2-90** 1 IR repeater IRST 1 full-extension runner for lowboard VZ400 1 drawer organiser EK2-105

For article descriptions and information about energy classes, see Accessories on p. 58-61

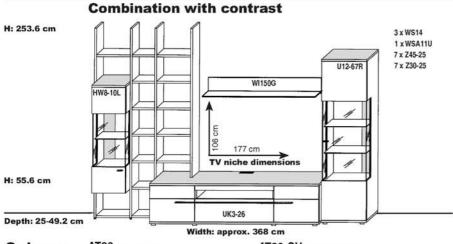
Surcharge for shelf in veneer

Order no. AT121 (as shown)

PG₁ PG 2

PG₃

PG 4



Order no. AT23 (as shown)

PG₁

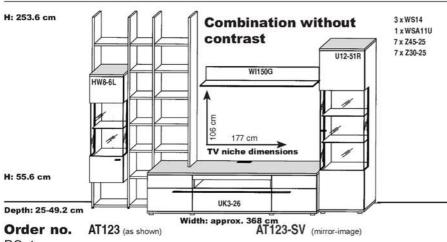
AT23-SV (mirror-image)

AT121-SV (mirror-image)

Recommended accessories: each Lighting 2 LED spotlights for display units LST2 1 LED light for contrasting panels LEDSET4 1 LED light for contrasting panels LEDSET6 1 LED light for angled shelf LN150 1 LED light for TV niche LN105 LED spotlight for shelves LSZ1 1 remote control with transformer FKS4-60 1 electrical storage compartment LES60K General accessories 1 full-extension runner for lowboard VZ400 1 drawer organiser

For article descriptions and information about energy classes, see Accessories on p. 58-61

Surcharge for shelf in veneer



PG₁ PG 2

PG 2

PG 3

PG 4

PG 3

PG 4

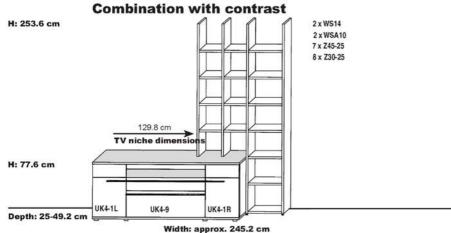
Recommended access	ories:	each
Lighting		
2 LED spotlights for display units	LST2	
1 LED glass-edge light for disp. unit	LG45	
2 LED glass-edge lights for disp. unit	sLG60	
1 LED light for angled shelf	LN150	
1 LED light for TV niche	LN105	
LED spotlight for shelves	LSZ1	
1 remote control with transformer 60 watt	FKS4-60	
1 electrical storage compartment	LES60K	
General accessories		
1 veneered display-unit rear panel	RW4-45	
1 veneered display-unit rear panel	RW6-60	
1 full-extension runner for lowboard	VZ400	
1 drawer organiser	EK2-105	

Surcharge for shelf in veneer

Wall combinations

Prices excluding lighting and accessories

Dimensions in cm directly beside the corresponding picture.



Recommended accessories: each Liahtina LED spotlight for shelves LSZ1 FKS4-30 1 remote control with transformer 30 watt 1 electrical storage compartment LES45K General accessories

1 IR repeater IRST 2 full-extension runners for lowboard VZ400 1-2 drawer organisers EK2-105

For article descriptions and information about energy classes, see Accessories on p. 58-61

Surcharge for shelf in veneer

Recommended accessories:

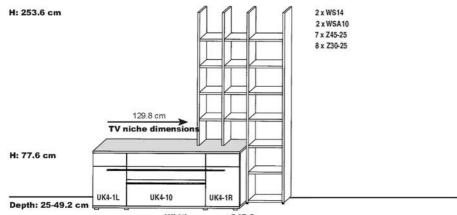
Order no. AT24 (as shown)

PG₁ PG 2

PG 3

PG 4

Combination without contrast



Width: approx. 245.2 cm

Order no. AT124 (as shown)

PG₁

AT124-SV (mirror-image)

AT24-SV (mirror-image)

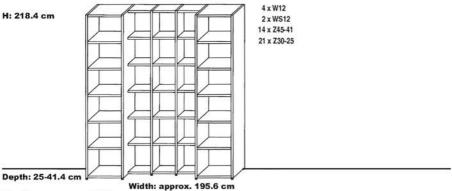
Lighting LED spotlight for shelves LSZ1 FKS4-30 1 remote control with transformer 1 electrical storage compartment LES45K General accessories 1 IR repeater

each

1-2 drawer organisers For article descriptions and information about energy classes, see Accessories on p. 58-61

2 full-extension runners for lowboard VZ400

Surcharge for shelf in veneer



Order no. **AT26**

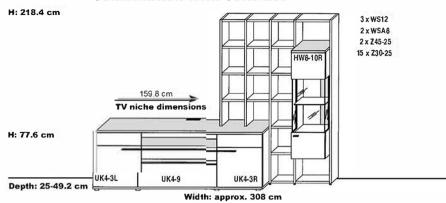
PG₁

PG 2 PG₃ PG 4

PG 2

PG 3

Combination with contrast



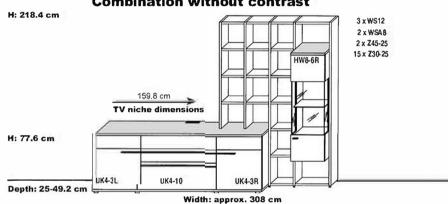
Order no. AT28 (as shown)

AT28-SV (mirror-image)

PG₁ PG 2 PG 3

PG 4





Order no. AT128 (as shown)

PG 1

PG₂

PG 3 PG 4

AT128-SV (mirror-image)

Recommended accessories: each Lighting 1 LED spotlight for display unit LST2 1 LED light for contrasting panels LEDSET4 LED spotlight for shelves LSZ1 1 remote control with transformer FKS4-30 30 watt 1 electrical storage compartment LES60K General accessories 1 IR repeater IRST 2 full-extension runners for lowboard VZ400 1-2 drawer organisers FK2-105

For article descriptions and information about energy classes, see Accessories on p. 58-61

Surcharge for shelf in veneer

Recommended accessories:

Lighting 1 LED spotlight for display unit 1 LED glass-edge light for disp. unit LG45 LED spotlight for shelves LSZ1 1 remote control with transformer FKS4-30 30 watt LES60K 1 electrical storage compartment General accessories 1 veneered display-unit rear panel RW4-45 IRST 2 full-extension runners for lowboard VZ400 1-2 drawer organisers EK2-105 For article descriptions and information about energy classes,

each

see Accessories on p. 58-61

Surcharge for shelf in veneer

Combination without contrast 6 x W14 H: 253.6 cm 1x WA11U 15xZ45-41 H: 218.4 cm 3xZ150-41(shortened) 2 x ES2-41 U12-36R U12-36L U12-36L 147.4 cm TV niche dimensions HW2-1 H: 55.6 cm Depth: 41.2-49.2 cm Width: approx. 391 cm Order no. AT60 (as shown) AT60-SV (mirror-image)

PG 1

PG 2

PG 3

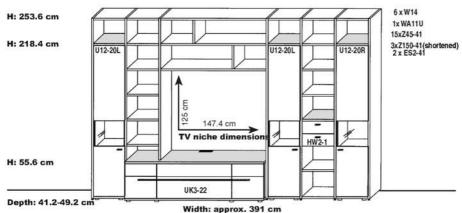
PG 4

Recommended accessories: Lighting 3 LED spotlights for display units LST2 3 LED light for contrasting panels LEDSET2 LSZ1 LED spotlight for shelves 1 remote control with transformer FKS4-30 LES45K 1 electrical storage compartment General accessories 1 IR repeater **IRST** 2 full-ext. runners for the wall unit VZ320 **VZ400** 1 full-ext. runner for lowboard 1 drawer organiser EK2-105

For article descriptions and information about energy classes, see Accessories on p. 58-61

Surcharge for shelf in veneer

Combination without contrast



Order no. AT160 (as shown)

AT160-SV (mirror-image)

PG₁ PG 2

PG₃

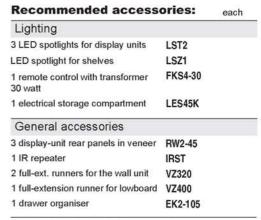
PG 4

PG₁

PG 2

PG 3

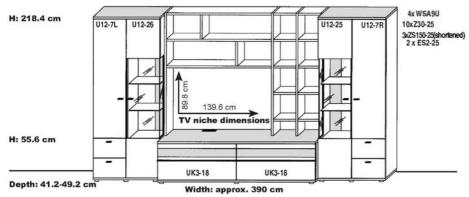
PG 4



For article descriptions and information about energy classes, see Accessories on p. 58-61

Surcharge for shelf in veneer

Combination with contrast



Order no. AT61 (as shown)

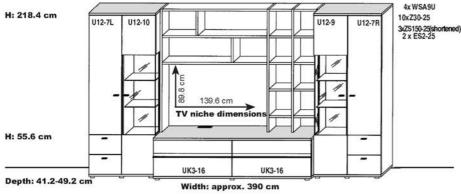
AT61-SV (mirror-image)

Recommended accessories: each Lighting 2 LED spotlights for display units LST2 2 LED lights for contrasting LEDSET6 panels LED spotlight for shelves LSZ1 1 remote control with transformer FKS4-60 1 electrical storage compartment LES45 General accessories 1 IR repeater IRST 4 full-ext. runners for the cabinets VZ320 2 full-ext. runners for lowboard VZ400 EK2-105 1-2 drawer organisers

For article descriptions and information about energy classes, see Accessories on p. 58-61

Surcharge for shelf in veneer

Combination without contrast



AT161 (as shown) Order no.

AT161-SV (mirror-image)

PG₁ PG 2

PG 3

PG 4

Lighting		
2 LED spotlights for display units	LST2	
4 LED glass-edge lights for disp. units	LG45	
LED spotlight for shelves	LSZ1	
1 remote control with transformer 60 watt	FKS4-60	
1 electrical storage compartment	LES45	
General accessories		
2 display-unit rear panels in veneer	RW6-45	
1 IR repeater	IRST	
4 full-ext. runners for the cabinets	VZ320	
2 full-extension runners for lowboard	VZ400	
1-2 drawer organisers	EK2-105	

Surcharge for shelf in veneer

Lighting

60 watt

1 IR repeater

LED spotlight for shelves

1 remote control with transformer

1 electrical storage compartment

4 full-ext, runners for the cabinets

General accessories 2 display-unit rear panels in veneer

1-2 drawer organisers

Recommended accessories:

4 LED glass-edge lights for disp. units LG45

each

LST2

LSZ1 FKS4-60

LES45

RW6-45

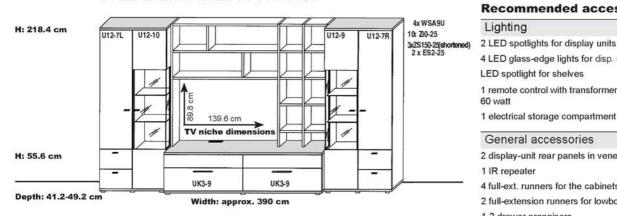
IRST

VZ320

EK2-105

Dimensions in cm directly beside the corresponding picture.

Combination without contrast



Order no. AT62 (as shown)

AT62-SV (mirror-image)

PG₁

PG 2

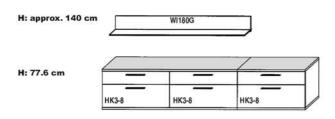
PG 3

PG 4

Surcharge for shelf in veneer

2 full-extension runners for lowboard VZ400

Combination without contrast



Depth: 49.2 cm

Width: approx. 270 cm

Order no.

AT91 (as shown)

AT91-SV (mirror-image)

PG₁ PG 2

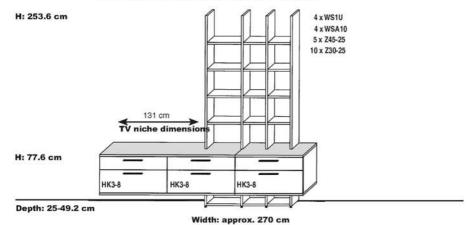
PG₃

PG 4

Recommended accessories: each Lighting 1 LED light for angled shelf LN180 1 LED light below wall unit LN180 1 LED light below wall unit LN90 1 remote control with transformer FKS4-30 30 watt General accessories 6 full-ext. runners for the wall unit VZ400 1-3 drawer organisers EK1-90 1-3 drawer organisers EK2-90

For article descriptions and information about energy classes, see Accessories on p. 58-61

Combination without contrast



Order no.

AT92 (as shown)

AT92-SV (mirror-image)

PG₁

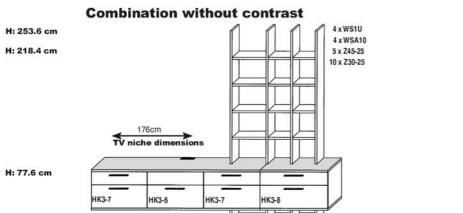
Recommended accessories: each Lighting LED spotlight for shelves LSZ1 1 LED light below wall unit LN180 1 LED light below wall unit LN90 FKS4-30 1 remote control with transformer 30 watt General accessories V7400 6 full-ext. runners for the wall unit EK1-90 1-3 drawer organisers EK2-90 1-3 drawer organisers

For article descriptions and information about energy classes, see Accessories on p. 58-61

Surcharge for shelf in veneer

PG 2

PG 3 PG 4



Width: approx. 315 cm

Depth: 25-49.2 cm

PG₁ PG 2

PG₃ PG 4

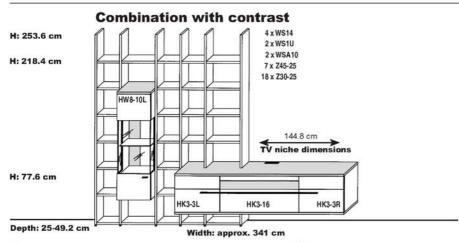
Order no. AT93 (as shown)

AT93-SV (mirror-image)

Recommended accessories: each Lighting LED spotlight for shelves LSZ1 1 LED light below wall unit LN225 1 LED light below wall unit LN90 1 remote control with transformer FKS4-30 30 watt General accessories 1 IR repeater IRST 7 full-ext. runners for the wall unit VZ400 1-2 drawer organisers EK1-75 1-2 drawer organisers EK2-75

For article descriptions and information about energy classes, see Accessories on p. 58-61

Surcharge for shelf in veneer



Order no. PG₁

PG 2

PG 3 PG 4

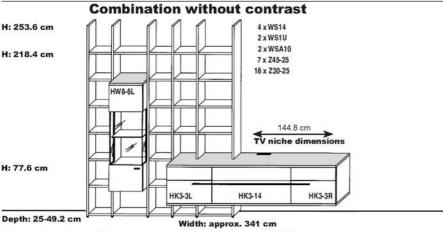
AT94 (as shown)

AT94-SV (mirror-image)

Recommended accessories: each Lighting 1 LED spotlight for display unit LST2 1 LED light for contrasting panels LEDSET4 LED spotlight for shelves LSZ1 FKS4-30 1 remote control with transformer 1 electrical storage compartment LES60K General accessories 1 full-ext. runner for the wall unit V7400 EK2-105 1 drawer organiser

For article descriptions and information about energy classes, see Accessories on p. 58-61

Surcharge for shelf in veneer



PG 4

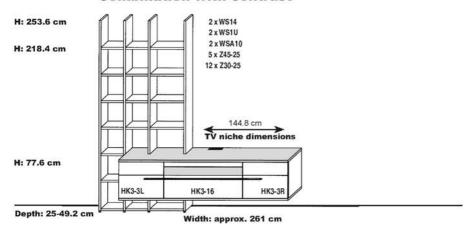
H: 77.6 cm				44.8 cm he dimensions	
		HK3-3L	HK3-14	HK3-3R	
Depth: 25-49.2 cr		Width: a	ipprox. 341 cm		
Order no.	AT194 (as shown			4-SV (mirror-image)	
PG 1					
PG 2					
PG 3					

each Recommended accessories: Lighting 1 LED spotlight for display unit LST2 1 LED glass-edge light for disp. unit LG45 LED spotlight for shelves LSZ1 1 remote control with transformer FKS4-30 30 watt LES60K 1 electrical storage compartment General accessories 1 veneered display-unit rear panel RW4-45 1 full-ext. runner for the wall unit VZ400 1 drawer organiser EK2-105

For article descriptions and information about energy classes, see Accessories on p. 58-61

Surcharge for shelf in veneer

Combination with contrast



Lighting
LED spotlight for shelves
1 remote control with transformer 30 watt
1 electrical storage compartment
LES60K

General accessories
1 IR repeater
1 full-ext. runner for the wall unit
1 drawer organiser

Each
EX21

EX21

FKS4-30

IRS4-30

IRS5

IRS7

I full-ext. runner for the wall unit
I drawer organiser

EX2-105

For article descriptions and information about energy classes, see Accessories on p. 58-61

Surcharge for shelf in veneer

Recommended accessories:

Lighting

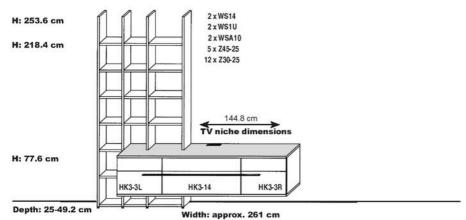
Order no. AT95 (as shown)

PG 1 PG 2

PG 3

PG 4

Combination without contrast



LED spotlight for shelves	LSZ1
1 remote control with transformer 30 watt	FKS4-30
1 electrical storage compartment	LES60K
General accessories	
1 IR repeater	IRST
1 full-ext. runner for the wall unit	VZ400
1 drawer organiser	EK2-105

For article descriptions and information about energy classes, see Accessories on p. 58-61

Surcharge for shelf in veneer

Order no. AT195 (as shown)

AT195-SV (mirror-image)

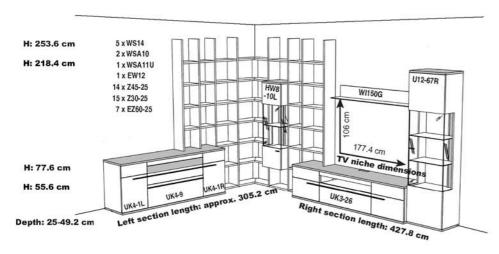
AT95-SV (mirror-image)

PG 1

PG 2

PG 3 PG 4

Combination with contrast



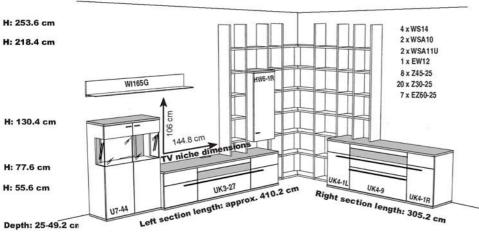
Order no.	AT25	(as shown)	AT25-SV	(mirror-image)
PG 1				

Recommended accessories: Lighting 2 LED spotlights for display units LST2 1 LED light for contrasting panels LEDSET4 1 LED light for contrasting panels LEDSET6 1 LED light for angled shelf LN150 1 LED light for TV niche LN105 LED spotlight for shelves LSZ1 1 remote control with FKS4-60 60 watt transformer 1 electrical storage compartment LES60K General accessories 1 IR repeater IRST 3 full-ext. runners for lowboard VZ400 1-3 drawer organisers EK2-105

For article descriptions and information about energy classes, see Accessories on p. 58-61

Surcharge for shelf in veneer

Combination with contrast



AT27-SV (mirror-image)

Recommended acces	sories:	each
Lighting		
2 LED spotlights for display unit	LST2	
2 LED lights for contrasting panel	S LEDSET2	
1 LED light for angled shelf	LN165	
LED spotlight for shelves	LSZ1	
1 remote control with 60 watt transformer	FKS4-60	
1 electrical storage compartment	LES60K	
General accessories		
1 IR repeater	IRST	
3 full-ext. runners for lowboard	VZ400	
1-3 drawer organisers	EK2-105	

For article descriptions and information about energy classes, see Accessories on p. 58-61

Surcharge for shelf in veneer

Order no. AT27 (as shown)

PG 1

PG 2 PG 3 PG 4

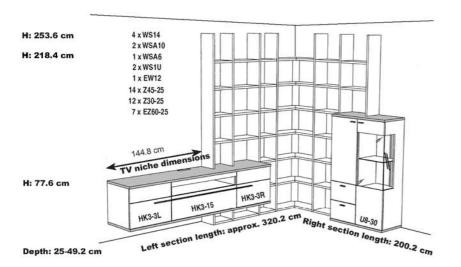
PG 2

PG 3

Wall combinations

Dimensions in cm directly beside the corresponding picture.

Combination with contrast



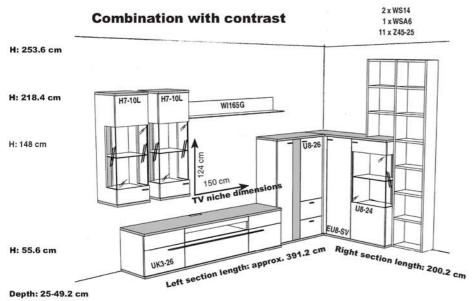
Order no. AT29 (as shown)
PG 1

PG 2 PG 3 PG 4 AT29-SV (mirror-image)

Recommended accessories: Lighting 1 LED spotlight for display unit LST2 1 LED light for contrasting panels LEDSET4 1 LED light for TV niche LN105 LSZ1 LED spotlight for shelves FKS4-60 1 remote control with transformer 60 watt 1 electrical storage compartment LES60K General accessories 2 full-ext. runners for highboard VZ320 1 full-extension runner for VZ400 lowboard 1 drawer organiser EK2-105

For article descriptions and information about energy classes, see Accessories on p. 58-61

Surcharge for shelf in veneer



	7.000	each
Lighting		
3 LED spotlights for display units	LST2	
3 LED light for contrasting panels	LEDSET4	
1 LED light for angled shelf	LN165	
LED spotlight for shelves	LSZ1	
1 LED light for TV niche	LN105	
1 remote control with transformer 60 watt	FKS4-60	
1 electrical storage compartment	LES60K	
General accessories		
2 full-ext. runners for highboard	VZ320	
1 full-extension runner for lowboard	VZ400	
1 drawer organiser	EK2-105	

For article descriptions and information about energy classes, see Accessories on p. 58-61

Surcharge for shelf in veneer

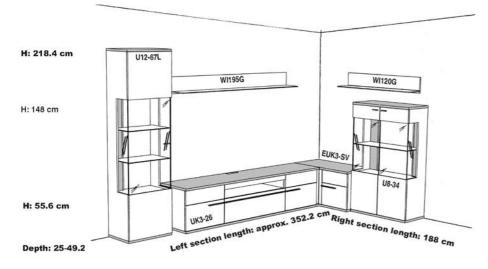
AT81 (as shown) Order no.

PG₁ PG 2

PG 3

PG 4

Combination with contrast



Recommended access	ories:	each
Lighting		
3 LED spotlights for display units	LST2	
2 LED lights for contrasting panels	LEDSET4	
1 LED light for contrasting panels	LEDSET6	
1 LED light for angled shelf	LN195	
1 LED light for angled shelf	LN120	
1 LED light for TV niche	LN105	
1 remote control with transformer 60 watt	FKS4-60	
1 electrical storage compartment	LES60K	
General accessories		
4 6 11 - 4 1	VZ400	
1 full-extension runner for lowboard 1 drawer organiser	EK2-105	

For article descriptions and information about energy classes, see Accessories on p. 58-61

Order no. AT82 (as shown) PG₁

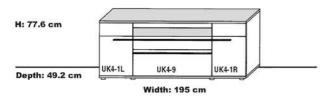
AT82-SV (mirror-image)

AT81-SV (mirror-image)

PG 2

PG₃

Lowboard with contrast



Order no. AT31

PG₁

PG₂

PG 3

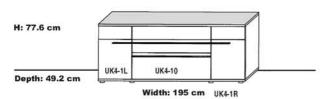
PG 4

Recommended accessories:

General accessories 1 IR repeater 2 full-extension runners for lowboard VZ400 1 drawer organiser EK2-105

For article descriptions and information about energy classes, see Accessories on p. 58-61

Lowboard without contrast



Order no. AT131

PG₁

PG 2

PG₃

PG 4

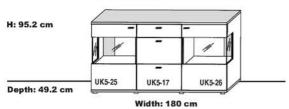
Recommended accessories:

General accessories 1 IR repeater IRST

2 full-extension runners for lowboard VZ400 1 drawer organiser

For article descriptions and information about energy classes, see Accessories on p. 58-61

Sideboard with contrast



Order no. AT41

PG₁

PG 2

PG 3 PG 4

Recommended accessories:

each

each

Lighting 2 LED spotlights for display units LST2 2 LED lights for contrasting panels LEDSET2 1 transformer, 15 watt LEVG15

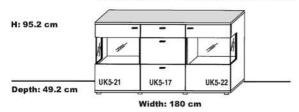
1 radio remote control FKS4 General accessories 3 full-ext. runners for sideboard VZ400 1 drawer organiser EK1-60

EK2-60

FKS4

For article descriptions and information about energy classes, see Accessories on p. 58-61

Sideboard without contrast



Order no. AT141

PG₁

PG 2

PG₃

PG 4

Recommended accessories:

Lighting 2 LED spotlights for display units LST2 1 15-watt transformer LEVG15

General accessories

1 radio remote control

1-2 drawer organisers

2 display-unit rear panels in veneer RW2-60 3 full-extension runners for sideboard VZ400 EK1-60 1 drawer organiser

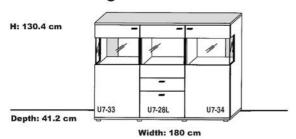
EK2-60 1-2 drawer organisers

For article descriptions and information about energy classes, see Accessories on p. 58-61

Highboards

Dimensions in cm directly beside the corresponding picture.

Highboard with contrast



Order no. AT51

PG₁

PG 2

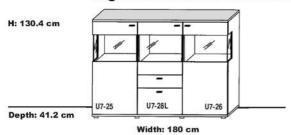
PG 3

PG 4

Recommended access	ories:	each
Lighting		
3 LED spotlights for display units	LST2	
2 LED lights for contrasting panels	LEDSET2	
1 15-watt transformer	LEVG15	
1 radio remote control	FKS4	
General accessories		
2 full-extension runners for sideboa	rd VZ320	
1 drawer organiser	E1-60	

see Accessories on p. 58-61

Highboard without contrast



Order no. AT151

PG 1

PG 2

PG 3

PG 4

Recommended accessories:		each
Lighting		
3 LED spotlights for display units	LST2	
1 15-watt transformer	LEVG15	
1 radio remote control	FKS4	
General accessories		
3 display-unit rear panels in veneer	RW2-60	
2 full-extension runners for sideboar	d VZ320	
1 drawer organiser	E1-60	

For article descriptions and information about energy classes, see Accessories on p. 58-61

Lowboards 55.6 cm high, 45-120 cm wide, 49.2 cm deep (3-increment)

Dimensions in cm directly beside the corresponding picture.

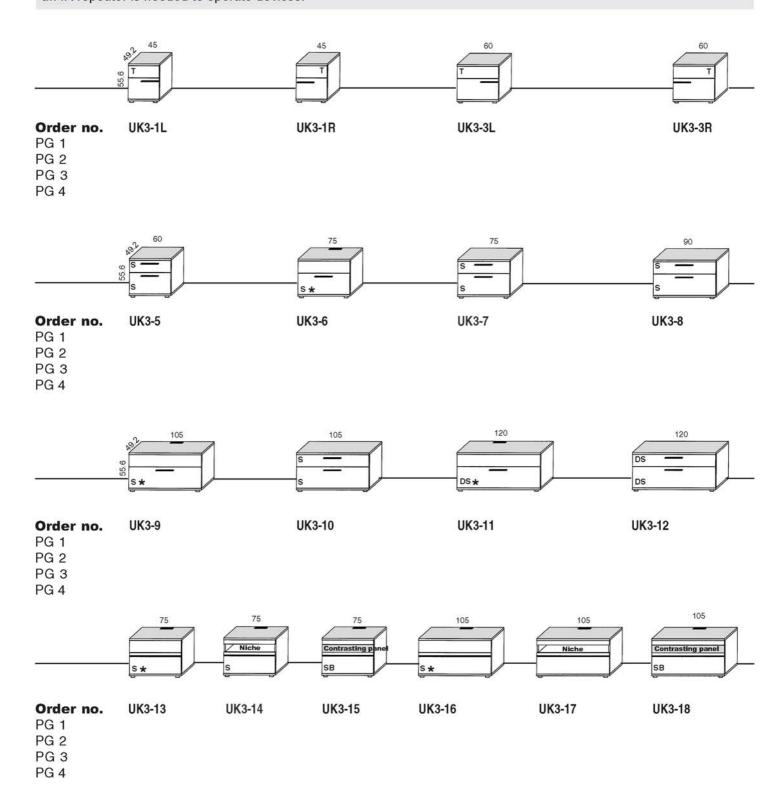
T=Door S=Drawer SB=Drawer with contrasting panel

DS=Double drawer (1 front piece, 2 drawers that open simultaneously)

Planning information:

It is possible to freely plan lowboards with a width of up to 120 cm; continuous cover panels are available at a maximum length of 260 cm. Lowboards with a width greater than 165 cm are manufactured separately and cannot be planned alongside other lowboards.

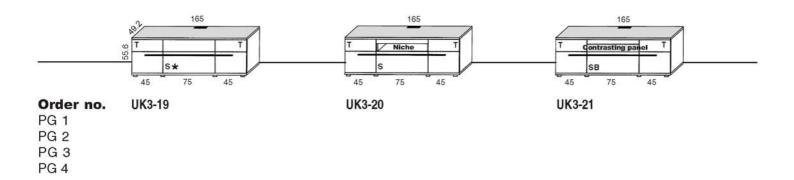
Behind drawers with contrasting panels and drawers marked with a *, you will find a device niche in the upper section; an IR repeater is needed to operate devices.

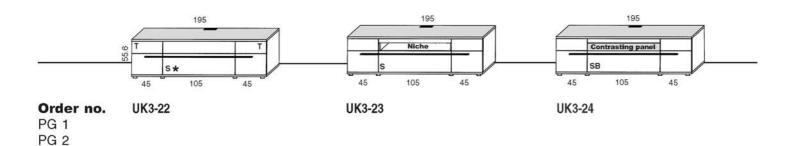


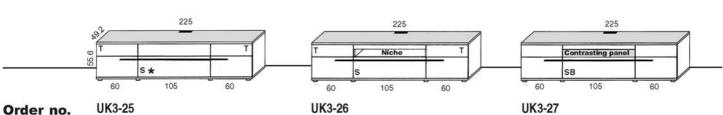
Lowboards 55.6 cm high, 165-225 cm wide, 49.2 cm deep (3-increment)

Dimensions in cm directly beside the corresponding picture.

T=Door S=Drawer SB=Drawer with contrasting panel





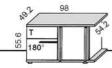


PG 1 PG 2 PG 3 PG 4

PG 3 PG 4

Corner cabinet

As a result of the distance spacer, the planning depth is 54.2 cm. The factory will lengthen the cover panel by 5 cm on the adjoining element.



Order no. (mirror-image)
Order no. (as shown)

EUK3-SV EUK3

PG 1

PG 2

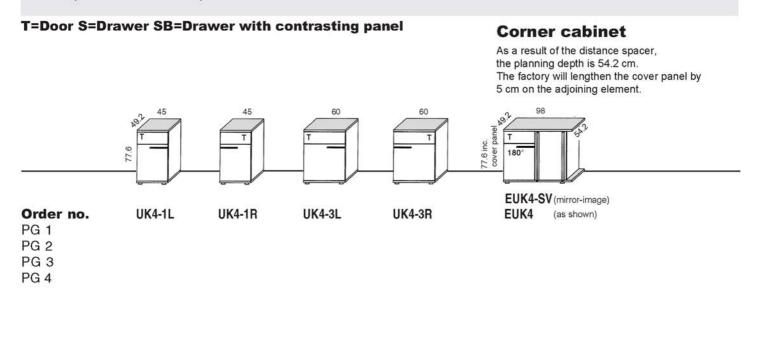
PG 3

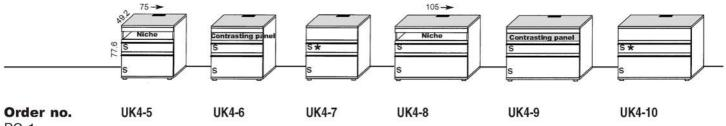
Lowboards 77.6 cm high, 45-105 cm wide, 49.2 cm deep (4-increment)

Dimensions in cm directly beside the corresponding picture.

Planning information:

It is possible to freely plan lowboards; continuous cover panels are available at a maximum length of 260 cm. Behind drawers with contrasting panels and drawers marked with a *, you will find a device niche in the upper section; an IR repeater is needed to operate devices.





PG₁

PG 2

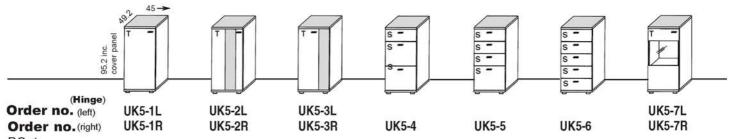
PG 3

PG 4

Sideboards 95.2 cm high, 45 cm wide, 49.2 cm deep (5-increment)

Dimensions in cm directly beside the corresponding picture.

T = Doors S = Drawers



PG 1

PG 2

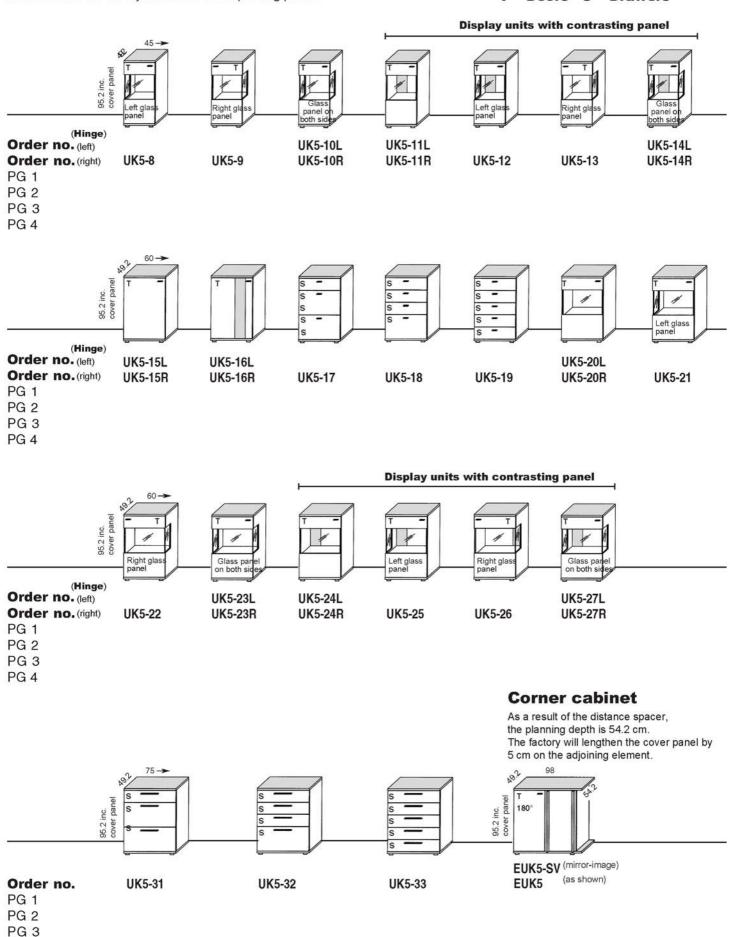
PG 3

Sideboards 95.2 cm high, 45-75 cm wide, 49.2 cm deep (5-increment)

Dimensions in cm directly beside the corresponding picture.

PG 4

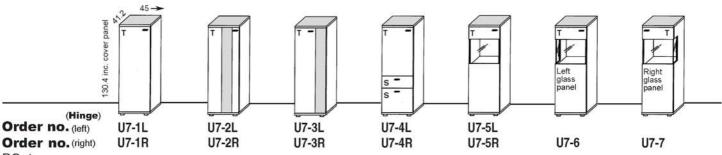
T = Doors S = Drawers



Highboards 130.4 cm high, 30-45 cm wide, 41.2 cm deep (7-increment)

Dimensions in cm directly beside the corresponding picture.

T = Doors S = Drawers

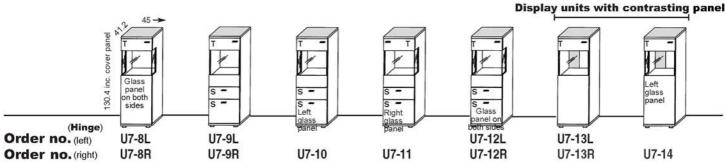


PG 1

PG 2

PG 3

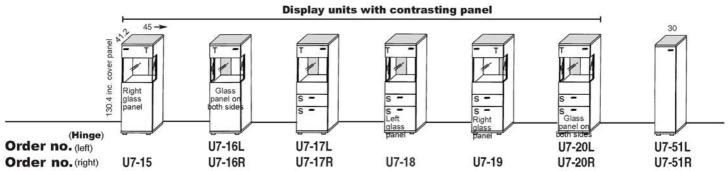
PG 4



PG 1

PG 2 PG 3

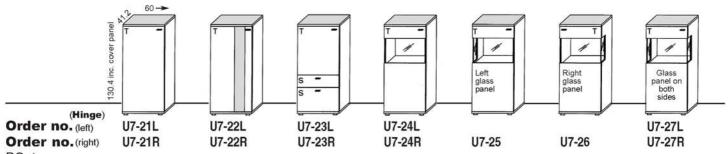
PG 4



PG 1 PG 2

PG 3

PG 4



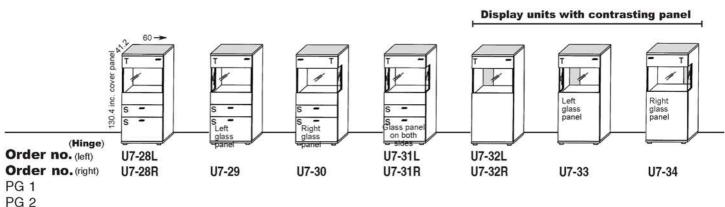
PG₁

PG 2

PG 3

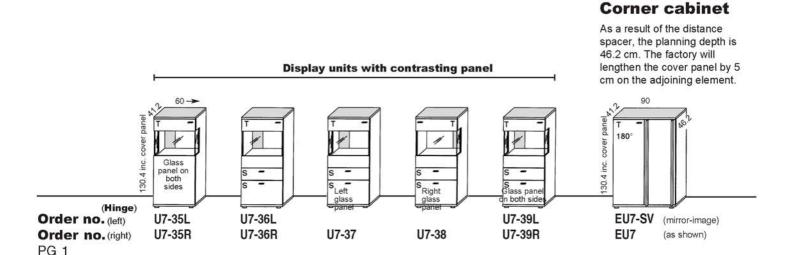
Highboards 130.4 cm high, 60-90 cm wide, 41.2 cm deep (7-increment)

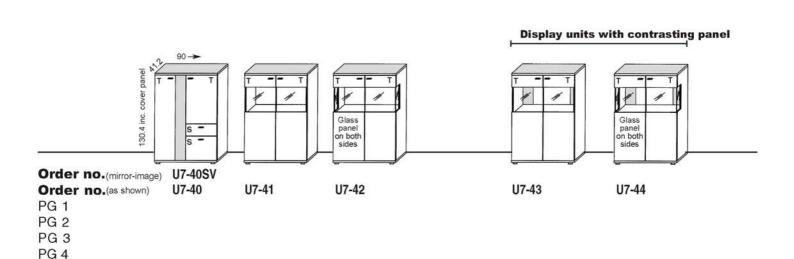
Dimensions in cm directly beside the corresponding picture.



PG 3 PG 4

PG 2 PG 3 PG 4

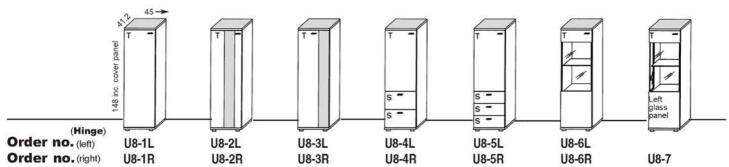




Highboards 148 cm high, 45-60 cm wide, 41.2 cm deep (8-increment)

Dimensions in cm directly beside the corresponding picture.

T = Doors S = Drawers

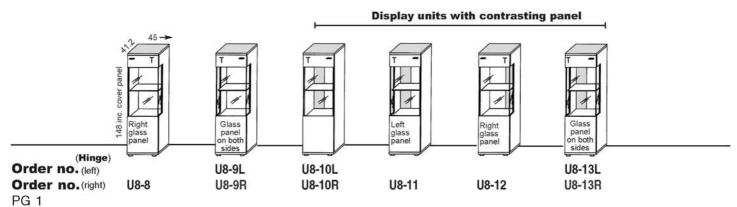


PG 1

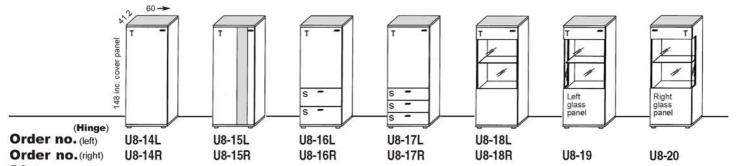
PG 2

PG 3

PG 4



PG 2 PG 3 PG 4



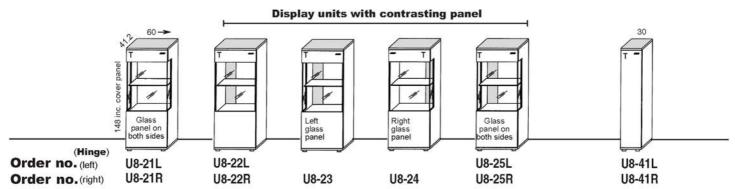
PG₁

PG 2

PG 3

Highboards 148 cm high, 30-90 cm wide, 41.2 cm deep (8-increment)

Dimensions in cm directly beside the corresponding picture.

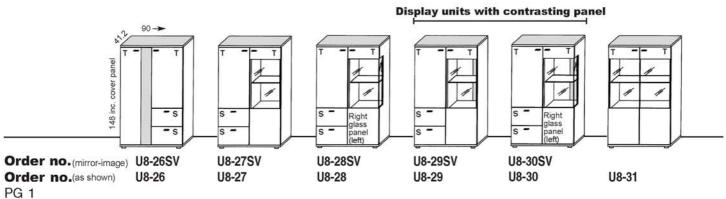


PG 1

PG 2

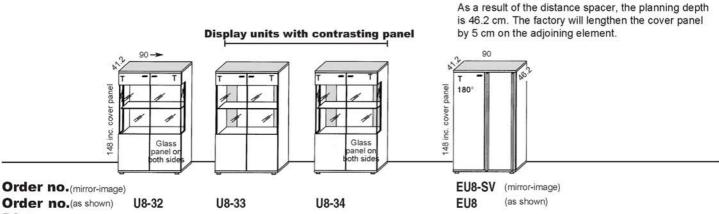
PG 3

PG 4



PG 2 PG 3 PG 4

Corner cabinet



PG₁

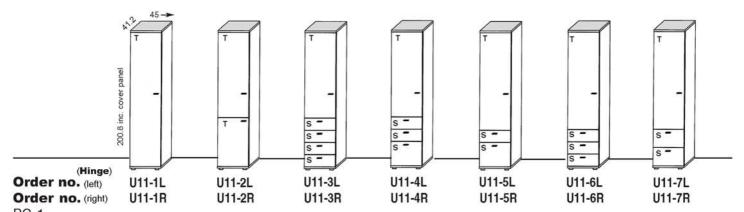
PG 2

PG 3

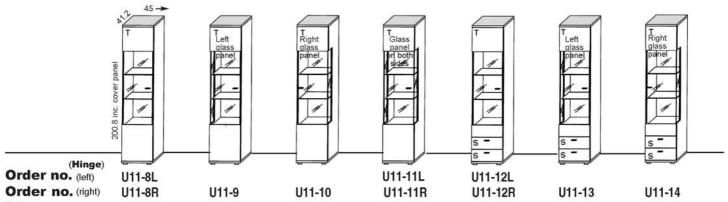
Elements 200.8 cm high, 45 cm wide, 41.2 cm deep (11-increment)

Dimensions in cm directly beside the corresponding picture.

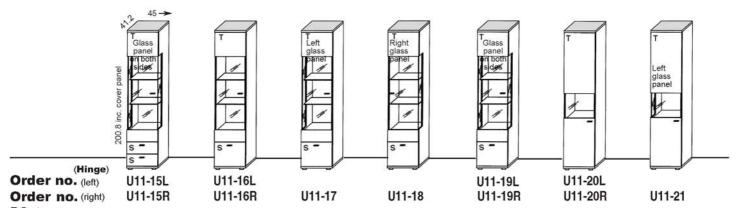
T = Doors S = Drawers



PG 1 PG 2 PG3 PG 4



PG 1 PG 2 PG3 PG 4



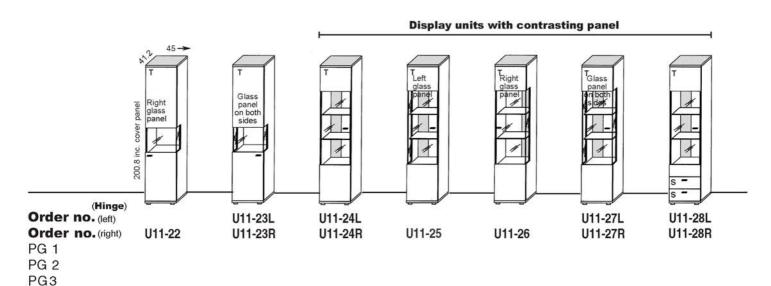
PG 1 PG 2 PG3 PG 4

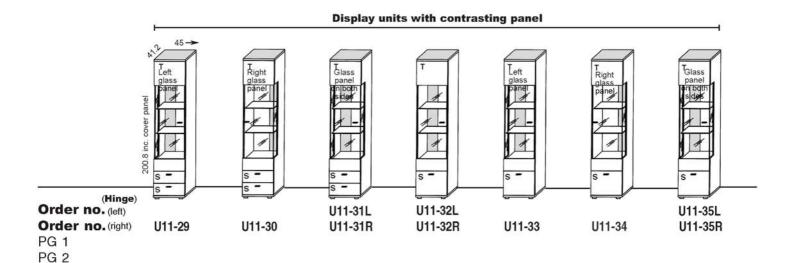
Elements 200.8 cm high, 45 cm wide, 41.2 cm deep (11-increment)

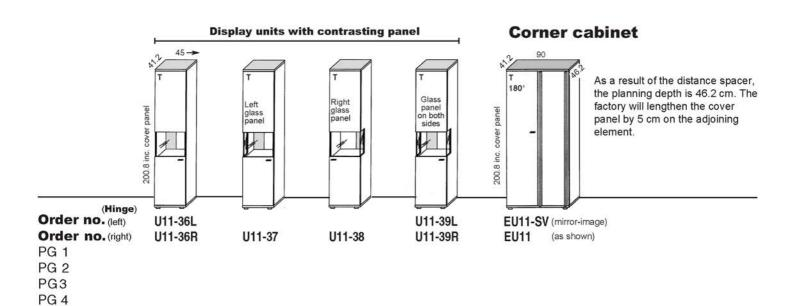
Dimensions in cm directly beside the corresponding picture.

PG 4

PG3 PG4



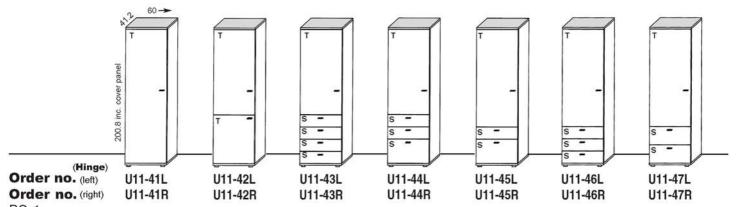




Elements 200.8 cm high, 60 cm wide, 41.2 cm deep (11-increment)

Dimensions in cm directly beside the corresponding picture.

T = Doors S = Drawers

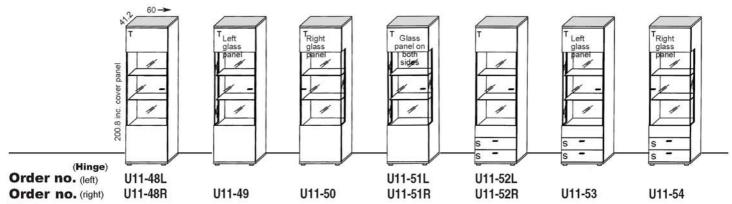


PG 1

PG 2

PG3

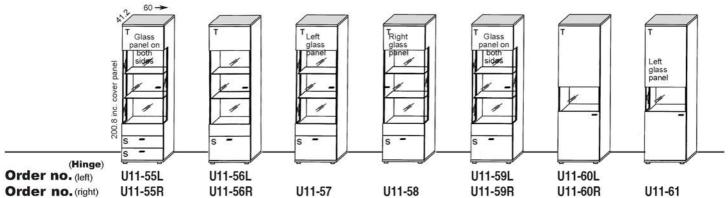
PG 4



PG 1

PG 2 PG3

PG 4



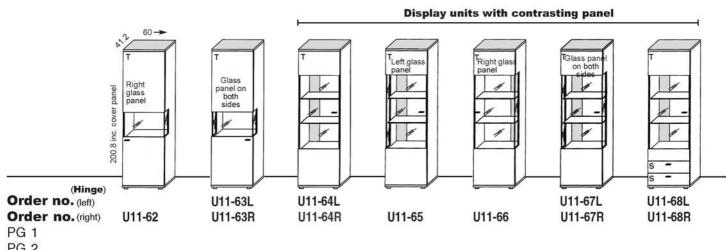
PG 1

PG 2

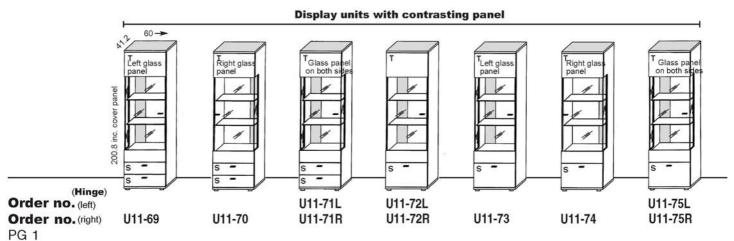
PG3

Elements 200.8 cm high, 30-60 cm wide, 41.2 cm deep (11-increment)

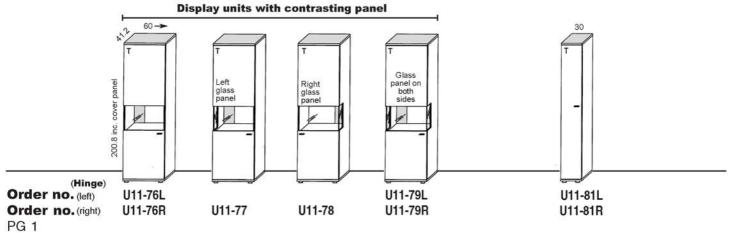
Dimensions in cm directly beside the corresponding picture.



PG 2 PG3 PG 4



PG 2 PG3 PG 4



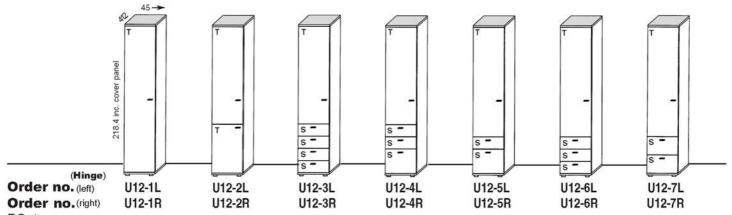
PG 2

PG3

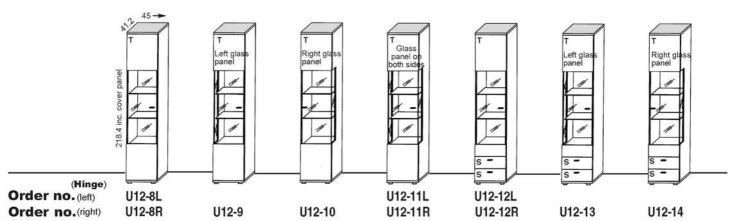
Elements 218.4 cm high, 45 cm wide, 41.2 cm deep (12-increment)

Dimensions in cm directly beside the corresponding picture.

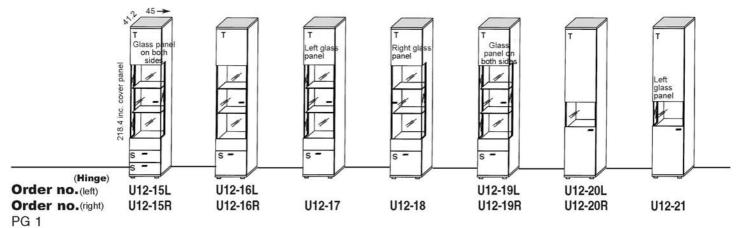
T = Doors S = Drawers



PG 1 PG 2 PG 3 PG 4



PG 1 PG 2 PG 3 PG 4

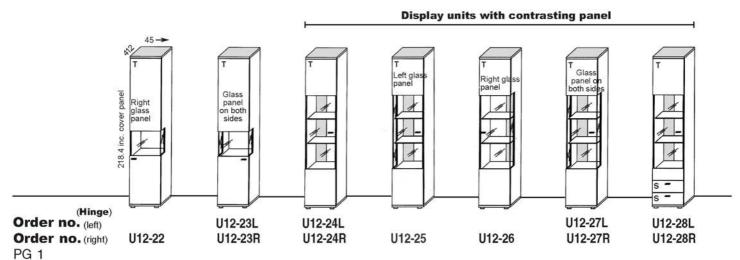


PG 2

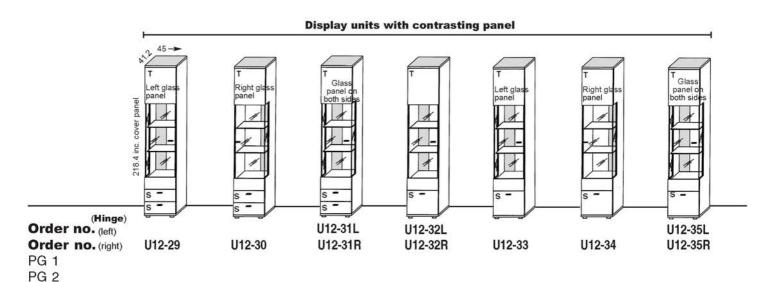
PG3

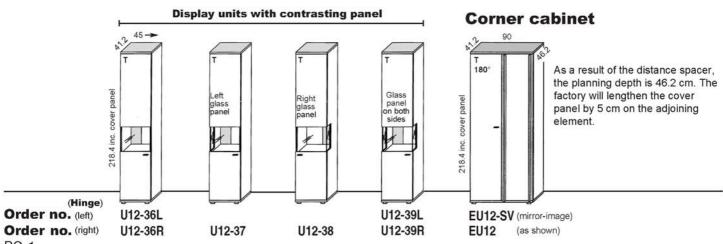
Elements 218.4 cm high, 45 cm wide, 41.2 cm deep (12-increment)

Dimensions in cm directly beside the corresponding picture.



PG 2 PG 3 PG 4





PG 1 PG 2

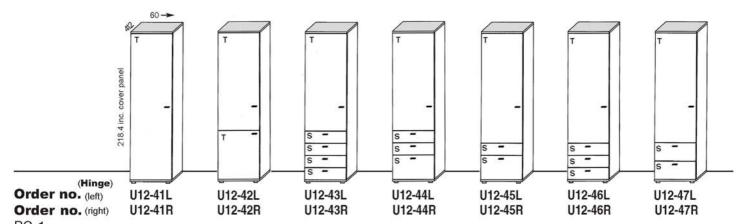
PG3 PG4

PG3

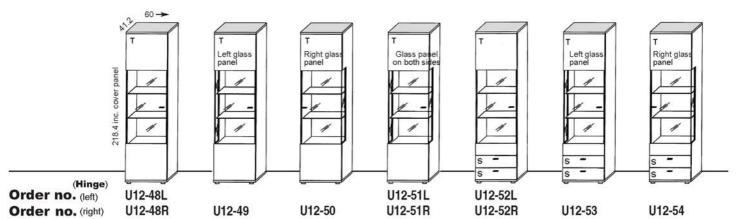
Elements 218.4 cm high, 60 cm wide, 41.2 cm deep (12-increment)

Dimensions in cm directly beside the corresponding picture.

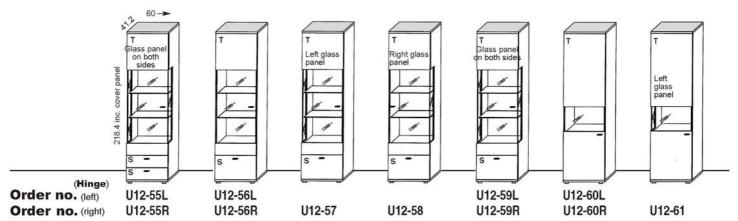
T = Doors S = Drawers



PG 1 PG 2 PG 3 PG 4



PG 1 PG 2 PG 3 PG 4

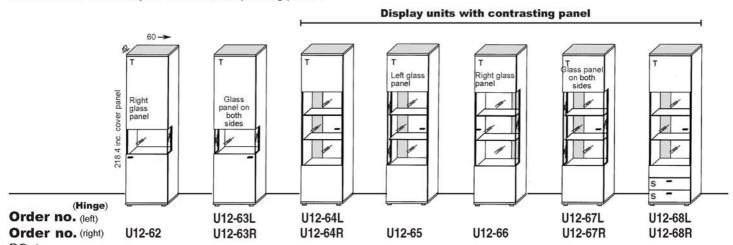


PG 1 PG 2

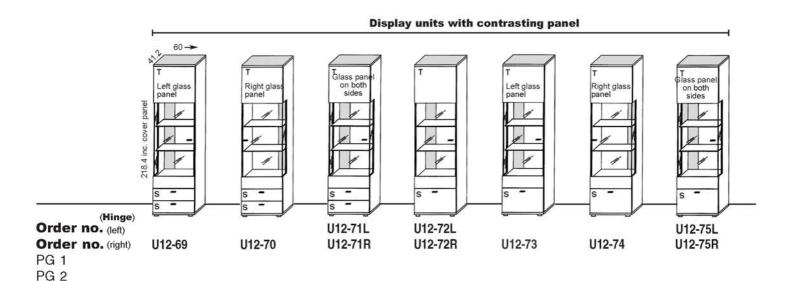
PG3

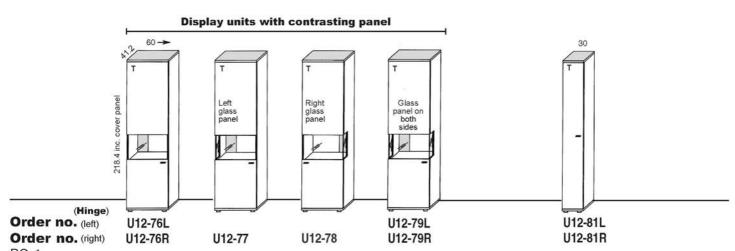
Elements 218.4 cm high, 30-60 cm wide, 41.2 cm deep (12-increment)

Dimensions in cm directly beside the corresponding picture.



PG 1 PG 2 PG 3 PG 4





PG 1 PG 2

PG3 PG4

PG3

Wall units 40.4 cm high, 45-105 cm wide, 41.2 cm deep (2-increment)

Dimensions in cm directly beside the corresponding picture.

S=Drawers K=Flap



The load-bearing capacity of all 2-increment wall units is 35 kg when mounted to solid brickwork in accordance with the manufacturer's instructions.



H2-1



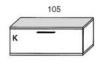
H2-2



H2-3



H2-4



H2-5

Order no.

PG 2 PG3

PG₁

PG 4

Wall units 53.6 cm high, 45-105 cm wide, 49.2 cm deep (3-increment)

T=Door S=Drawer SB=Drawer with contrasting panel

Planning information:

Behind drawers with contrasting panels and drawers marked with a *, you will find a device niche in the upper section; an IR repeater is needed to operate devices.



The load-bearing capacity of all 3-increment wall units is 35 kg when mounted to solid brickwork in accordance with the manufacturer's instructions.









Order no.

PG₁ PG 2 PG3 PG 4 HK3-1L

HK3-1R

HK3-3L

HK3-3R

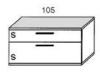












Order no.

PG 2 PG3 PG 4

HK3-5 PG₁

HK3-6

HK3-7

HK3-8

HK3-9

HK3-15

HK3-10

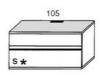
HK3-11



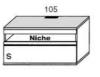
HK3-12

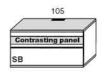


HK3-13



HK3-14





HK3-16

Order no.

PG₁ PG 2

PG3

Wall units 110.8 cm high, 30-60 cm wide, 41.2 cm deep (6-increment)

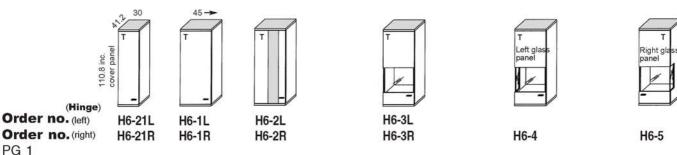
Dimensions in cm directly beside the corresponding picture.



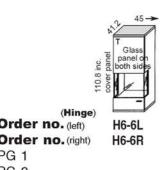
The load-bearing capacity of all wall units on this side is 45 kg when mounted to solid brickwork in accordance with the manufacturer's instructions.

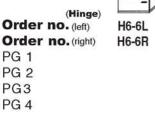
H6-12L

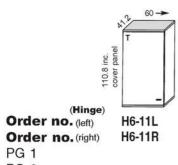
H6-12R



PG₁ PG 2 PG3 PG 4

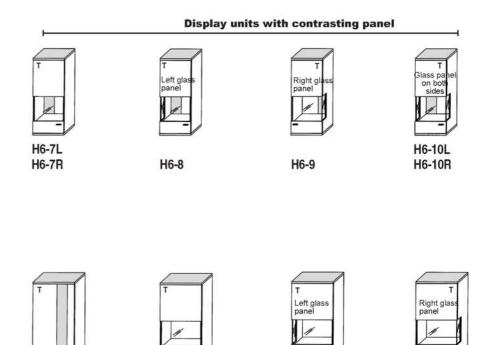






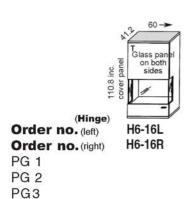


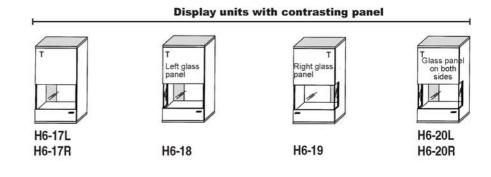
PG 4



H6-13L

H6-13R





H6-14

H6-15

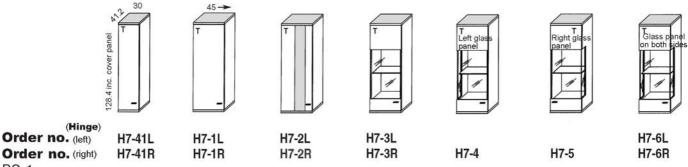
Wall units 128.4 cm high, 30-45 cm wide, 41.2 cm deep (7-increment)

Dimensions in cm directly beside the corresponding picture.

T=Door

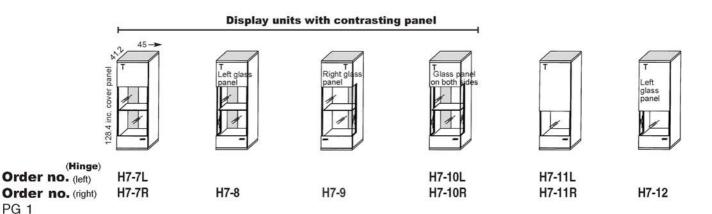


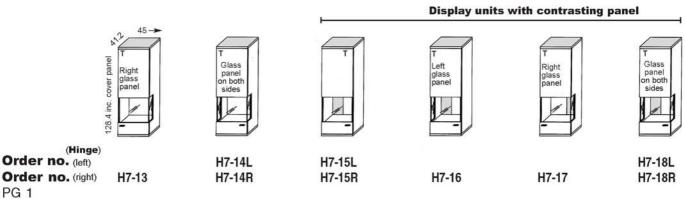
The load-bearing capacity of all wall units on this side is 45 kg when mounted to solid brickwork in accordance with the manufacturer's instructions.



PG 1 PG 2 PG 3 PG 4

PG 1 PG 2 PG 3 PG 4





PG 1 PG 2 PG3 PG 4

Wall units 128.4 cm high, 60 cm wide, 41.2 cm deep (7-increment)

Dimensions in cm directly beside the corresponding picture.

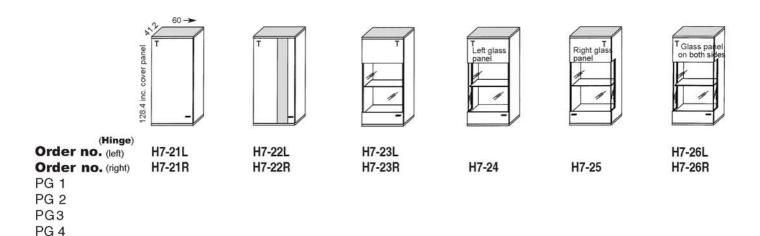
T=Door

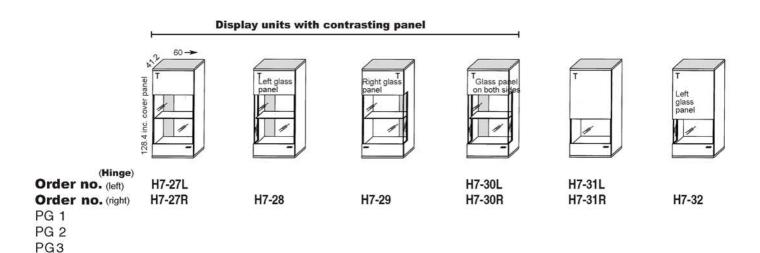


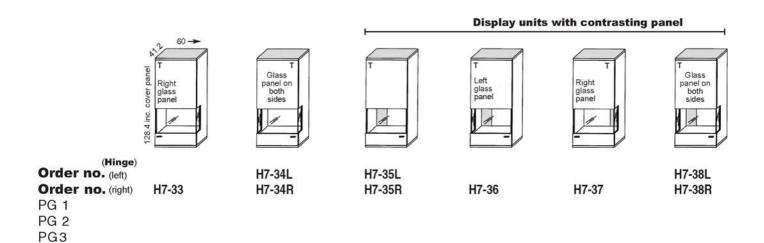
PG 4

PG 4

The load-bearing capacity of all wall units on this side is 45 kg when mounted to solid brickwork in accordance with the manufacturer's instructions.







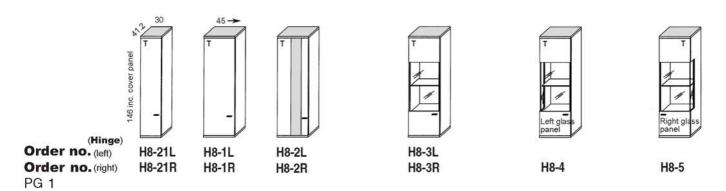
Wall units 146 cm high, 30-60 cm wide, 41.2 cm deep (8-increment)

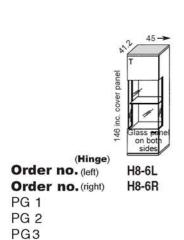
Dimensions in cm directly beside the corresponding picture.

T=Door



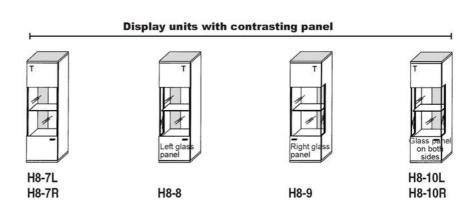
The load-bearing capacity of all wall units on this side is 45 kg when mounted to solid brickwork in accordance with the manufacturer's instructions.

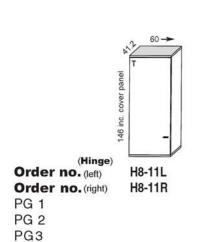


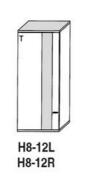


PG 2 PG 3 PG 4

PG 4

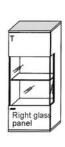












H8-15

H8-14

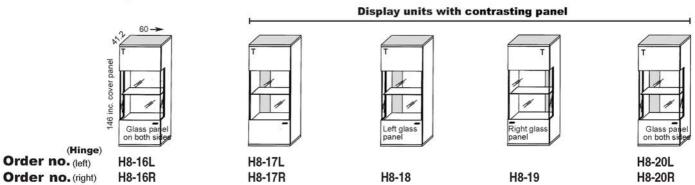
Wall units 146 cm high, 60 cm wide, 41.2 cm deep (8-increment)

Dimensions in cm directly beside the corresponding picture.

T=Door



The load-bearing capacity of all wall units on this side is 45 kg when mounted to solid brickwork in accordance with the manufacturer's instructions.



PG₁

PG 2

PG3

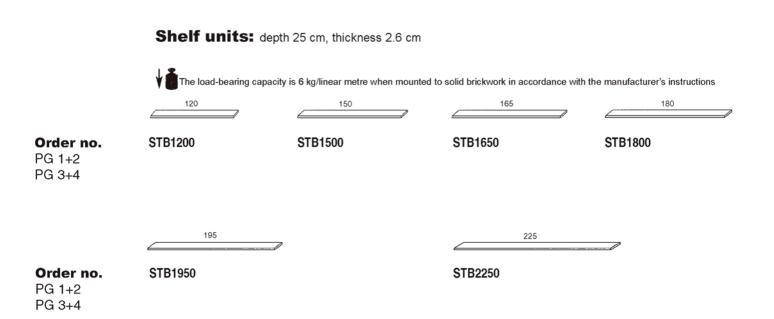
Angled shelves with lacquered rear panel and glass shelf

Dimensions in cm directly beside the corresponding picture.

Angled shelves: depth 24.2 cm, height 20.4 cm The load-bearing capacity is 10 kg or 15 kg when mounted to solid brickwork in accordance with the manufacturer's instructions Order no. PG 1-4 Order no. Wil20G Wil50G Wil25G Wil25G Wil25G

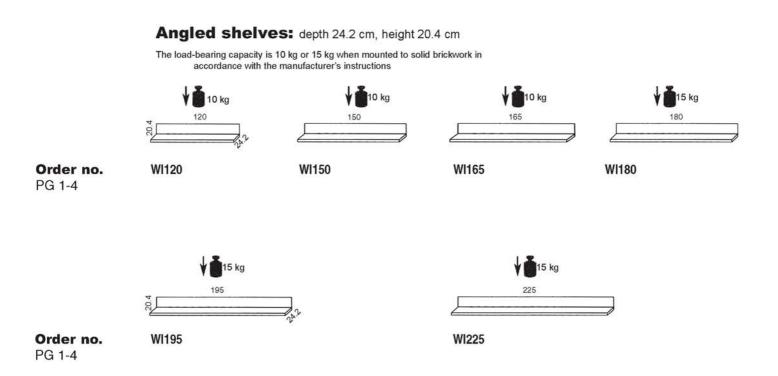
Shelf units in lacquer and veneer

Dimensions in cm directly beside the corresponding picture.



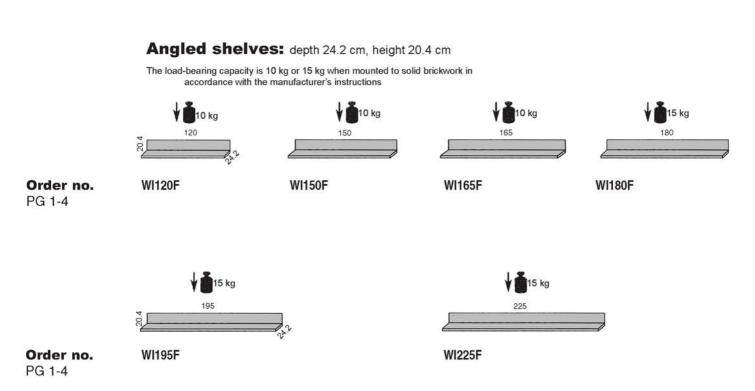
Angled shelves with rear panel and shelf in lacquer

Dimensions in cm directly beside the corresponding picture.



Angled shelves with rear panel and shelf in veneer

Dimensions in cm directly beside the corresponding picture.



Shelf system, 25 cm deep

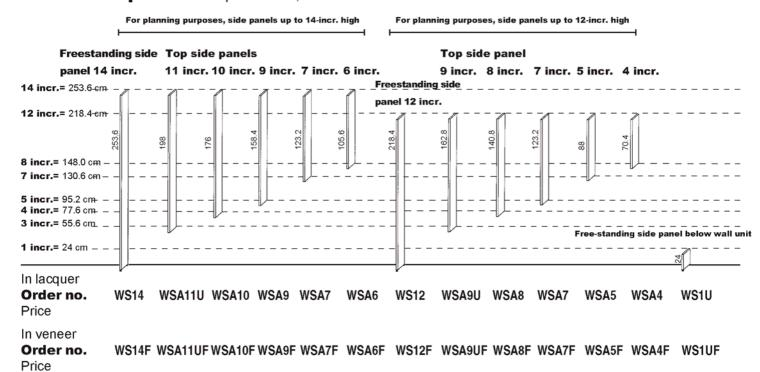
Dimensions in cm directly beside the corresponding picture.

Planning information:

All side panels are available as left, right or centre side panels. This is determined based on their position on your plan. The side panel will then bear the following designation on your order confirmation **L=left R=right M=centre.**

Height reductions (for side panels) and length reductions (for shelves) available at no extra cost.

Shelf side panels: depth 25 cm, thickness 2.6 cm



Shelves: depth 24.8 cm, thickness 2.6 cm

In lacquer	30	45	60	75	90
Order no. Price	Z30-25	Z45-25	Z60-25	Z75-25	Z90-25
In veneer Order no. Price	Z30-25F	Z45-25F	Z60-25F	Z75-25F	Z90-25F

	Base shelf	Vertical shelf	Corner shelf	
In longuer	150	32.6	60/60	
In lacquer Order no. Price	Z150-25	ES2-25	EZ60-25	
In veneer Order no. Price	Z150-25F	ES2-25F	EZ60-25F	

Shelf system, 41.4 cm deep

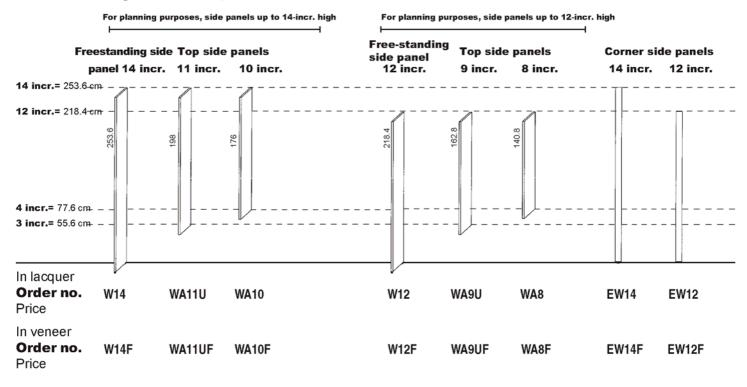
Dimensions in cm directly beside the corresponding picture.

Planning information:

All side panels are available as left, right or centre side panels. This is determined based on their position on your plan. The side panel will then bear the following designation on your order confirmation **L=left R=right M=centre.** If 24.8-cm-deep shelves are adjoining 41.2-cm-deep side panels, the pre-drilled holes are adjusted to the smaller depth at the factory

Height reductions (for side panels) and length reductions (for shelves) available at no extra cost.

Shelf side panels: depth 41.4 cm, thickness 2.6 cm



Shelves: depth 41.2 cm, thickness 2.6 cm

In lacquer	30	45	60	75	90
Order no. Price	Z30-41	Z45-41	Z60-41	Z 75-41	Z90-41
In veneer Order no. Price	Z30-41F	Z45-41F	Z60-41F	Z75-41F	Z90-41F

	Base shelf	Vertical shelf	Corner shelf	
In lacquer	150	32.6	75/75	
Order no. Price	Z150-41	ES2-41	EZ75-41	
In veneer Order no. Price	Z150-41F	ES2-41F	EZ75-41F	

Shelf wall unit 37.8 cm high, 45-90 cm wide, 41.2 cm deep (2 incr.)

Dimensions in cm directly beside the corresponding picture.

T=Doors S=Drawers K=Flap



HW2-1



HW2-2



HW2-3



HW2-4

PG 3

Order no.

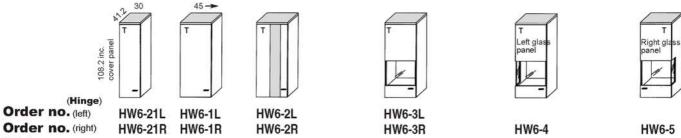
PG₁ PG 2

PG 4

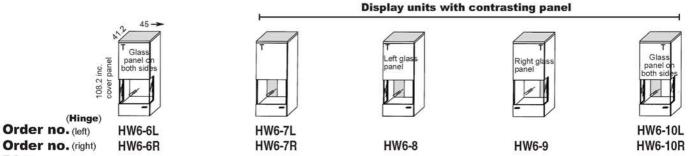
Shelf wall unit 108.2 cm high, 30-60 cm wide, 41.2 cm deep (6 incr.)

Dimensions in cm directly beside the corresponding picture.

T=Door



PG₁ PG 2 PG 3 PG 4

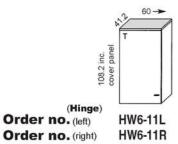


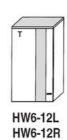
PG₁ PG 2 PG 3 PG 4

Shelf wall unit 108.2 cm high, 30-60 cm wide, 41.2 cm deep (6 incr.)

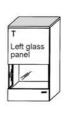
Dimensions in cm directly beside the corresponding picture.

T=Door

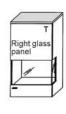








HW6-14



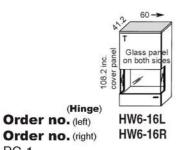
HW6-15

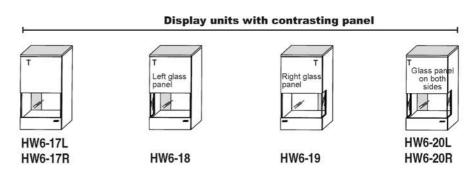
PG₁

PG 3

PG 2

PG 4



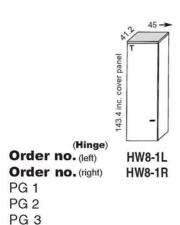


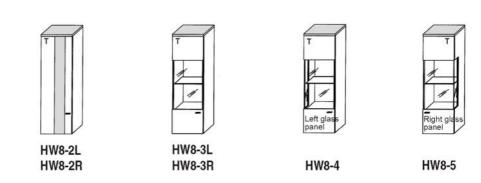
PG₁ PG 2 PG 3 PG 4

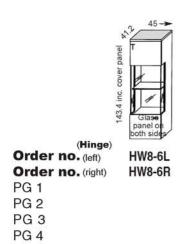
Shelf wall unit 143.4 cm high, 30-45 cm wide, 41.2 cm deep (8 incr.)

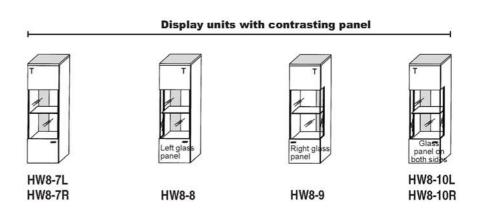
Dimensions in cm directly beside the corresponding picture.

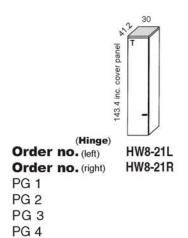
T=Door











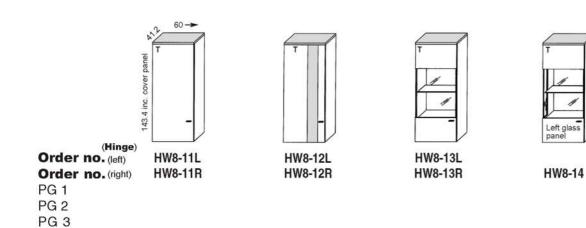
Shelf wall unit 143.4 cm high, 60 cm wide, 41.2 cm deep (8 incr.)

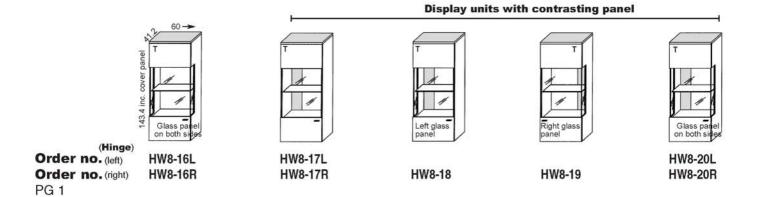
Dimensions in cm directly beside the corresponding picture.

PG 4

PG 2 PG 3 PG 4 T=Door

HW8-15





Order no.	Description
witches	
LST2	For display units. 12 volt/2.6 watt, concealed cable duct, length: 4 metres. Only available with LED transformer.
	Power is supplied via a cable through the rear panel
LG45	Only available with LED transformer. 12 volt/3 watt, cable length: 4 metres.
LG60	Only available with LED transformer. 12 volt/4.1 watt, cable length: 4 metres.
LSZ1	Only available with LED transformer. 12 volt/0.5 watt, cable length: 4 metres. Fixed on the rear edge of the shelf. Diese Produkte enthalten Lichtquellen der Energieeffizienzklasse <f> auf einer Skala von A (höchste Effizienz) bis G (geringste Effizienz). Die Lichtquellen in den LED-Beleuchtungen sind nicht tauschbar</f>
LEDSET2	gen sind nicht tauschbar. 2 LED lights, cable length approx. 4 metres. Transformer required. 12 volt/3.3 watt. 2 LED lights, cable length approx. 4 metres. Transformer required. 12 volt/6.6 watt.
LEDSET6	2 LED lights, cable length approx. 4 metres. Transformer required. 12 volt/9.9 watt. A Diese Produkte enthalten Lichtquellen der Energieeffizienzklasse <f> auf einer Skala von A (höchste Effizienz) bis G (geringste Effizienz). Die Lichtquellen in den LED-Beleuchtungen sind nicht tauschbar.</f>
	Diese Produkte enthalten Lichtquellen der Energieeffizienzklasse <f> auf einer Skala von A (höchste Effizienz) bis G (geringste Effizienz). Die Lichtquellen in den LED-Beleuchtungen sind nicht tauschbar.</f>
LN45	1 LED strip, cable length approx. 4 metres. Transformer required. 12 volt/2 watt.
LN60	1 LED strip, cable length approx. 4 metres. Transformer required. 12 volt/2.6 watt.
LN75	1 LED strip, cable length approx. 4 metres. Transformer required. 12 volt/3.4 watt.
LN90	1 LED strip, cable length approx. 4 metres. Transformer required. 12 volt/4.1 watt.
LN105	1 LED strip, cable length approx. 4 metres. Transformer required. 12 volt/4.8 watt.
LN120	1 LED strip, cable length approx. 4 metres. Transformer required. 12 volt/5.5 watt.
LN135	1 LED strip, cable length approx. 4 metres. Transformer required. 12 volt/6.2 watt.
LN150	1 LED strip, cable length approx. 4 metres. Transformer required. 12 volt/7 watt.
LN165	1 LED strip, cable length approx. 4 metres. Transformer required. 12 volt/7.7 watt.
	1 LED strip, cable length approx. 4 metres. Transformer required. 12 volt/8.4 watt.
	1 LED strip, cable length approx. 4 metres. Transformer required. 12 volt/9 watt.
	1 LED strip, cable length approx. 4 metres. Transformer required. 12 volt/9.8 watt.
LN210	1 LED strip, cable length approx. 4 metres. Transformer required. 12 volt/10.6 watt.
	LST2 LG45 LG60 LSZ1 LEDSET2 LEDSET4 LEDSET6 LN45 LN60 LN75 LN90 LN105 LN105 LN120 LN135 LN150

Article	Order no.	Description
Transformers a	and remote	controls
LED transformer,	LEVG15	12 volt/15 watt, suitable for max. 6 connections. Cable length approx. 5 metres, switch on the supply cable.
max. 15 watt	190000.00000.0000	The state of the s
LED transformer,	LEVG30	12 volt/30 watt, suitable for max. 10 connections. Cable length approx. 5 metres, switch on the supply cable
max. 30 watt	LEVG30	The state of the s
Radio remote control	FKS4	A maximum of four power circuits can be switched and dimmed using the remote control. Six light fixtures can be included in each power
for LED lighting		circuit. If required, the remote control is connected between the transformer and lighting.
Radio remote	control set	with transformer
Radio remote control inc.:		Receiver
LED transformer, max. 30 watt	FKS4-30	Transformer
LED transformer, max. 60 watt	FKS4-60	
1 electrical sto	orage comp	artment without radio remote control
Fitted behind doors	LES	Please specify the element in which the electrical storage compartment should be fitted. There is no radio remote control included in this electrical storage compartment. The upper cover is a removable wooden shelf, and the full cabinet depth can therefore be used.
IR repeater		
IR repeater Receiver on stand, see figure.	IRST	The IR repeater passes signals from standar IR remote controls into the unit. A DVD player can therefore be operated from behind a close front, for example. Incoming IR signals are received by the receiver and passed on inside the unit via the transmitter. The repeater doe not require its own remote control. A 220-vomains connection is required for operation.
Drawers: Spec	ial equipm	ent ent
Full-extension runner surcharge	VZ320	For 41.2-cm-deep elements
Full-extension runner surcharge	VZ400	For 49.2-cm-deep elements
For elements 45 cm wide, 41.2 cm deep	E1-45	Drawer organiser for shallow drawers with three dividers
For elements 60 cm wide, 41.2 cm deep	E1-60	Drawer organiser for shallow drawers with three dividers
For elements 60 cm wide, 49.2 cm deep	EK1-60	Drawer organiser for shallow drawers with three dividers
For elements 75 cm wide, 49.2 cm deep	EK1-75	Drawer organiser for shallow drawers with three dividers
For elements 90 cm wide, 49.2 cm deep	EK1-90	Drawer organiser for shallow drawers with four dividers
For elements 105 cm wide, 49.2 cm deep	EK1-105	Drawer organiser for shallow drawers with four dividers

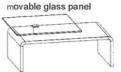
Article	Order no.		Description		
Drawers: Spec	ial equipm	ent			
For elements 60 cm wide, 49.2 cm deep	EK2-60			===	Drawer organiser for tall drawers with three dividers
For elements 75 cm wide, 49.2 cm deep	EK2-75			=	Drawer organiser for tall drawers with three dividers
For elements 90 cm wide, 49.2 cm deep	EK2-90				Drawer organiser for tall drawers with four dividers
For elements 105 cm wide, 49.2 cm deep	EK2-105				Drawer organiser for tall drawers with four dividers
Additional disp	olay-unit re	ar pane	ls in veneer I	Not in conjunc	ction with contrasting panels.
Veneered display-unit rear panel	RW2-45				r-unit cut-outs in 45-cm-wide display combined with contrasting panel.
Veneered display-unit rear panel	RW2-60				-unit cut-outs in 60-cm-wide display combined with contrasting panel.
Veneered display-unit rear panel	RWO4-45				lay-unit cut-outs in 45-cm-wide display combined with contrasting panel.
Veneered display-unit rear panel	RWO4-60				lay-unit cut-outs in 60-cm-wide display combined with contrasting panel.
Veneered display-unit rear panel	RW6-45				-unit cut-outs in 45-cm-wide display combined with contrasting panel.
Veneered display-unit rear panel	RW6-60				-unit cut-outs in 60-cm-wide display combined with contrasting panel.
Veneered display-unit rear panel	RWO2-90				-unit cut-outs in 90-cm-wide display combined with contrasting panel.
Veneered display-unit rear panel	RWO4-90				lay-unit cut-outs in 90-cm-wide display combined with contrasting panel.

Article	Order no.		Description
Wooden and g	lass shelv	es	
Wooden shelf for 30-cm-wide, 41.2-cm-deep types	FA30-33		Additional wooden shelf behind doors, 26.1 x 33 x 1.9 cm
Wooden shelf for 45-cm-wide, 41.2-cm-deep types	FA45-33		Additional wooden shelf behind doors, 41.1 x 33 x 1.9 cm
Wooden shelf for 60-cm-wide, 41.2-cm-deep types	FA60-33		Additional wooden shelf behind doors, 56.1 x 33 x 1.9 cm
Wooden shelf for 90-cm-wide, 41.2-cm-deep types	FA90-33		Additional wooden shelf behind doors, 86.1 x 33 x 1.9 cm
Wooden shelf for 45-cm-wide, 49.2-cm-deep types	FA45-41		Additional wooden shelf behind doors, 41.1 x 41 x 1.9 cm
Wooden shelf for 60-cm-wide, 49.2-cm-deep types	FA60-41		Additional wooden shelf behind doors, 56.1 x 41 x 1.9 cm
Glass shelf for 45-cm-wide, 41.2-cm-deep types	GLFA45-32		Additional glass shelf behind display-unit doors, 41.1 x 32 x 0.6 cm
Glass shelf for 60-cm-wide, 41.2-cm-deep types	GLFA60-32		Additional glass shelf behind display-unit doors, 56.1 x 32 x 0.6 cm
Glass shelf for 90-cm-wide, 41.2-cm-deep types	GLFA90-32		Additional glass shelf behind display-unit doors, 86.1 x 32 x 0.6 cm
Panels			
Panels in lacquer or veneer on one side	BL19E	/m²	19-mm-thick, surface-treated inc. required edges. Counter veneer on rear. Veneer direction specified. Max. piece 250/60 cm The minimum price per panel is
Panels in lacquer or veneer on both sides	BL19B	/m²	As above, but both sides surface treated. Max. piece 250/60 cm The minimum price per panel is
			Panels are not available in grained veneer.

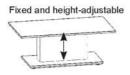
Coffee tables, dining tables, chairs and benches

For the formal coffee tables, dining tables, chairs and benches that match this model, please see the comprehensive coffee table, dining table, chair and bench collection in the most up-to-date type lists.

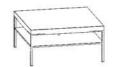
Examples from our broad range of coffee tables



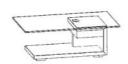




CT...F Available in three sizes



CT501... Available in four sizes



CT404-110



CT303. Available in two sizes

Please see the current coffee table type list for more coffee table designs, the available sizes and finishes. This list also contains descriptions and prices for each model.

Examples from our broad range of dining tables







ET592



ET581



ET632

Please see the current dining table type list for more dining table designs, the available sizes and finishes. This list also contains descriptions and prices for each model.

Examples from our broad range of chairs and benches

















Lena

Jule

Kaia

Mila



Anna



Aria



Milan



Bern

Please see the current chair/bench type list for more chair designs, the available sizes and finishes. This list also contains descriptions and prices for each model.

Notes

GWINNER®