# **HYUNDAI SOLAR MODULE**



### **G12 PERC Shingled**

HiE-S410DG(FB) HiE-S415DG(FB) HiE-S420DG(FB) HiE-S425DG(FB)





For Both Residential & Commercial Applications



More Power Generation In Low Light



### **G12 PERC Shingled**

G12 PERC Shingled Technology provides ultra-high efficiency with better performance in low irradiation. Maximizes installation capacity in limited space.



## Anti-LID / PID

Both LID(Light Induced Degradation) and PID(Potential induced Degradation) are strictly eliminated to ensure higher actual yield during lifetime.



# **Mechanical Strength**

Tempered glass and reinforced frame design withstand rigorous weather conditions such as heavy snow and strong wind.



### **Reliable Warranty**

Global Brand with powerful financial strength provide reliable 25-year warranty. (Australia and Europe Only)



### **Corrosion Resistant**

Various tests under harsh environmental conditions such as ammonia and salt-mist passed



### **UL / VDE Test Labs**

Hyundai's R&D center is an accredited test laboratory of both UL and VDE.

# **Hyundai's Warranty Provisions**



# 15-Year Product Warranty

On material and workmanship
 \*25-Year for Australia and Europe Only



#### 25-Year Performance Warranty

- · Initial year: 98.0%
- Linear warranty after second year: with 0.55%p annual degradation, 84.80% is guaranteed up to 25 years

### **About Hyundai Energy Solutions**

Established in 1972, Hyundai Heavy Industries Group is one of the most trusted names in the heavy industries sector and is a Fortune 500 company. As a global leader and innovator, Hyundai Heavy Industries is committed to building a future growth engine by developing and investing heavily in the field of renewable energy.

As a core energy business entity of HHI, Hyundai Energy Solutions has strong pride in providing High-quality PV products to more than 3,000 customers worldwide.

# Certification













www.hyundai-es.co.kr Printed Date: 07/2022

<b>Electrical Characteristics</b>		Mono-Crystalline Module (HiE-SDG(FB))			
		425	420	415	410
Nominal Output (Pmpp)	W	425	420	415	410
Open Circuit Voltage(Voc)	V	41.7	41.6	41.5	41.4
Short Circuit Current (Isc)	А	13.03	12.92	12.80	12.65
Voltage at Pmax (Vmpp)	V	34.6	34.5	34.4	34.4
Current at Pmax (Impp)	А	12.30	12.19	12.08	11.97
Module Efficiency	%	21.4	21.1	20.9	20.6
Cell Type	-	PERC Mono-Crystalline Silicon Shingled			
Maximum System Voltage	V	1,500			
Temperature Coefficiency of Pmax	%/°C	-0.34			
Temperature Coefficiency of Voc	%/°C	-0.27			
Temperature Coefficiency of Isc	%/°C	0.04			

<sup>\*</sup>All data at STC(Standard Test Conditions). Above data may be changed without prior notice.

\*Tolerance of Pmax:0~+5W.

\* Performance deviation of Voc [V], Isc [A], Vm[V] and Im[A]:±3%.

### **Mechanical Characteristics**

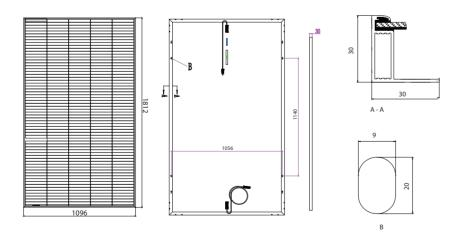
Dimensions	1,812 $\times$ 1,096 $\times$ 30 mm (L $\times$ W $\times$ H)				
Weight	20.8kg				
Solar Cells	305 Cells, PERC Mono-crystaline Shingled (210 $ imes$ 210mm)				
Output Cables	4mm²,+500mm/-1100mm(Vertical), +220mm/-180mm(Horizontal)				
Junction Box	IP68, TUV&UL, two diodes				
Construction	Front Glass: AR Coated tempered glass, 3.2mm Encapsulation: EVA (Ethylene-Vingl-Acetate)				
Frame	Anodized Aluminum				

### **Installation Safety Guide**

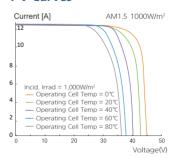
- Only qualified personnel should install or perform maintenance.
- Be aware of dangerous high DC voltage.
- Do not damage or scratch the rear surface of the module.
- Do not handle or install modules when they are wet.

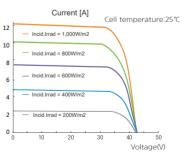
Nominal Operating Cell Temperature	42.3°C ( ±2°C )
Operating Temperature	-40 ~ 85 °C
Maximum System Voltage	DC 1,500 / 1,000 (IEC)
Series Fuse Rating [A]	25
Maximum Surface Load Capacity	Front 5,400 Pa Rear 2 400 Pa

# Module Diagram (Unit: mm)



### **I-V Curves**







Manufactured in China

