







Stainless Solid

Integrated Solid

Key Features

- Daily ice production of up to 39 lb of ice
- Up to 23 lb in ice storage capacity
- Clear ice cube dimensions: 3/4" W x 3/4" H x 3/4" L
- Silent setting temporarily suspends ice making for 3 hours
- Digital Touch Pad Control
- Indicator alert notifies user when cleaning is needed
- Black interior
- Bright white LED lighting

- Clear heavy duty ice scoop included
- Drain required
- Factory installed drain pump
- Stainless steel handle (1/8" diameter)
- Field reversible door is shipped right-hand hinged
- Built-in or freestanding
- Four adjustable leveling legs

Model Details

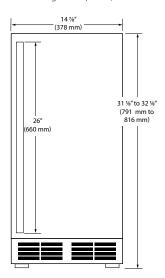
Model	Voltage/Hz	Door Swing	Pump	Finish	Shipping Weight
UACP115-SS01A	115 / 60	Field Reversible	Pump Included	Stainless Solid	125 lb
UACP115-IS01A	115 / 60	Field Reversible	Pump Included	Integrated Solid	125 lb

Accessories

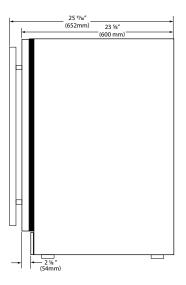
Model	Description	Finish	Shipping Weight
ULACLRCLEAN	Clear Ice Machine Cleaner	N/A	1 lb
ULAWATERHOOKUP	Braided Water Supply Line Kit	N/A	2 lb

Front

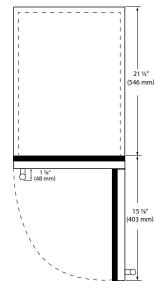
Dimensions shown apply to all finishes, including Integrated (INT) models with 3/4" integrated panel/frame installed.



Side



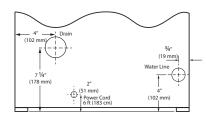
Top



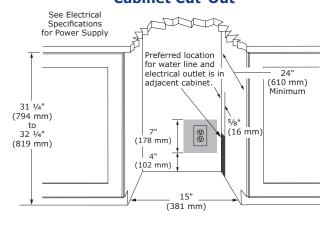
Specifications

ACP115		
3.0		
3.5		
Digital Touch Pad		
N/A		
23 5/8"		
31 1/8"		
14 7/8"		
N/A		
39 lb		
23 lb		
29 ²¹ / ₃₂ " / 753mm		
³ / ₄ " / 20 mm		
Solid Panel		
14 %" / 371mm		
125 lb		
R600a		
Yes		

Back



Cabinet Cut-Out



Warranty

- 1 Year (parts & labor) / 5 year sealed system (parts)
- Additional 1 Year (parts & labor) warranty at no cost with product registration

See complete warranty for details



Installation Notes

- No additional clearance is needed for ventilation
- Do not obstruct front grille air flow





