





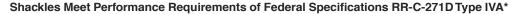
Anchor Shackles

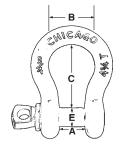
Drop Forged

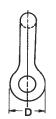




Size, working load limit, and trademark are permanently marked on all shackles. All shackles and pins are heat treated. Loads are based on a safety factor of 6 to 1, except (**) which is 5 to 1. When tested all shackles are pulled at a uniform rate of speed in a direct tension.







Anchor –Round Pin –Screw Pin –Safety Working Dimensions – Inches Estir									Estimated
Load	Inside O.D. Pin or							Pin or	Weight
Limit	Size	Width @	Tol.	Width @	Length	Tol.	Eyes	Bolt Dia.	Per 100
in Tons	Dia.	Eyes (A)	±	Bow (B)	(C)	±	(D)	(E)	in lbs.
1/3	3/16"	3/8"	1/16"	9/16"	7/8"	1/16"	5/8"	1/4"	7
1/2	1/4"	15/32"	1/16"	3/4"	1-1/8"	1/16"	3/4"	5/16"	13.5
3/4	5/16"	17/32"	1/16"	15/16"	1-1/4"	1/16"	7/8"	3/8"	22
1	3/8"	21/32"	1/16"	1-1/8"	1-7/16"	1/8"	1"	7/16"	33
1-1/2	7/16"	23/32"	1/16"	1-5/16"	1-11/16"	1/8"	1-1/8"	1/2"	53.5
2	1/2"	13/16"	1/16"	1-1/2"	1-15/16"	1/8"	1-1/4"	5/8"	76.5
3-1/4	5/8"	1-1/16"	1/16"	1-7/8"	2-1/2"	1/8"	1-11/16"	3/4"	150.5
4-3/4	3/4"	1-1/4"	1/16"	2"	3"	1/4"	1-7/8"	7/8"	245.5
6-1/2	7/8"	1-7/16"	1/16"	2-5/8"	3-1/4"	1/4"	2-1/8"	1"	375
8-1/2	1"	1-11/16"	1/16"	2-3/4"	3-3/4"	1/4"	2-1/2"	1-1/8"	537.5
9-1/2	1-1/8"	1-13/16"	1/16"	2-15/16"	4-1/4"	1/4"	2-5/8"	1-1/4"	765
12	1-1/4"	2"	1/16"	3-1/4"	4-1/2"	1/4"	3"	1-3/8"	1007.5
13 1/2	**1-3/8"	2-1/4"	1/8"	3-1/2"	5-1/4"	1/4"	3-1/4"	1-1/2"	1232.5
17	1-1/2"	2-3/8"	1/8"	3-3/4"	5-3/4"	1/4"	3-1/2"	1-5/8"	1777.5

WARNING:

Any deviations such as angular lifts, shock loads, modification of the basic forging, etc., will result in drastically reduced working load limits.

All types of shackles are available in a self-colored or hot galvanized finish. When ordering specify the size, finish, and type of shackle. Other rust preventative coatings are available on a special basis.

Safety shackles are of the same specifications as the regular types except for the bolt, nut and cotter.

*Class 2

*Class 1







*Class 3



ROUND PIN

		375.00
	Galvanized	Self-Colored
Size	Part No.	Part No.
3/16"	21105 5	21005 8
1/4"	211109	21010 2
5/16"	21115 4	21015 7
3/8"	21120 8	21020 1
7/16"	21125 3	21025 6
1/2"	21130 7	21030 0
5/8"	21135 2	21035 5
3/4"	21140 6	21040 9
7/8"	21145 1	21045 4
1"	21150 5	21050 8
1-1/8"	21155 0	21055 3
1-1/4"	21160 4	21060 7
1-3/8"	21165 9	21065 2
1-1/2"	21170 3	21070 6

SCREW PIN

	Galvanized	Self-Calored	
C	Part	Part	
Size	No.	No.	
3/16"	20105 6	20005 9	
1/4"	20110 0	20010 3	
5/16"	20115 5	20015 8	
3/8"	20120 9	20020 2	
7/16"	20125 4	20025 7	
1/2"	20130 8	20030 1	
5/8"	20135 3	20035 6	
3/4"	20140 7	20040 0	
7/8"	20145 2	20045 5	
1"	20150 6	20050 9	
1-1/8"	20155 1	20055 4	
1-1/4"	20160 5	20060 8	
1-3/8"	20165 0	20065 3	
1-1/2"	20170 4	20070 7	

SAFFTY

	Galvanized	Self-Colored			
Size	Part	Part			
o ze	No.	No.			
1/4"	20610 5	20510 8			
5/16"	20615 0	20515 3			
3/8"	20620 4	20520 7			
7/16"	20625 9	20525 2			
1/2"	20630 3	20530 6			
5/8"	20635 8	20535 1			
3/4"	20640 2	20540 5			
7/8"	20645 7	20545 0			
1"	20650 1	20550 4			
1-1/8"	20655 6	20555 9			
1-1/4"	20660 0	20560 3			
1-1/2"	20670 9	20570 2			