


INDEX

SECTION



FLUSH / RECESS MOUNT HANDLES





-120-





DROP T-HANDLE LOCK

KEY LOCKING WITH TONGUE

- Very Common
- Adjustable Tongue

SH-062ZN

SH-062SS Stainless Steel (most common)

DROP T-HANDLE LOCK

KEY LOCKING WITH SQUARE SHAFT

• For Handle Accessories - see Page A3

SH-093SS Stainless Steel







POP-OUT T HANDLE LOCK

KEY LOCKING PUSH BUTTON - SEMI FLUSH

- Very Watertight
- Very Secure difficult to break into
- For Handle Accessories see Page A3


SH-203C Chrome SH-203B **Black Coated**

SWING HANDLE

KEY LOCKING PUSH BUTTON - SEMI FLUSH

- Compact, Strong & Waterproof to IP65
- Virtually Vandal-Proof
- Unique Key Style for greater security
- For Handle Accessories see Page A3

SH-208 Chrome





DROP T-HANDLE 3PT ARM LOCK ASSY

- Key Locking
- Supplied with Handle, Arms & Fixing Bolts

SH-021SS Stainless Steel



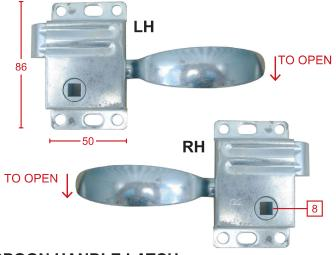


FULL CHROME WHALE TAIL DROP T COMPRESSION LOCK

- Key Locking
- Supplied with Handle, Arms & Fixing Bolts

SH-064 Chrome





SPOON HANDLE LATCH

 Can be used as a latch on its own or Coupled with any handle with 8mm shaft to create a latch with a handle on both sides of the door

| SH-017LH | Left Hand | Zinc |
|----------|------------|------|
| SH-017RH | Right Hand | Zinc |

HANDLE ACCESSORIES

ALL ACCESSORIES FIT HANDLES WITH 8mm SHAFT



LATCH LEG PRESSED METAL

Multiple Position Hole

SH-116

Zinc



SH-085 Zinc



• One side of latch leg can be used as a handle

SH-015 Zinc



ARM LOCK SET

Supplied as 3 Point

• If only 2 point arms are required, tongue can be docked

SH-115

Zinc



BUDGET LOCK

SH-120

Zinc

SLAM LATCHES & TRIGGER LATCHES



SLAM LATCH

KEY LOCKING FLUSH MOUNT

Most Common

SH-063ZN Zinc

SH-063SS Stainless Steel



SLAM LATCH

KEY LOCKING FLUSH MOUNT

Large Size

SH-064SS Stainless Steel



SLAM LATCH

INTERNAL RELEASE FLUSH MOUNT

 Internal knob allows door to be opened from the inside even if locked with key

SH-065 Zinc





TRIGGER LATCH

KEY LOCKING PUSH BUTTON - FLUSH MOUNT

- Popular
- Supplied with mounting bracket & rubber seal

| SH-195B | Black |
|---------|--------|
| SH-195C | Chrome |
| | |

CAM LOCKS



CAM LOCK

KEY LOCKING

Supplied with locking nut

| SH-084/16 | D = 16mm |
|-----------|----------|
| SH-084/19 | D = 19mm |
| SH-084/22 | D = 22mm |

GUN SAFE LOCKS

GUN SAFE LOCK ASSEMBLY


- Suitable lock & anti-drill plate as specified by the Firearms Act 1996*
- Sold as single or in a keyed-alike pair

SH-108 1 X Drill Plate, Lock & Strap

NOTE: A & B CATEGORIES ALSO REQUIRE:

- * 3 POINT LOCKING MECHANISM (SEE SH-115 ON PAGE A3)
- * A PADLOCKING "LEVER HANDLE" (SEE SH-106 ON PAGE A2)

SEE FIREARMS ACT 1996 FOR FULL DETAILS*





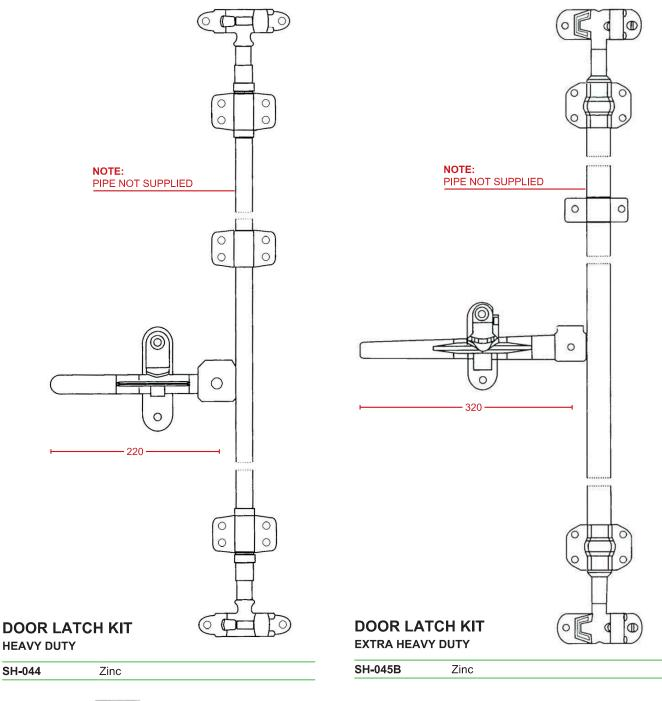
AMMO DOOR LOCK

 Suitable lock for ammunition safe.
 Ammunition Safe may be required to be seperate from firearms safe - see the Firearms ACT 1996 for full details*

SH-109

^{*} The above information is only a general guide to the products advertised. It is the responsibility of the customer to ensure that the applicable Government requirements are met (eg. Firearms Act 1996) and to select the appropriate Gun-Safe hardware. E.&O.E.

PANTECH / CONTAINER STYLE DOOR LATCHES





DOOR LATCH KIT

RECESS / INTERNAL MOUNT

- Locking mechanism mounts on the inside of door
- Only the recess mount handle is visible from outside

SH-211 Stainless Steel

CHEST HANDLES - DROP STYLE





CHEST HANDLE

| 2 PEICE | |
|---------|--|
|---------|--|

| SH-077 | Zinc | D = 80mm |
|-----------|-----------|----------|
| SH-077SML | Zinc | D = 60mm |
| SH-077SS | Stainless | D = 80mm |

CHEST HANDLE

H/DUTY

SH-072 Zinc

CHEST HANDLES - SPRING LOADED

153



CHEST HANDLE

H/DUTY SPRING LOADED FLUSH MOUNT

115 **SH-070** Zind

90



CHEST HANDLE

105 EXTRA H/DUTY SPRING LOADED

SH-071 Zir

CHEST HANDLE H/DUTY SPRING LOADED

SH-078 Zinc

PULL HANDLES





PULL HANDLE

SH-076A

Chrome


PULL HANDLE

SH-073

Plastic

LATCHES, CATCHES & FASTENERS

OVERCENTRE LATCHES



LATCH & CATCH

ADJUSTABLE

- Very Common Style
- Can be Pad-Locked

| SH-025B | Zinc | D= 98 - 105 |
|-----------|-----------|--------------------|
| SH-025BSS | Stainless | D= 98 - 105 |
| SH-026 | Zinc | D= 130 - 145 |
| SH-026SS | Stainless | D= 130 - 145 |
| SH-028 | Zinc | D= 170 - 185 |
| SH-028SS | Stainless | D= 170 - 185 |

NOTE: "D" Dimensions are approximate only



LATCH & CATCH NON ADJUSTABLE - SMALL

Can be Pad-Locked

| SH-029 | Zinc | |
|--------|------|--|



NON-ADJUSTABLE

Can be Pad-Locked

SH-030 Zinc



Key Locking

| | - | _ | |
|----|-----|---|-------|
| SH | U33 | | Zinc |
| | UJZ | | ZIIIC |



HEAVY DUTY- ADJUSTABLE

Pressed Handle

| SH-110 | Zinc | |
|--------|------|--|
| | | |



LATCH & CATCH EXTRA HEAVY DUTY - ADJUSTABLE

Pressed Handle

SH-112 Black




LATCH & CATCH

EXTRA HEAVY DUTY - ADJUSTABLE

Solid Handle

SH-113 Black



LATCH & CATCH **EXTRA H/DUTY SPRING TENSIONED**


- Supplied as one piece
- Catch Hook or back plate can be cut off as required

SH-172 Zinc

LATCHES, CATCHES & FASTENERS

ANTI-LOOSE FASTENERS







ANTI-LOOSE FASTENER

WELD ON

SH-036A Zinc

ANTI-LOOSE FASTENER

BOLT ON


SH-036B Zinc 25mm Thread
SH-036C Zinc 60mm Thread

ANTI-LOOSE FASTENER

MINI BOLT ON

SH-171 Zinc


CORNER FASTENERS



CORNER FASTENER

WELD - ON

| SH-033SET | FULL SET |
|-----------|---------------------------|
| | 2 X LH Latch & Catch |
| | 2 X RH Latch & Catch |
| SH-033LH | 1 X LH Latch & Catch Only |
| SH-033RH | 1 X RH Latch & Catch Only |





BOLT - ON

| SH-034SET | FULL SET |
|-----------|---------------------------|
| | 2 X LH Latch & Catch |
| | 2 X RH Latch & Catch |
| SH-034LH | 1 X LH Latch & Catch Only |
| SH-034RH | 1 X RH Latch & Catch Only |



CORNER FASTENER

MINI - ZINC

- Universal LH or RH Application
- Weld-on or Bolt-on

SH-035 1 X Latch & Catch

DOOR HOLDS



DOOR HOLD - PLUG STYLE

- Holder: Rubber with steel base
- Plug: All plastic

SH-122



DOOR HOLD - T HOOK STYLE HEAVY DUTY

Holder incorporates retaining spring

SH-040 Stainless steel

BONNET CATCH



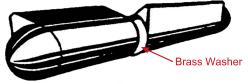
BONNET CATCH

RUBBER

SH-117

D 1 HINGES

BULLET STYLE HINGES



BULLET STYLE HINGE

- Very Popular
- Simple, Robust, Universal







| DIMENSIONS | | | | | | | | | |
|------------|--------|--------|--------|--------------|--------|------------|--------|--------|--------|
| P/No. | SH-139 | SH-140 | SH-141 | SH-142 | SH-143 | SH-144 | SH-145 | SH-146 | SH-147 |
| L mm | 40 | 60 | 80 | 80 Brass Pin | 100 | 100 H/Duty | 120 | 150 | 200 |
| D mm | 8 | 10 | 13 | 13 | 16 | 20 | 16 | 20 | 23 |
| P mm | 5 | 6 | 8 | 8 | 10 | 14 | 11 | 13 | 16 |

ALL BULLET STYLE HINGES ARE MILD STEEL WITH MILD STEEL PIN UNLESS OTHERWISE STATED.


BALL BEARING HINGES



BALL BEARING HINGE HIDUTY CYLINDRICAL STYLE

- Sold per PR
- Ball Bearing enclosed in each end

SH-001 Zinc



BALL BEARING HINGE HIDUTY BUTT STYLE

- Sold per PR of 2 x LH or 2 x RH
- Ball Bearing enclosed in each end

SH-002LH Zinc LH SH-002RH Zinc RH



- Sold per PR OF 2 X LH or 2 X RH
- Ball Bearing enclosed in end

| SH-210 | Zinc | LH |
|--------|------|----|
| SH-209 | Zinc | RH |

WELD-ON FARM HINGES



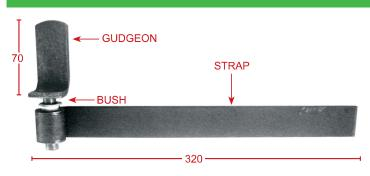



WELD-ON "FARM" HINGE

Zinc

SH-127 L= 95 P=16 T=3 **SH-196** L=120 P=20 T=5 HINGES D 2

SIDEBOARD HINGES





SIDEBOARD HINGE

STRAP STYLE 3PC

| SH-107 | Strap, Gudgeon & Bush (Black) |
|---------|-------------------------------|
| SH-107B | Spare Bush only |

SIDEBOARD HINGE

CAST STYLE 2PC

SH-206 Black

HEAVY DUTY DOOR HINGES



DOOR HINGE

OFFSET

SH-052 Zinc



DOOR HINGE

STRAIGHT

SH-053 Zinc



DOOR HINGE

BENT

SH-054 Zinc



DOOR HINGE

EXTRA H/DUTY

SH-048 Zinc



DOOR HINGE

EXTRA H/DUTY

SH-050 Zinc



DOOR HINGE

EXTRA H/DUTY

SH-051 Zinc

CABINET HINGE



Supplied with fixing bolts

| SH-105 | Chrome D=50 |
|--------|-------------|
| SH-104 | Chrome D=82 |

CHROME HINGE






CHROME HINGE

Sold Per each

| SH-132LH | L/H |
|----------|-----|
| SH-132RH | R/H |

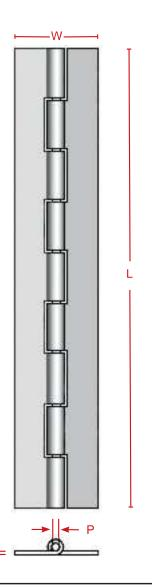
D 3 HINGES

BUTT HINGES



| P/No. | TYPE | L | w | Т |
|--------|-----------------|-----|-----|-----|
| SH-162 | Mild Steel | 70 | 50 | 1.6 |
| SH-161 | Mild Steel | 85 | 60 | 1.6 |
| SH-159 | Mild Steel | 100 | 75 | 1.6 |
| SH-160 | Zinc | 100 | 75 | 1.6 |
| SH-158 | Mild Steel | 100 | 75 | 2.5 |
| SH-157 | Mild Steel | 100 | 100 | 2.5 |
| SH-180 | Stainless Steel | 50 | 40 | 1.2 |
| SH-179 | Stainless Steel | 75 | 50 | 1.6 |
| SH-178 | Stainless Steel | 100 | 75 | 1.8 |

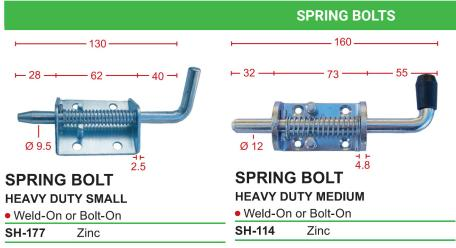
CONTINUOUS HINGES



| P/No. | TYPE | L | w | Т | Р |
|---------|---------------------------|------|-----|-----|------|
| SH-148 | Mild Steel | 1800 | 38 | 1.2 | 3.15 |
| SH-149 | Mild Steel | 1800 | 50 | 1.8 | 6.3 |
| SH-150 | Mild Steel W/Brass Pin | 1800 | 50 | 1.5 | 5.0 |
| SH-150G | Galvanised W/Brass Pin | 1800 | 50 | 1.5 | 5.0 |
| SH-152 | Mild Steel | 1800 | 101 | 3.0 | 8.0 |
| SH-154 | Stainless Steel | 1800 | 38 | 1.5 | 5.0 |
| SH-155 | Stainless steel | 1800 | 50 | 1.8 | 6.3 |

Note: P dimensions may vary slightly due to different manufacturers.

BOLTS, HASPS & RINGS






SPRING BOLT HEAVY DUTY LARGE

• Weld-On or Bolt-On

SH-169 Zinc






STRIKER PLATE

- Weld-On
- Suits SH-124A Spring Bolt

SH-124B Zinc



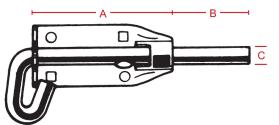


STRIKER PLATE

- Weld-On
- Suits SH-125A Spring Bolt

SH-125B Zinc

PAD BOLTS




| 0 |
|---|
| 9 |

| P/No. | FINISH | TYPE | Α | В | С |
|--------|--------|------------|-----|----|----|
| SH-080 | Zinc | Single Eye | 70 | 30 | 8 |
| SH-081 | Zinc | Single Eye | 110 | 25 | 8 |
| SH-170 | Zinc | Double Eye | 90 | 70 | 12 |

BOLTS, HASPS & RINGS

HASP & STAPLES



HASP & STAPLE

MEDIUM DUTY

Zinc



HASP & STAPLE

EXTRA HEAVY DUTY

Zinc with Brass Pin

| | L1 | L2 | W | T | | L1 | L2 | W | Т |
|--------|----|-----|----|-----|---------|-----|----|----|-----|
| SH-055 | 43 | 120 | 36 | 1.6 | SH-057 | 100 | 85 | 48 | 3.5 |
| SH-056 | 43 | 155 | 36 | 1.6 | SH-059C | 140 | 95 | 50 | 4.5 |

LASHING RINGS





LASHING RING - SMALL

 Supplied with plastic semi-flush mounting bracket which can be used or discarded as required.

SH-192

Zinc

LASHING RING - MEDIUM

Flush Mount

SH-041B

Zinc



LASHING RING - LARGE

• Flush Mount

• Ring is non-removable (secured by a pin)

SH-042 Zinc

EXTRA HEAVY DUTY

115 0 36 0 36

LASHING RING - LARGE EXTRA HEAVY DUTY - LARGE PAN

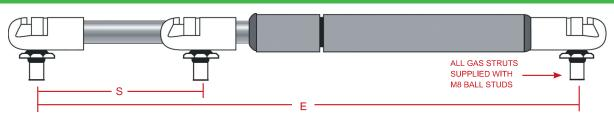
- Flush Mount
- Ring is removable (secured by a bolt)

SH-079

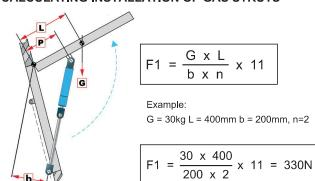
Zinc

SPECIALISED HARDWARE

GAS STRUTS



CALCULATING INSTALLATION OF GAS STRUTS



- **F1** = Pressure required for each gas strut (in Newtons)
- **G** = Weight of flap in kg at the centre of gravity of the flap, allowing for door locks etc
- L = Distance from centre of gravity to pivot point in mm
- **b** = Effective lever arm of gas strut in mm, flap open
- **n** = Number of gas struts (normally 2 per flap)
- 11 = Conversion factor from kg to N + safety margin
- **P** = Distance from pivot point to point of attachment of gas strut approx 2/3L

| P/No: | E=EXTENDED LENGTH (mm) | S=STROKE (mm) | PRESSURE (N) |
|--------------|---------------------------|------------------|-----------------------------------|
| SH-181/ | 315 | 120 | 100 / 200 /250 |
| SH-164/ | 431 | 170 | 130 / 250 / 400 |
| SH-165/ | 501 | 200 | 150 / 250 / 350 / 450 / 600 / 900 |
| SH-204 & 205 | 705 | 300 | 350 (SH-204) / 600 (SH-205) |
| SH-168/ | 915 | 400 | 350 / 600 / 800 / 1000 |

9.81 Newtons = 1 Kilogram force



M8 BALL STUDS FOR GAS STRUTS

| SH-212 | 10mm Ball | |
|--------|-----------|--|
| SH-213 | 13mm Ball | |
| | | |



M8 NYLOC NUT FOR BALL STUDS

SH-214

NOTE: Due to the complexities involved in calculating the exact size & pressure of Gas Struts required, JAYMAC will **NOT** be held responsible if any Gas Strut supplied does not suit the intended application. Returns of Gas Struts will be accepted provided they are in original condition and any freight costs are paid by the customer.

ADHESIVE TAPE



MEDIUM HARDNESS POLYETHYLENE FOAM

SELF-ADHESIVE• Applications include sealing, gasketing, baffling, cushioning and insulating

| SH-135 | 12mm X 6.4mm X 15mtr |
|--------|----------------------|
| SH-198 | 24mm X 3.2mm X 23mtr |
| SH-193 | 24mm X 6.4mm X 15mtr |
| SH-136 | 24mm X 9.5mm X 7mtr |

HEAVY DENSITY VINYL


SELF-ADHESIVE

• High density for durability & higher water proof protection etc

| SH-202 | 18mm X 3.2mm X 15Mtr |
|--------|----------------------|
| | |

MISCELLANEOUS

PINCHWELD RUBBER SEAL



Note: Dimensions are for indication only and may vary

DRAWER SLIDES



| H/D SERIES - RATED AT 45KG / PR | | | | | |
|---------------------------------|-----|------|----|--|--|
| P/No: | Α | В | С | | |
| SH-186 | 250 | 500 | 45 | | |
| SH-187 | 350 | 700 | 45 | | |
| SH-188 | 450 | 900 | 45 | | |
| SH-189 | 550 | 1100 | 45 | | |

| EXTRA H/D SERIES - RATED AT 100KG / PR | | | | | |
|--|-----|------|----|--|--|
| P/No: | Α | В | С | | |
| SH-183B | 500 | 1000 | 75 | | |
| SH-184B | 600 | 1200 | 75 | | |


Other size drawer slides available on request

VENTS



ROTATING VENT

PLASTIC SH-134









RAT TRAP VENT

SH-089 A =238 B =148 SH-090 A =265 B =215



LOUVRE VENT ALUMINIUM

SH-207

185 185

SH-038