**Step 1:**Connect the supplied USB cable to the C2 controller and a Windows PC or Laptop as shown.



Step 2:
Go to <a href="https://slexineb.com">www.flexineb.com</a> website, click on Support tab - Firmware Update
Or click this link <a href="https://flexineb.com/pages/firmware-update">https://flexineb.com/pages/firmware-update</a>

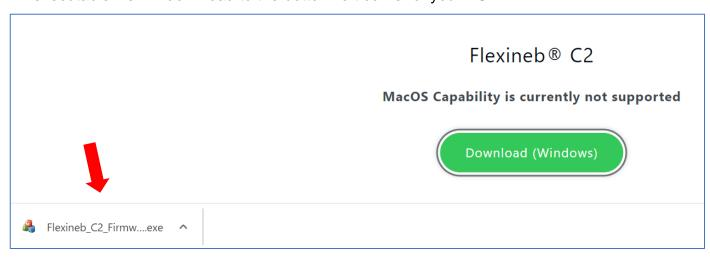
Step 3:
Click on Download (Windows).



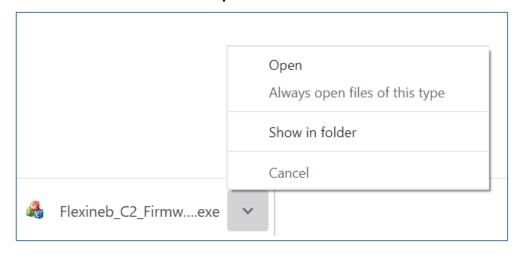
June 2023 Page **1** of **3** 

## Flexineb C2 Firmware Update Instructions

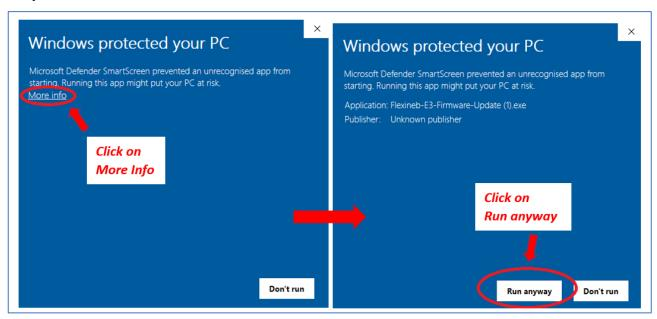
**Step 4:**An executable file will download to the bottom left corner of your PC.



Step 5:
Click on the Λ arrow and then Open.



## Step 6:



June 2023 Page **2** of **3** 

## Flexineb C2 Firmware Update Instructions

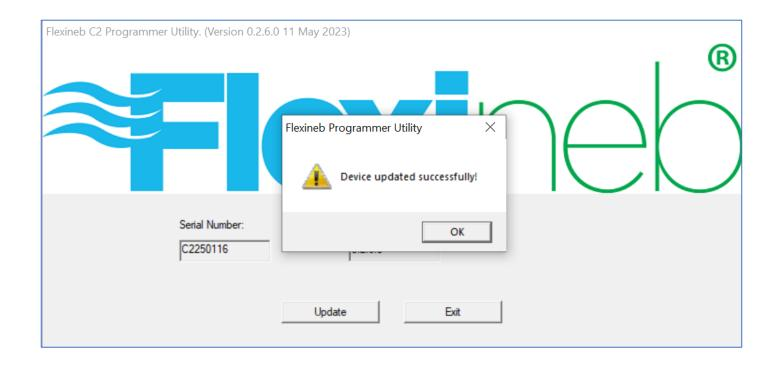
**Step 7:**The program will search for your C2 unit before proceeding to the **Update** function. Click on **Update**.



Step 8:

Device updated successfully message appears.

Click OK and then Exit to complete the update.



Unplug the USB cable to complete the update process.

**END** 

June 2023 Page **3** of **3**