


DUOMO PICCOLO WALL SCONCE 220-240V (E27)(IP20)

PRODUCT CODE: E27DPSCBR / E27DPSC-WHITE

Installation guide





DANGER electric shock risk. Installation must be conducted by a licensed electrician.

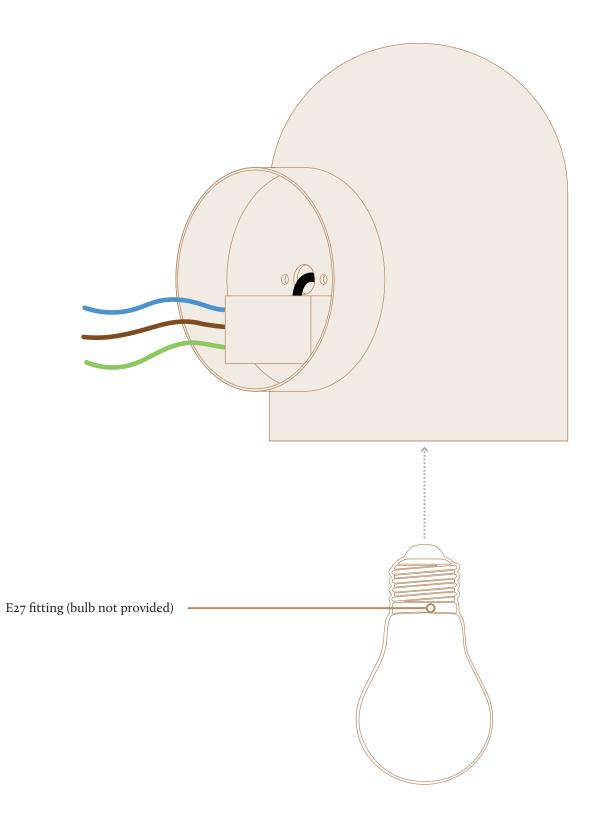
DUOMO PICCOLO WALL SCONCE

Installation guide



DANGER electric shock risk. Installation must be conducted by a licensed electrician.

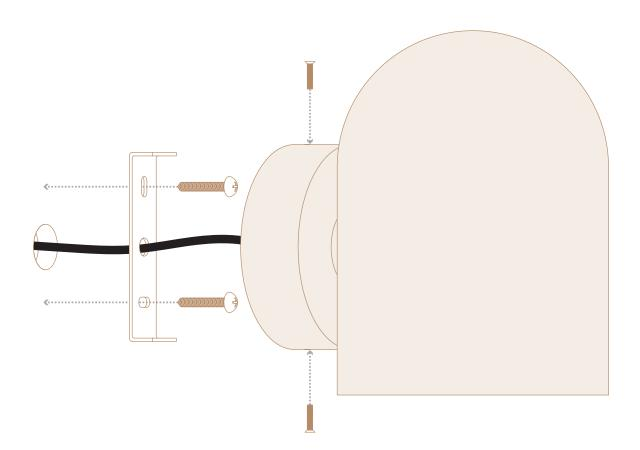
STAGE 1: WIRE FITTING





DANGER electric shock risk. Installation must be conducted by a licensed electrician.

STAGE 2: INSTALL FITTING



$\int_{-\infty}^{\infty}$ Ensure gloves are worn when handling natural brass products.

- I: Remove all items from box.
- 2: Using HEX key provided, remove M3 brass screws from top and bottom of fitting.
- 3: (Optional) If installing to plaster board pre-drill and install wall plugs into wall.
- 4: Install wall plate to wall using timber screws provided.
- 5: Wire fitting as shown on opposite page.
- 6: Install fitting onto wall bracket and secure M3 brass screws to top and bottom of fitting.
- 7: Wipe down fitting with clean dry cloth.
- 8: Install E27 light bulb. (not provided)
- 9: Test fitting.