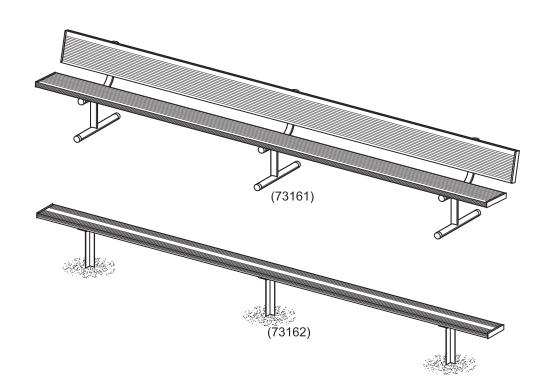
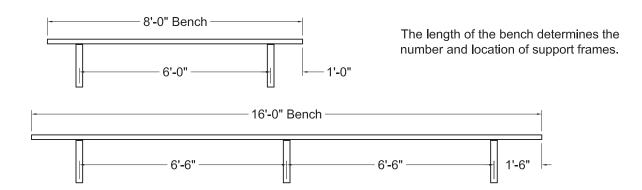


Bench Installation No. 72082, 72162 Stationary Player Benches No. 72081, 72161 Portable Player Benches No. 73082, 73162 Stationary Park Benches No. 73081, 73161 Portable Park Benches





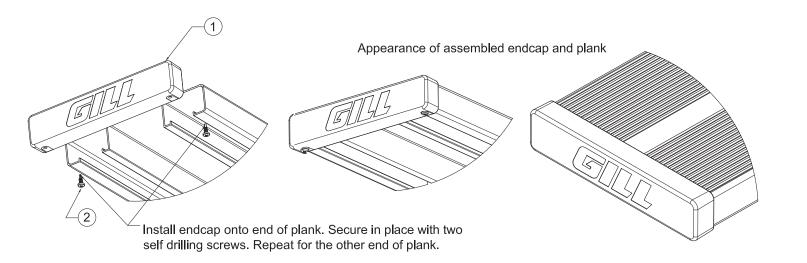
Check all parts against the appropriate Parts List to make sure all have been included.

PARTS LIST-STATIONARY			
72 082	72 162		DESCRIPTION
QTY.	QTY.		
2	3	FRME 70 2G	BENCH SUPPORT FRAME
1		M860 08	PLANK: 8' Lg.
	1	M860 16	PLANK: 16' Lg.
2	2	ECAP 380 11	END CAP for PLANK
4	4	HDWE 06228	#10 x 5/8" SELF DRILLING PAN HEAD SCREW
4	6	CLMP 380 10	PLANK CLAMP with HARDWARE
4	6	HDWE 03015 0E0	5/16" LOCKING CAP NUT

	PARTS LIST—PORTABLE		
72 081	72 161		DESCRIPTION
QTY.	QTY.		
2	3	FRME 70 11	BENCH SUPPORT FRAME
1		M860 08	PLANK: 8' Lg.
	1	M860 16	PLANK: 16' Lg.
2	2	ECAP 380 11	END CAP for PLANK
4	4	HDWE 06228	#10 x 5/8" SELF DRILLING PAN HEAD SCREW
4	6	CLMP 380 10	PLANK CLAMP with HARDWARE
4	6	HDWE 03015 0E0	5/16" LOCKING CAP NUT
4	6	FEET 00002 000	RUBBER FOOT
8	12	HDWE 06059 0E0	#10-24 x 3/4" Lg. SELF-TAPPING SCREW
8	12	PCAP 00049 002	TUBE PLUG

		DADTC LICT	CTATIONADY MITH DACK
		PARIS LISI-	STATIONARY WITH BACK
73	73		
082	162		DESCRIPTION
QTY.	QTY.		
2	3	FRME 71 2G	BENCH SUPPORT FRAME
2		M860 08	PLANK: 8' Lg.
	2	M860 16	PLANK: 16' Lg.
4	4	ECAP 380 11	END CAP for PLANK
8	8	HDWE 06228	#10 x 5/8" SELF DRILLING PAN HEAD SCREW
8	12	CLMP 380 10	PLANK CLAMP with HARDWARE
8	12	HDWE 02076 0E0	5/16" x 3½" Lg. CARRIAGE BOLT (Grade 5)
8	12	HDWE 03015 0E0	5/16" LOCKING CAP NUT
4	6	PCAP 00161	PIPE CAP
2	3	HDWE 01253 0E0	HEX HD CAP SCREW- 5/16" X 4" (Grade 5)
2	3	HDWE 03001 0E0	HEX NUT- 5/16"

	PARTS LIST-PORTABLE WITH BACK		
73 081	73 161	DESCRIPTION	
QTY.	QTY.		
2	3	FRME 71 1G	BENCH SUPPORT FRAME
2		М860 08	PLANK: 8' Lg.
	2	M860 16	PLANK: 16' Lg.
4	4	ECAP 380 11	END CAP for PLANK
8	8	HDWE 06228	#10 x 5/8" SELF DRILLING PAN HEAD SCREW
8	12	CLMP 380 10	PLANK CLAMP with HARDWARE
8	12	HDWE 02076 0E0	5/16" x 3½" Lg. CARRIAGE BOLT (Grade 5)
8	12	HDWE 03015 0E0	5/16" LOCKING CAP NUT
8	12	PCAP 00161	PIPE CAP

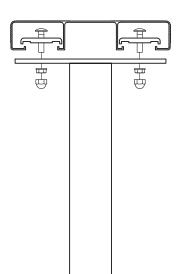


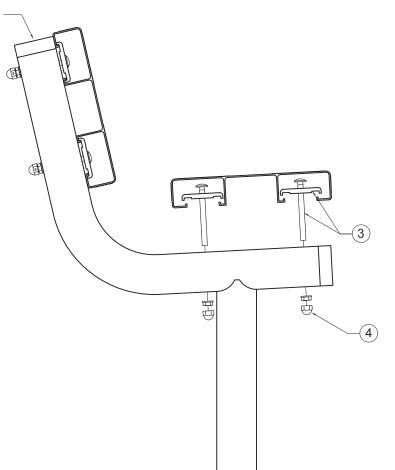
	#	PART NUMBER	DESCRIPTION
	1	ECAP 380 11	END CAP for PLANK
	2	HDWE 06228	#10 x 5/8" SELF DRILLING SCREW
	3	CLMP 380 10	PLANK CLAMP with HARDWARE
ĺ	4	HDWE 03015 0E0	5/16" LOCKING CAP NUT
ı	5	DCVD 00040 003	TURE DUUC

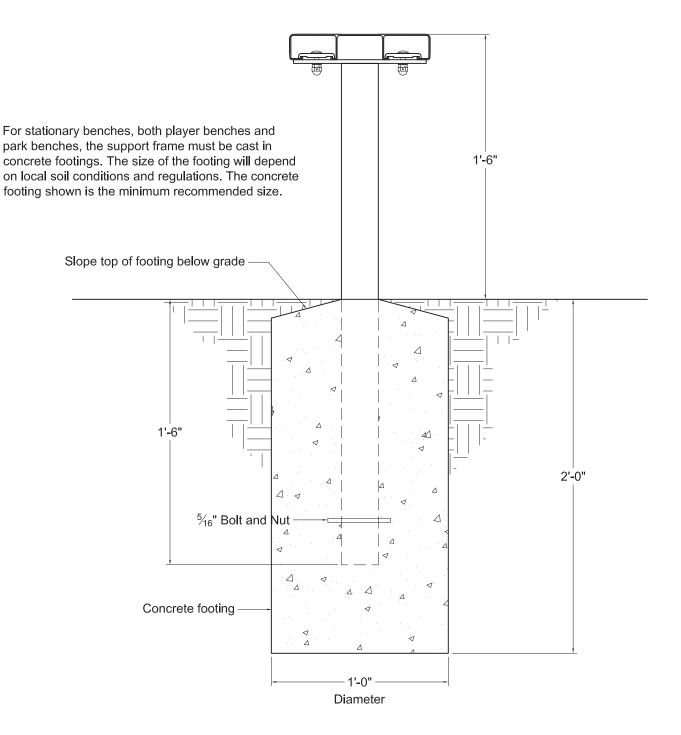
Cap the ends of the frame with provided

(5) pipe caps before attaching planks.

Fasten the planks to the support frames with the plank clamp, carriage bolt, flange nut, and cap nut. The park benches will need to use the $3\frac{1}{2}$ " carriage bolt.







WARNING: This product can expose you to Titanium Dioxide, which is known to the State of California to cause cancer. For more information go to www.p65warnings.ca.gov.



GILL ATHLETICS, INC.
601 MERCURY DRIVE, CHAMPAIGN, ILLINOIS 61822 USA
PHONE (800) 637-3090
FAX (217) 239-2255
www.gillathletics.com