

X1





SonoScape Medical Corp. 2F, 12th Building, Shenzhen Software Park Phase II, Keji Middle 2nd Road, Shenzhen, China Tel: +86-755-26722890 Fax: +86-755-26722850 Email: market@sonoscape.net www.sonoscape.com

U-X120200610



The X1 continues Sonoscape's superior imaging technology and efficient workflow, providing users with an incredible experience during various ultrasound examinations. With excellent B Mode and blood flow performance, advanced imaging optimization tools and useful preset system, X1 comes to be the best combination of performance and value of laptop color Doppler ultrasound.

Refreshing Design

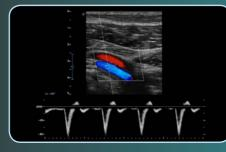
- Compact magnesium-alloy body
- 15.6-inch anti-glare HD Screen
- Extremely light weight
- Noiseless system
- Backlit keyboard and intelligent panel

User Friendly

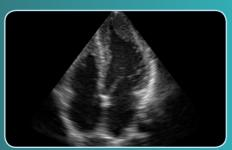
- Quick wake-up from standby mode within seconds
- Long-lasting battery for 90 min scanning
- DICOM
- Extended probe connector
- 500GB HDD / 250GB SSD
- Integrated trolley with height adjustment
- Comfortable backpack and traveling case



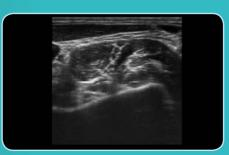












Advanced Imaging Optimization Technology

- μ-scan
- Spatial Compound Imaging
- Pulse Inversion Harmonic
- Widescan
- PW / CW Doppler
- SR-flow

Smart Diagnosis Tools

- Auto Pleural Line
- Auto B Line
- Auto Trace
- Auto IMT
- Panoramic Imaging
- Vis-Needle
- Sono-Help