

Home Garden ORGANIC MINERALS®

& Liquid FERTILISERs

Healthy Gardens = Healthy People

Eco-Growth produces a range of fertilisers that are natural / registered Organic, for growing healthy strong plants and build your soils natural fertility. Our products are manufactured from natural materials that are friendly to the environment!

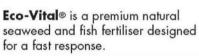


Eco-Wet not only breaks water repellence instantly, but it holds in water and fertiliser like a sponge.

This allows **Eco-Wet** to re-wet the soil repeatedly - even from dry conditions!

E BOTTLE WELL BEFORE OPENING)
TL
The perfect
water-wise
1

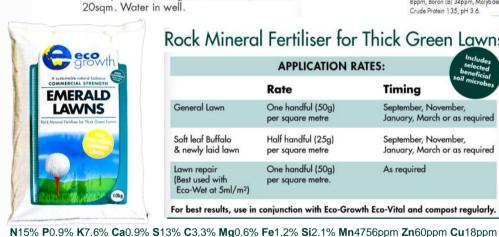
Directions: For maximum efficiency, wet lawn or garden area first, then apply Eco-Wet at 60mL per 9L watering can or bucket, to cover





	Per Ltr	Notes	Timing
Vegetables	Foliar 10mL	Cover foilage	Fortnightly
	Soil 15mL Sqm	until drip point	as required
Lawn	Foliar 15mL Sqm	Water in well	As required
Seedlings	Foliar 5mL	Cover foilage until drip point	Fortnightly
Roses/Flowers	Foliar 10mL	Cover foilage	Fortnightly
	Soil 20mL Sqm	until drip point	as required
Fruit Trees	Foliar 10mL	Cover foilage	Fortnightly
	Soil 20mL Sqm	until drip point	as required
Palms	Foliar 10mL	Cover foilage	Fortnightly
(Soil Drench)	Soil 25mL	until drip point	as required

Typical Analysis: Nitrogen (N) 2.1%, Phosphorus (P) 0.6%, Potossium (K) 0.4%, Calcium (Ca) 0.5%, Magnesium (Mg) 0.2%, Sodium (Na) 0.3%, Iron (Fe) 722ppm Manganese (Mn) 704ppm, Zinc (Zn) 705ppm, Copper (Cu) 730ppm, Cobalt (Co) 8ppm, Boron (B) 34ppm, Molybdenum (Mo) 1.3ppm, Selenium (Se) 1.3ppm



B13ppm Co9ppm Mo2ppm.

Rock Mineral Fertiliser for Thick Green Lawns

	APPLICATION R		
	Rate	Timing Seneficial soil microbes	
General Lawn	One handful (50g) per square metre	September, November, January, March or as required	
Soft leaf Buffalo & newly laid lawn	Half handful (25g) per square metre	September, November, January, March or as required	
Lawn repair (Best used with Eco-Wet at 5ml/m²)	One handful (50g) per square metre.	As required	

We recommend applying "Eco-Wet" prior to use

Rock Mineral Lawn Fertiliser with soil microbes

for Lawns that are Thick, Green & Water Efficient Contains NPK Trace, Selenium & rare earth minerals

All Purpose Rock Mineral Garden Fertiliser



	APPLICATION RATES: Includes selected benefits.		
	Rate	Timing	
Roses & Ornamentals	Sprinkle ½ cup per square metre of garden bed.	Every 8-12 weeks as required	
Fruit Trees	Apply 1 cup per year age of tree up to 4kg	1 st year - Split into several smaller applications 2nd year - Split into early & mid season applications	
Vegetables	Sprinkle ½ - ¾ cup per square metre of garden bed.	Every 6-8 weeks or as required	
Natives	One handful per square metre.	September, November, January March or as required	

For best results, use in conjunction with Eco-Growth Eco-Vital and compost regularly.

All Purpose Rock Mineral Garden Food

Use to Harden plants, Green foliage, Boost flowers and Quality fruit. Contains NPK Trace, Selenium & rare earth minerals



Planting and Maintenances for General purpose Garden beds

Mix in soil conditioner to a depth of 150mm at manufacturers recommended rate and fin-1. ish to desired contour.



- 2. Apply **Eco-Wet** with a watering can or hose on applicator 3-4 times/year at 60ml/9Lt Watering Can.
- 3. Place cardboard or newspaper on areas where weeds are a problem.
- Once seedlings have been transplanted and firmed in. 4. apply half a cup of **Prime Garden** per square meter scattered over planting bed.
- 5. For shrubs and medium sized ornamentals apply 1desert spoon of Prime Garden scattered around each newly firmed in plant.



- 6. Water in and follow up fortnightly with **Eco-Vital** applied through watering can or hose on applicator at 50ml/9Lt Watering Can
- Mulch over with minimum125mm of composted course grade mulch. 7.
- Apply Eco-Vital every 7-14days especially when plants are undergoing 8. stressful growing conditions (avoid applying in direct sunlight on hot days).
- Reapply Prime Garden every 6 weeks or as required. 9.
- Re-apply **Eco-Wet** as per step 2. 10.

Laying New Turf

Once site preparation is complete, before laying new lawn apply:

- Apply Eco-Wet 300ml/100sqm (60ml/9L watering can) and water in well.
- Lay turf, as per Turf farm instructions.

New Turf Maintenance


Eco-Vital[©] foliar soil drench 450ml/100sqm (90ml/9Lt watering can) will reduce lawn stress and burning especially when lawn is recovering from stress.

Seasonal Turf Maintenance

- Eco-Wet should be applied as required -water repellency is a major cause of turf loss. Apply 300ml/100sqm (60ml/9L watering can), lower rates may be effective with continued use.
- **Emerald Lawns**[©] applied 3-4 times /year at one handful/sqm

The most important times to feed lawns are spring and autumn Fertiliser applied in early spring will help the lawn recover quickly from winter dormancy and resist the establishment of summer weeds. Fertiliser applied in Autumn will maintain growth and colour well into winter.

Fertiliser should always be applied when the leaf of the lawn is quite dry and watered in immediately. Avoid fertilising on very hot days. If lawns are overfed they become too lush, promoting disease and other problems. They also need more frequent mowing.



EMERALD

PRIME GARDEN

