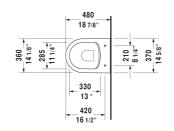
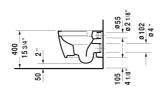


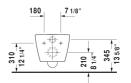
## **ME by Starck Toilet wall-mounted Compact Duravit Rimless**® # 253009..92 / 253009..92 / 253009..92

|< 14 5/8" Inch >|









Toilet wall-mounted Compact Duravit Rimless®	Dimension	Weight	Order number
rimless, washdown model, Durafix included, cUPC® listed*			
Colors			
00 White 20 HygieneGlaze (an antibacterial ceramic glaze that provides almost indefinite effectiveness) 26 White/White Satin Matte 90 White HygieneGlaze/White Satin Matte			
Variant			
♦ inside color White, outside color White, 1.28/0.8 gpf	14 5/8" x 18 7/8" Inch	52 lb	25300992
♦ inside color White, outside color White, 1.28/0.8 gpf	14 5/8" x 18 7/8" Inch	52 lb	25300992
♦ inside color White, outside color White Satin Matte, 1.28/0.8 gpf	14 5/8" x 18 7/8" Inch	52 lb	25300992
♦ inside color White, outside color White Satin Matte, 1.28/0.8 gpf	14 5/8" x 18 7/8" Inch	52 lb	25300992
Infobox			
* Complies with following standards: ASME A112.19.2/CSA B45. installation is included, In-wall tank & carrier and actuator plat	1 and ASME A112.19.14, [ e required for installation	Durafix for concealed	
Sanitary ceramics with the special WonderGliss surface finish w time to come. When ordering WonderGliss please add a "1" as eleventh digit t		active-looking for a long	
Accessory for ceramics			
Toilet seat and cover removable, hinges stainless steel, with slow close		4.4 lb	002019
Toilet seat and cover hinges stainless steel, without slow close		4.4 lb	002011
Actuator plate A1, for toilet, plastic mechanical actuation, for surface mounted installation, dual flush, mounting frame, mounting hardware included, push rods, front plate plastic	8 1/2" x 5 3/4" Inch	0.7 lb	WD5008



## **ME by Starck Toilet wall-mounted Compact Duravit Rimless**® # 253009..92 / 253009..92 / 253009..92

|< 14 5/8" Inch >|

Toilet in-wall tank & carrier, Standard for toilets with a projection of <= 24 5/8", adjustable feet 0" - 9 1/2", SensoWash ready, mechanical front flush actuation, includes in-wall tank, marking of filling height, dual flush, insulated against condensation, Scope of delivery, HDPE wall-mounted toilet connection bend DN 90/90, PE wall-mounted toilet connection set DN 90, wall-mounted mounting rods M12, mounting hardware included, 2 bolt caps, cUPC® listed*	23 1/4" x 45 1/4" Inch	35.3 lb	WD1022
Noise reduction gasket for wall-mounted toilet		0.7 lb	005064

All drawings contain the necessary measurements which are subject to standard tolerances. They are stated in inch & mm and are non-binding. Exact measurements, in particular for customized installation scenarios, can only be taken from the finished ceramic piece.