

Bancroft® 60" x 32" alcove bath K-1150-RA

Features

- Integral lumbar support.
- Integral apron.
- Integral flange helps prevent water from seeping behind wall and simplifies alcove installation.
- Textured bottom surface.
- Coordinates with other products in the Bancroft collection.

Material

• Acrylic.

Installation

- Right drain.
- Alcove.

Recommended Products/Accessories

K-11677 Bath Drain K-23726 Drain treatment K-23732 Tub & shower cleaner



Codes/Standards CSA B45.5/IAPMO Z124 ASTM E162

KOHLER® Plastic Baths and Receptors Lifetime Limited Warranty

See website for detailed warranty information.

Available Colors/Finishes

Color tiles intended for reference only.

Color	Code	Description
	0	White
	96	Biscuit
	NY	Dune
	G9	Sandbar

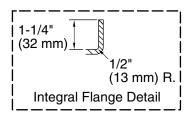


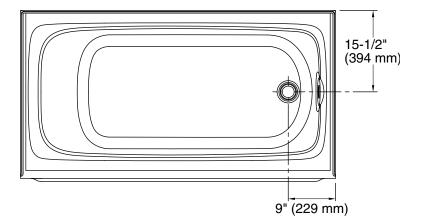


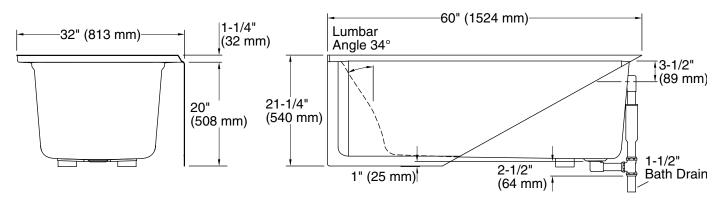
Bancroft®

60" x 32" alcove bath **K-1150-RA**

No change in measurements if connected with drain illustrated. (K-11677)







Technical Information

All product dimensions are nominal.

Installation: Three-wall alcove

Drain location: Right

Basin area, bottom: 45" x 22" (1143 mm x 559 mm) Basin area, top: 54" x 25" (1372 mm x 635 mm)

Weight: 80 lbs (36.3 kg)

Minimum floor load: 45 lbs/ft² (219.7 kg/m²)

Water depth: 15" (381 mm)
Water capacity: 60 gal (227.1 L)
Minimum flat for 2" (51 mm)

door:

Notes

Measure your actual product for rough-in details.

Install this product according to the installation instructions.

The hot water supply should be 70% of the capacity of the bath or greater. Installations will vary.

