# HÖT-STEAM®

#### SGB SERIES – GRAVITY FEED IRON Model No. SGB600/SGB700/SGB900

# **Thermal Fuse Replacement**

#### ver.2111

#### Part# S6056 [Ref. #21-3]



## 

Before attempting to troubleshoot the iron, turn off and unplug the iron from the power supply. Close the valve on the Water Tank and disconnect the hose from the iron. Wait for the iron to cool down.


### **Technical Support Steps**

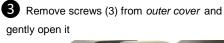


Hold and slide up *metal ring*, then detach from the *outer cover* 




**2** Remove *dial* screw(1) and *dial* spring(1) set, then the *dial* housing







4 Remove screws(2) on each side of the *thermal fuse* and replace



Copyright ©2021 Hot-Steam® All rights reserved