

RTS-18V


VERTICAL STAND - Assembly Instructions



Included Hardware







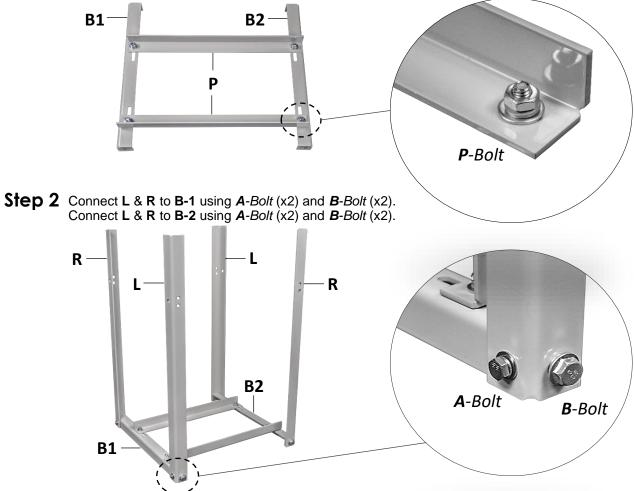
Included Frames in set

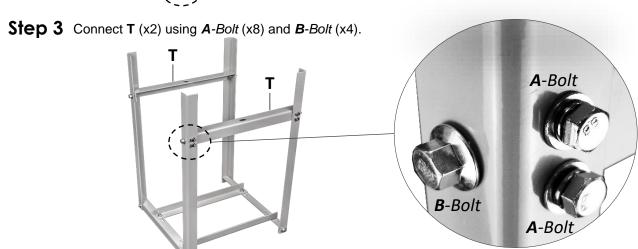
B1 (Base)	0 0	x 1
B2 (Base)		x 1
P (Pump)		x2
L (Left)	O O O	x2
R (Right)	0 0 0 0	x2
T (Top)		x2

VERTICAL STAND - Assembly Instructions

Ver.2309

Step 2 Connect **P** (x2) to **B1 & B2** using **P**-Bolt (x4) to assemble the base frame.





Page 2 of 2