ABIUS SECURITY LIGHT RANGE

SPECIFICATION SHEET

Product Code: ASEC25WMIC

Pronto Code: Q5080690





25W total Max. Must be installed by a qualified electrician.

Watts



Rated IP54, allowing for installation in a covered outdoor area.

Covered Outdoor



Min: 10sec±3sec Max: 12min±2min

Time adjustment:



Ambient light: 10-2000LUX which is adjustable. Use Sun and LUX dials to choose sensor options.



Luminaire output of 1920.



112º Beam

Angle



Beam angle of 112 degrees, subject to installation position


TECHNICAL SPECIFICATIONS


Power: 25W(total) Max. 220-240V 50Hz

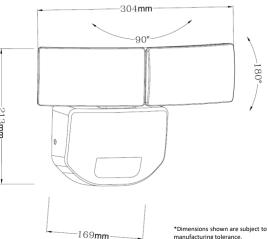
- IP54
- 1920 Lumens
- 2-10m detection distance.
- 90° Beam Angle
- Time adjustment: 10sec-12min
- 10-2000 LUX adjustment
- Sensitivity Adj: 100%, 75%, 50%, 25%
- Frosted glass provides glare reduction.
- Adjustable settings using dipswitches
- 1-Year warranty

INSTALLATION:

- Loosen base plate from the rear of the light.
- Fix the base to the wall in your desire position for the light/sensor using the screws provided (refer to diagram for range options).
- Choose sensitivity, time and lux settings using exposed dipswitches.
- Attach the light to the base ensure the connection between the two is tight and light is firmly in place.







Adjustable using dipswitches:

SENSITIVITY

		1	2	
	Α	•		100%
	В	•	0	75%
	С	0		50%
	D	0	0	10%

TIME

	3	4	
Α			5s
В		0	90s
С	0		5min
D	0	0	15min

LUX





GROUP

PO Box 100-707 North Shore Mail Centre Manufactured to Ambius Lighting's specifications in the PRC.