

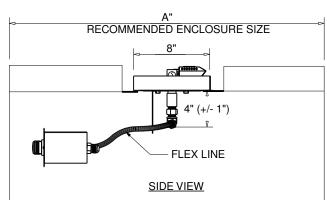
Hearth Products Controls Co CSA CERTIFIED-OUTDOOR USE ONLY

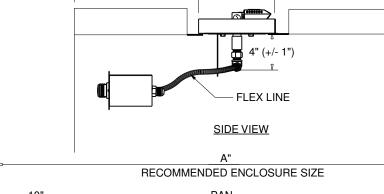
FOR COMMERCIAL AND RESIDENTIAL USE

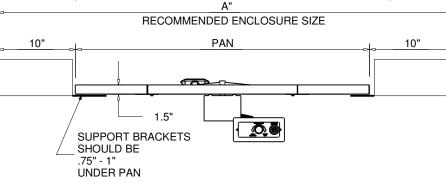
HEARTH PRODUCTS CONTROLS 3050 PLAINFIELD RD. KETTERING, OH 45432 TOLL FREE: 1-877-433-7001 PHONE: (937) 433-7000

FAX: (937) 433-0704 www.hpcfire.com

VALVE BOX DETAIL



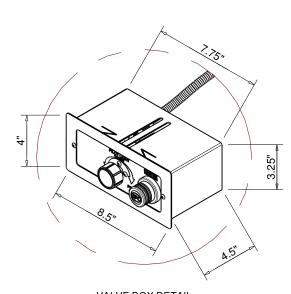




FRONT VIEW

SPARK IGNITION BY AA BATTERY MATERIAL: 304 STAINLESS STEEL

PART NUMBERS	DIMENSION CHART				
	PAN	BURNER		Α"	STND FLEX
		SIZE	BTU	_ ^	LINE LENGTH
FPPK25X8-L-FLEX	25"	24"	50K	45LX24W	36"
FPPK37X8-L-FLEX	37"	36"	75K	57LX24W	36"
FPPK49X8-L-FLEX	49"	48"	100K	69LX24W	36"
FPPK61X8-L-FLEX	61"	60"	125K	81LX24W	36"
FPPK73X8-L-FLEX	73"	72"	140K	93LX24W	36"
FPPK97X8-L-FLEX	97"	96"	140K	117LX24W	36"



ISOMETRIC VIEW

VALVE BOX DETAIL

Notes:

- 1. PROPER VENTING
- ENCLOSURES: Recommend 4 each 18 sq.in. vents on opposing sides (Minimum 2 each 18 sq.in. vents).

 2. GAS SUPPLY FOR USE WITH FIXED PIPING SYSTEMS OR FOR USE WITH SMALL TANKS UP TO 90K.
 - Natural Gas: Operating Supply Pressure: Minimum: 6.0" W.C.; Maximum: 7.0" W.C.
 - LP Gas: Operating Supply Pressure: Minimum: 10.0" W.C.; Maximum: 11.0" W.C.

IMPORTANT: Ensure any flex line that may be used from the permanent main fuel supply to the product is rated to the stated max btu of the product and certified to ANSI Z21.75*CSA 6.27.

- 5. MODIFCATION OF PRODUCT WILL VOID ANY CERTIFICATION AND WARRANTY
- 6. FOLLOW ALL MANUFACTURER INSTALLATION INSTRUCTIONS AND LOCAL CODES.
- 7. ALL DIMENSIONS ARE CONSIDERED TRUE AND REFLECT MANUFACTURER'S SPECIFICATIONS AS OF THE REVISION DATE.
- 8. DO NOT SCALE DRAWING.
- 9. THESE DRAWINGS ARE FOR SIZING AND PLANNING PURPOSES. ALL INFORMATION CONTAINED HEREIN WAS CURRENT AT THE TIME OF DEVELOPMENT. THE MANUFACTURER'S RESPONSIBLE FOR THE ACCURACY OF THE DRAWING.
- 10. CONTRACTOR'S NOTE: FOR PRODUCT AND COMPANY INFORMATION VISIT www.CADdetails.com/info REFERENCE NUMBER 771-027.



PUSH BUTTON/FLAME SENSING FIRE PIT INSERT - WITH FLEX LINE

LINEAR PAN - FPPK