





Faber helps you create the atmosphere and look you desire for your unique space. Our built-in MatriX models let you design your fireplace - to viewing angles and finishes.













X MatriX

Front-facing Built-in Gas Fireplace



Logs

Realistic charred log set to maximize the illusion of depth and the appearance of burning firewood. Combine with loose embers for a custom display.



Burners

The MatriX patented five burner gas fireplace provides the ultimate fire experience, as the flames organically wrap around the logs, while they flicker and dance. Adjust the flame intensity by turning the back burners on for added depth.



Light Module

Casts a firelight glow over the media for a truly lifelike effect.



Rear Wall Steel

Provides a solid dark interior finish.



Invisimesh

A protective layer of Invisimesh surrounds the glass barrier of the fireplace and provides a warm touchable surface safe for children and pets.

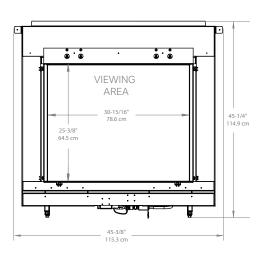


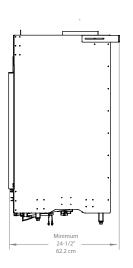
Remote Control

Uses radio frequency to control all fireplace features from the comfort of your chair.

28,000 - 42,500 BTU

Product Dimensions:





Venting Compatibility Dura Vent adapter (included)



Also available Electric eMatrix - FEF3226L1



Model #	Description	BTU	UPC	Warranty	Product Dimensions (WxHxD)	Viewing Area (WxH)	Package Dimensions (WxHxD)	Weight (Lb / Kg)
FMG3326F	Front-facing Built-in Natural Gas Fireplace	28,000 - 42,500	781052 137639	Limited lifetime warranty*	45-3/8 x 45-1/4 x 24-1/2 in 115.3 x 114.9 x 62.2 cm	30-15/16 x 25-3/8 in 78.6 x 64.5 cm	62 x 51 x 31.5 in 157.5 x 129.5 x 80 cm	485 / 220
FMG3326F-LP	Front-facing Built-in Propane Fireplace		781052 144712					
FMG-PROPANE-KIT	Propane Conversion Kit		781052 144804				24 x 12 x 12 in 60.1 x 30.5 x 30.5 cm	25 / 11.3

*Refer to the Owner's Manual for Complete Warranty Specifications, finishes and dimensions are subject to change. ©2021 Glen Dimplex Americas SE-537-R01-052121





















MatriX

Left-facing Built-in Gas Fireplace



Logs

Realistic charred log set to maximize the illusion of depth and the appearance of burning firewood. Combine with loose embers for a custom display.



Burners

The MatriX patented five burner gas fireplace provides the ultimate fire experience, as the flames organically wrap around the logs, while they flicker and dance. Adjust the flame intensity by turning the back burners on for added depth.



Light Module

Casts a firelight glow over the media for a truly lifelike effect.



Rear Wall Steel

Provides a solid dark interior finish.



Invisimesh

A protective layer of Invisimesh surrounds the glass barrier of the fireplace and provides a warm touchable surface safe for children and pets.

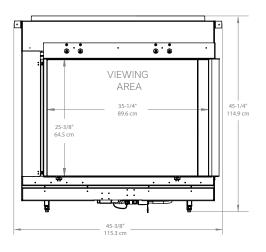


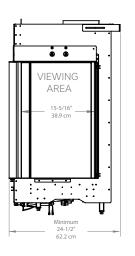
Remote Control

Uses radio frequency to control all fireplace features from the comfort of your chair.

28,000 - 42,500 BTU

Product Dimensions:





Venting Compatibility Dura Vent adapter (included) ICC adapter TM-5AA8 (sold separately)



Also available Electric eMatrix - FEF3226L2L



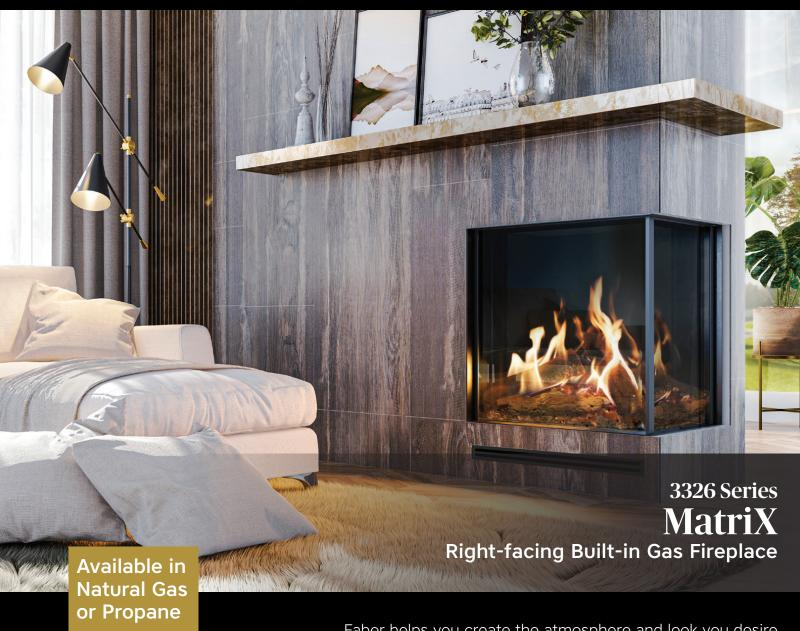
Model #	Description	BTU	UPC	Warranty	Product Dimensions (WxHxD)	Viewing Area (WxHxD)	Package Dimensions (WxHxD)	Weight (Lb / Kg)
FMG3726L	Left-facing Built-in Natural Gas Fireplace	28,000 - 42,500	781052 137646	Limited lifetime	45-3/8 x 45-1/4 x 24-1/2 in 115.3 x 114.9 x 62.2 cm	35-1/4 x 25-3/8 x 15-5/16 in 89.6 x 64.5 x 38.9 cm	62 x 51 x 31.5 in 157.5 x 129.5 x 80 cm	463 / 210
FMG3726L-LP	Left-facing Built-in Propane Fireplace		781052 144729					
FMG-PROPANE-KIT	Propane Conversion Kit		781052 144804				24 x 12 x 12 in 60.1 x 30.5 x 30.5 cm	25 / 11.3

*Refer to the Owner's Manual for Complete Warranty Specifications, finishes and dimensions are subject to change. ©2021 Glen Dimplex Americas SE-548-R01-052121









Faber helps you create the atmosphere and look you desire for your unique space. Our built-in MatriX models let you design your fireplace - to viewing angles and finishes.













MatriX

Right-facing Built-in Gas Fireplace



Logs

Realistic charred log set to maximize the illusion of depth and the appearance of burning firewood. Combine with loose embers for a custom display.



Burners

The MatriX patented five burner gas fireplace provides the ultimate fire experience, as the flames organically wrap around the logs, while they flicker and dance. Adjust the flame intensity by turning the back burners on for added depth.



Light Module

Casts a firelight glow over the media for a truly lifelike effect.



Rear Wall Steel

Provides a solid dark interior finish.



Invisimesh

A protective layer of Invisimesh surrounds the glass barrier of the fireplace and provides a warm touchable surface safe for children and pets.



Remote Control

Uses radio frequency to control all fireplace features from the comfort of your chair.

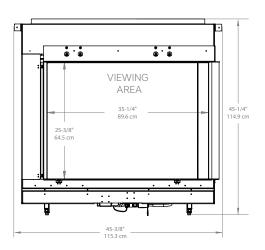
28,000 - 42,500 BTU

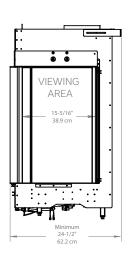
Venting Compatibility

Dura Vent adapter (included)
ICC adapter TM-5AA8 (sold separately



Product Dimensions:





Also available Electric eMatrix - FEF3226L2R



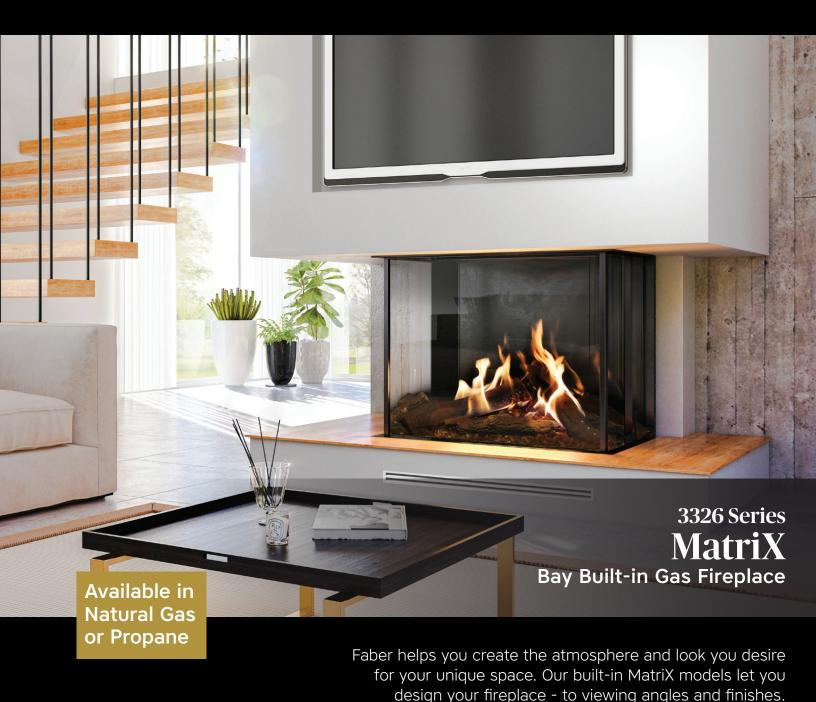
Model #	Description	BTU	UPC	Warranty	Product Dimensions (WxHxD)	Viewing Area (WxHxD)	Package Dimensions (WxHxD)	Weight (Lb / Kg)
FMG3726R	Right-facing Built-in Natural Gas Fireplace	28,000 - 42,500	781052 137653	Limited lifetime	45-3/8 x 45-1/4 x 24-1/2 in 115.3 x 114.9 x 62.2 cm	35-1/4 x 25-3/8 x 15-5/16 in 89.6 x 64.5 x 38.9 cm	62 x 51 x 31.5 in 157.5 x 129.5 x 80 cm	463 / 210
FMG3726R-LP	Right-facing Built-in Propane Fireplace		781052 144736					
FMG-PROPANE-KIT	Propane Conversion Kit		781052 144804				24 x 12 x 12 in 60.1 x 30.5 x 30.5 cm	25 / 11.3

*Refer to the Owner's Manual for Complete Warranty Specifications, finishes and dimensions are subject to change. ©2021 Glen Dimplex Americas SE-538-R01-052121



















FMG4126B / FMG4126B-LP

X MatriX

Bay Built-in Gas Fireplace



Logs

Realistic charred log set to maximize the illusion of depth and the appearance of burning firewood. Combine with loose embers for a custom display.



Burners

The MatriX patented five burner gas fireplace provides the ultimate fire experience, as the flames organically wrap around the logs, while they flicker and dance. Adjust the flame intensity by turning the back burners on for added depth.



Light Module

Casts a firelight glow over the media for a truly lifelike effect.



Rear Wall Steel

Provides a solid dark interior finish.



Invisimesh

A protective layer of Invisimesh surrounds the glass barrier of the fireplace and provides a warm touchable surface safe for children and pets.



Remote Control

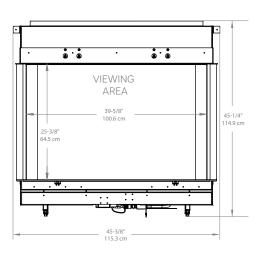
Uses radio frequency to control all fireplace features from the comfort of your chair.

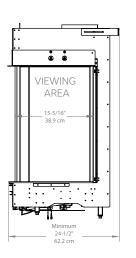
28,000 - 42,500 BTU

Venting Compatibility Dura Vent adapter (included) ICC adapter TM-5AA8 (sold separately)



Product Dimensions:





Also available Electric eMatrix - FEF3226L3



Model #	Description	BTU	UPC	Warranty	Product Dimensions (WxHxD)	Viewing Area (WxHxD)	Package Dimensions (WxHxD)	Weight (Lb / Kg)
FMG4126B	Bay Built-in Natural Gas Fireplace	28,000 - 42,500	781052 137677	Limited lifetime warranty*	45-3/8 x 45-1/4 x 24-1/2 in 115.3 x 114.9 x 62.2 cm	39-5/8 x 25-3/8 x 15-5/16 in 100.6 x 64.5 x 38.9 cm	62 x 51 x 31.5 in 157.5 x 129.5 x 80 cm	454 / 205.9
FMG4126B-LP	Bay Built-in Propane Fireplace		781052 144743					
FMG-PROPANE-KIT	Propane Conversion Kit		781052 144804				24 x 12 x 12 in 60.1 x 30.5 x 30.5 cm	25 / 11.3

*Refer to the Owner's Manual for Complete Warranty Specifications, finishes and dimensions are subject to change. ©2021 Glen Dimplex Americas SE-539-R01-052121

