



L Series Pendant Push Button Stations

Single-Speed, Two-Speed, Three-Speed and Accessories With Standard Multi-Step Cord Grip





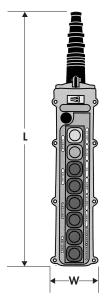


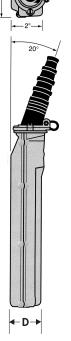


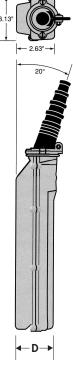


- Polypropylene Construction
- NEMA 1, 3, 4, 4X and 12
- Multi-Step Cord Grip for 4 to 24 Conductor Cable
- Slim Back Profile (S) for Ergonomic Look & Feel
- Deep Back (D) Profile for Extra Wiring Space
- Strain Relief Hook and Cable Clamp Set
- Large Variety of Accessory Switches Available
- Replaceable Neoprene Boots
- Easy to Read Legend Plates (Button and Body)
- CSA Approved (150928) 🚳 *Tested to both CSA and UL Standards*
- * The Pendants w/o Installed Cord Grips are Rated NEMA 4/4X. See Page 3 for L-Series Pendants w/ Installed Water Tight Cord Grips.

Catalog	Enclosure	W	D	L	Wt.	Cable	
Number	Type	Width	Depth	Length	#	Range	
L2-S	2 Button Shallow	3.13"	2.00"	11.75"	.56	.640"890"	
L4-S	4 Button Shallow	3.13"	2.00"	13.25"	.64	.640"890"	
L6-S	6 Button Shallow	3.13"	2.00"	15.50"	.74	.640"890"	
L8-S	8 Button Shallow	3.13"	2.00"	17.75"	.88	.640"890"	
L10-S	10 Button Shallow	3.13"	2.00"	20.00"	.96	.640"890"	
L4-D	4 Button Deep	3.13"	2.63"	13.25"	.70	.640"890"	
L6-D	6 Button Deep	3.13"	2.63"	15.50"	.80	.640"890"	
L8-D	8 Button Deep	3.13"	2.63"	17.75"	.92	.640"890"	
L10-D	10 Button Deep	3.13"	2.63"	20.00"	1.04	.640"890"	







Pictures are for illustration purposes and may not represent actual product.

Duct-O-Wire® recommends installation of an Emergency Stop on all Pendants.







L Series Pendant Push Button Stations

Single-Speed, Two-Speed, Three-Speed and Accessories With Water-Tight Bushing Cord Grip Option











- Polypropylene Construction
- NEMA 1, 3, 4, 4X and 12
- Water Tight Cord Grips

L-CG1 = .433" - .827" (RPC-414, RPC-816, RPC-1216)

L-CG2 = .699" - .984" (RPC-1216, RPC-1616, RPC-2416)

- Slim Back Profile (S) for Ergonomic Look & Feel
- Deep Back (D) Profile for Extra Wiring Space
- Strain Relief Hook and Cable Clamp Set
- Large Variety of Accessory Switches Available
- Replaceable Neoprene Boots
- Easy to Read Legend Plates (Button and Body)
- CSA Approved (150928) . *Tested to both CSA and UL Standards*

Catalog	Enclosure	W	D	L	Wt.
Number	Type	Width	Depth	Length	#
L2-S	2 Button Shallow	3.13"	2.00"	8.75"	.61
L4-S	4 Button Shallow	3.13"	2.00"	10.25"	.68
L6-S	6 Button Shallow	3.13"	2.00"	12.50"	.81
L8-S	8 Button Shallow	3.13"	2.00"	14.75"	.92
L10-S	10 Button Shallow	3.13"	2.00"	17.00"	1.13
L4-D	4 Button Deep	3.13"	2.63"	10.25"	.74
L6-D	6 Button Deep	3.13"	2.63"	12.50"	.87
L8-D	8 Button Deep	3.13"	2.63"	14.75"	.96
L10-D	10 Button Deep	3.13"	2.63"	17.00"	1.21







Pictures are for illustration purposes and may not represent actual product.

Duct-O-Wire® recommends installation of an Emergency Stop on all Pendants.

