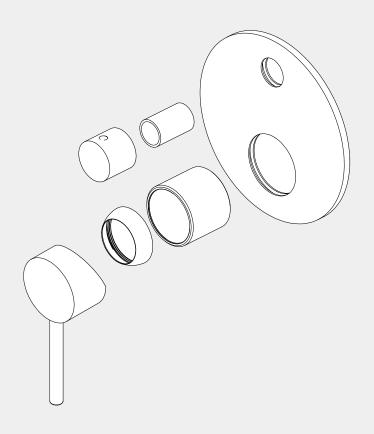
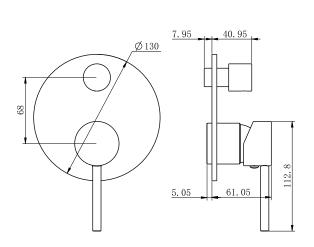
Dolce Shower Mixer With Divertor Trim Kits Only





Versions:202311

Drawing



Specifications

SKU

NR250811at

Watermark License

WM-060073

Temperature Rating

Min 1°C-Max 75°C

Pressure Rating

Min 150kpa - Max 500kpa

ations

- 1x Plate
- 1x Handle
- 1x Knob
- 1x Sleeve 1x Cartridge Bell
- 1x Dressing Ring

Packaging Includes

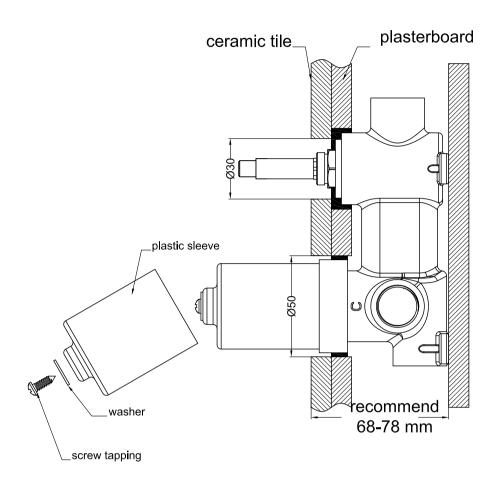
Finish

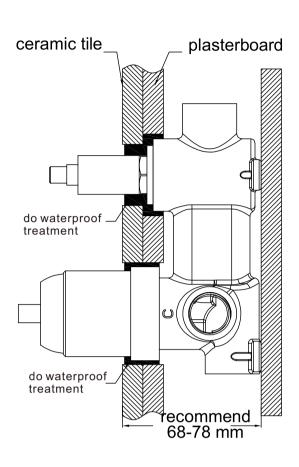
Chrome NR250811atCH



Brushed Nickel NR250811atBN

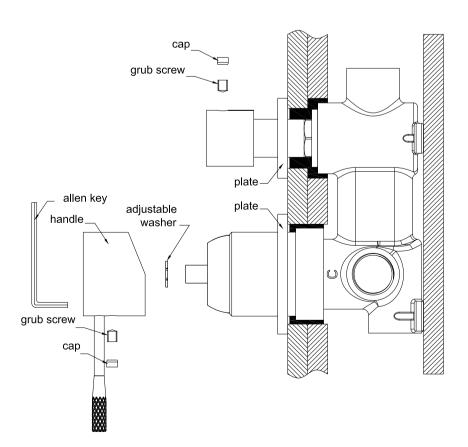
Installation Instruction For Trim Kits Only





- 1.Drill a $\phi 50$ and a $\phi 30$ hole on ceramic tile, then install ceramic tile according to above picture.
- 2. Remove self-tapping screw, washer, plastic sleeve.

- 3.Put on cartridge bell and divertor sleeve.
- 4. Screw on dressing ring.
- 5.Do waterproof treatment for the gap between plastic sleeve and cartridge bell and gap between ceramic tile and divertor sleeve.



- 6.Put plate onto body.
- 7.Put adjustable washer onto cartridge stick, install handle, tighten grub screw of handle firmly by allen key, put cap in grub screw hole.
- 8. Put knob onto divertor cartridge, tighten grub screw of knob firmly by allen key, put cap into knob grub screw hole.

Nero