

# ABFYAUSTRALIA

Abey Australia is an Australian-based family business with more than 60 years' experience. For 25 years, Abey has been Recognised as one of the leaders in the Australian kitchen and bathroom industry, manufacturing and distributing more than 3500 products throughout Australasia.

The Abey range focuses on innovative solutions, efficient technologies and practices, and outstanding design. In recent years, Abey has become the company of first-call for the best European design and innovation in the Australasian kitchen and bathroom market.















### LEGEND

### SINK INSTALLATION



MOLINT

MOLINT

SINK MATERIALS



FIRECLAY

#### TAP FINISHES







### AREY PIA77A SINK FINISHES



## CHAMBORD FINISHES



### SINK BOWL RADIUS (MM)













SCHOCK SINK FINISHES















## SCHOCKCOLLECTION

**SCHOCK** was established in 1924 and took the world by storm with the creation of the first granite sink in 1979, which to this day continues to be manufactured in Germany. The quality German engineered sinkware has been created using state-of-the art composite Nanogranite® materials.

A carbon fibre sink? Sounds high-tech and futuristic. In fact, SCHOCK carbon fibre composite sinks are made from a genuine material of the future – a world first. The special thing about carbon fibre is that it is both very light and very tough, ideal for sinks that are built to cope with anything you can throw at them.

It offers exceptional strength and durability, stain resistance and inert, antibacterial properties. The SCHOCK range includes 90 patents and over 200 sink models, in various colours and finishes. You can expect the material technology to be impact and stain resistant, heat resistant, food safe and also offer a dirt repellent effect. SCHOCK sinks are created to last and to leave the surface free of odour.









# SCHOCK **CARBON FIBRE CN-100S**

OVERALL SINK SIZE L456MM X W456MM

**BOWL DEPTH** 200MM

MIN CABINET SIZE 500MM

CODE No. CN100S

CODE No. CN100XL



ORDER IN ONLY



OPTIONAL ACCESSORIES (SEE FOLD OUT PAGE)



### NEW

# **SCHOCK CARBON FIBRE CN-100**

**OVERALL SINK SIZE** L556MM X W456MM

**BOWL DEPTH** 200MM

MIN CABINET SIZE 600MM



\* ORDER IN ONLY

CODE No. CN100



OPTIONAL ACCESSORIES (SEE FOLD OUT PAGE)



## SCHOCK CARBON FIBRE CN-100XL

**OVERALL SINK SIZE** L832MM X W489MM

**BOWL DEPTH** 241MM

MIN CABINET SIZE 900MM



\* ORDER IN ONLY



OPTIONAL ACCESSORIES (SEE FOLD OUT PAGE)



## **SCHOCK** SIGNUS D100

**OVERALL SINK SIZE** L860MM X W500MM

**BOWL DEPTH** 195MM

MIN CABINET SIZE 400MM



### CODE No.

D100B MAGMA D100S STONE D100W POLARIS

### **CRISTADUR®**



OPTIONAL ACCESSORIES (SEE FOLD OUT PAGE)









# **SCHOCK** SIGNUS D200

**OVERALL SINK SIZE** L1160MM X W500MM

**BOWL DEPTH** S 170MM | L 195MM MIN CABINET SIZE 800MM



### CODE No.

D200B MAGMA D200S STONE D200W POLARIS

**CRISTADUR®** 



OPTIONAL ACCESSORIES (SEE FOLD OUT PAGE)



# **SCHOCK** SIGNUS N-100XLY

**OVERALL SINK SIZE** L790MM X W454MM

**BOWL DEPTH** 195MM

MIN CABINET SIZE 900MM



### CODE No.

N-100XLYB MAGMA N-100XLYS STONE N-100XLYW POLARIS





OPTIONAL ACCESSORIES (SEE FOLD OUT PAGE)



# **SCHOCK** SIGNUS N-100XL

OVERALL SINK SIZE L790MM X W500MM

**BOWL DEPTH** 195MM

MIN CABINET SIZE 900MM



### CODE No.

N-100XLB MAGMA N-100XLS STONE N-100XLW POLARIS











# **SCHOCK** SOHO N100S

OVERALL SINK SIZE L450MM X W430MM

**BOWL DEPTH** 200MM

MIN CABINET SIZE 500MM



### CODE No. N100SB MAGMA N100SS STONE

N100SW POLARIS

**CRISTADUR®** 



OPTIONAL ACCESSORIES (SEE FOLD OUT PAGE)







# **SCHOCK SOHO N120**

OVERALL SINK SIZE L550MM X W430MM

**BOWL DEPTH** 200MM

MIN CABINET SIZE 600MM



CODE No. N120B MAGMA N120S STONE N120W POLARIS

**CRISTADUR®** 



OPTIONAL ACCESSORIES (SEE FOLD OUT PAGE)
01 02 03 44 54 63 68

## **SCHOCK SOHO N150**

**OVERALL SINK SIZE** L550MM X W430MM

**BOWL DEPTH** S 130MM | L 200MM MIN CABINET SIZE 600MM



CODE No. N150B MAGMA N150S STONE N150W POLARIS

**CRISTADUR®** 







# SCHOCK HORIZONT N200U

OVERALL SINK SIZE L860MM X W442MM

BOWL DEPTH 195MM | 195MM MIN CABINET SIZE



CODE No.

N200UB MAGMA N200US STONE N200UW POLARIS

**CRISTADUR®** 



OPTIONAL ACCESSORIES (SEE FOLD OUT PAGE)



# SCHOCK HORIZONT N200

OVERALL SINK SIZE L860MM X W500MM

BOWL DEPTH 195MM | 195MM MIN CABINET SIZE 900MM



### CODE No. N200B MAG

N200B MAGMA N200S STONE N200W POLARIS

**CRISTADUR®** 











# SCHOCK MONO MD100L

OVERALL SINK SIZE L1000MM X W510MM

BOWL DEPTH 195MM MIN CABINET SIZE 400MM



### CODE No.

MD-100LB MAGMA MD-100LS STONE MD-100LW POLARIS





OPTIONAL ACCESSORIES (SEE FOLD OUT PAGE)

01 02 23 29 67 69

### NEW

# SCHOCK MONO MD175

OVERALL SINK SIZE L1160MM X W510MM

BOWL DEPTH S 167MM | L 197MM MIN CABINET SIZE 800MM



### CODE No.

MD-175B MAGMA MD-175S STONE MD-175W POLARIS





OPTIONAL ACCESSORIES (SEE FOLD OUT PAGE)

01 02 23 29 67 69



# SCHOCK PREP STATION PD150

OVERALL SINK SIZE CRISTADUR®

BOWL DEPTH S140MM | L 231MM



# CODE No. PD150B MAGMA PD150S STONE PD150W POLARIS

INCLUDED ACCESSORIES





¥

U

0

I

U

### WHAT IS THE DIFFERENCE BETWEEN CRISTADUR AND CRISTALITE?

Our patented premium material CRISTADUR® boasts a lovely silky texture and feel, with intensely shimmering colours and the easy-care dirt repellent effects, CRISTADUR® models can be further enhanced with many premium features (such as matching trim) and have won numerous awards.

CRISTALITE\* has a slightly rough, stoney surface finish and comes in many fashionable shades. It is the classic SCHOCK sink boasting a tough and easy-to-clean finish, The on-trend material not only looks great, it's also attractely priced.




### CRISTADUR®

- Patented premium finish with silky texture and intense colours
- Dirt-repellent effect makes it extremely easy to clean
- Flushmounted installation and various premium features available

### CRISTALITEO®

- Stoney, slightly rough finish
- On-trend material available in many fashionable, natural-looking shades
- Robust sink, beautiful in appearance





## **SCHOCK** NEMO N100S

OVERALL SINK SIZE L490MM X W510MM

**BOWL DEPTH** 180MM

MIN CABINET SIZE 500MM



STOCKED CODE No. NE100SB ONYX NE100S-W ALPINA

ORDER IN ONLY CODE No. NE100SAL ALPACA NE100SAS ASHPALT NE100SCR CROMA NE100SI INCA

NE100SN NERO NE100SRC ROCA NE100SS SABBIA






OPTIONAL ACCESSORIES (SEE FOLD OUT PAGE)

## **SCHOCK NEMO N-100**

**OVERALL SINK SIZE** L570MM X W510MM

**BOWL DEPTH** 180MM

MIN CABINET SIZE 600MM



STOCKED CODE No. NE100B ONYX NE100W ALPINA

ORDER IN ONLY CODE No. NE100AL ALPACA NE100AS ASHPALT NE100CR CROMA NE100I INCA NE100N NERO NE100RC ROCA





OPTIONAL ACCESSORIES (SEE FOLD OUT PAGE)





# SCHOCK FORMHAUS FD100

OVERALL SINK SIZE L1000MM X W500MM

BOWL DEPTH 190MM MIN CABINET SIZE 400MM



### CODE No.

FD-100LB ONYX FD-100LW ALPINA





OPTIONAL ACCESSORIES (SEE FOLD OUT PAGE)



# SCHOCK FORMHAUS FD200

OVERALL SINK SIZE L1160MM X W500MM

BOWL DEPTH 190MM | 190MM MIN CABINET SIZE 800MM



### CODE No.

FD-200B ONYX FD-200W ALPINA









CODE No. TN200B ONYX

TN200W ALPINA TN200C CONCRETE

TN200CR CROMA

CRISTALITE \*\*

## SCHOCK **TYPOS TN200**

**OVERALL SINK SIZE** L860MM X W500MM

BOWL DEPTH 200MM | 200MM

MIN CABINET SIZE

900MM





OPTIONAL ACCESSORIES (SEE FOLD OUT PAGE) 01 23 50

# **SCHOCK** TYPOS TD100

**OVERALL SINK SIZE** L860MM X W500MM

**BOWL DEPTH** 200MM

MIN CABINET SIZE 400MM



### CODE No. TD100B ONYX TD100W ALPINA TD100C CONCRETE TD100CR CROMA CRISTALITE \*\*

OPTIONAL ACCESSORIES (SEE FOLD OUT PAGE) 01 02 23 50

# **SCHOCK TYPOS TD200**

OVERALL SINK SIZE L1160MM X W500MM

**BOWL DEPTH** 200MM | 200MM MIN CABINET SIZE 800MM



### CODE No.

TD200B ONYX TD200W ALPINA TD200C CONCRETE TD200CR CROMA









# SCHOCK EURO ER100

OVERALL SINK SIZE 435MM ROUND

BOWL DEPTH 200MM MIN CABINET SIZE 500MM



### CODE No.

ER-100B ONYX
ER-100W ALPINA
ER-100C CONCRETE
ER-100CR CROMA





# SCHOCK VIRTUS VN100XL

OVERALL SINK SIZE L838MM X W530MM

BOWL DEPTH 240MM MIN CABINET SIZE 900MM



### CODE No.

VN-100XLB ONYX VN-100XLW ALPINA VN-100XLC CONCRETE VN-100XLCR CROMA







# SCHOCK **QUADRO QN150**

OVERALL SINK SIZE L550MM X W430MM

BOWL DEPTH S130MM | L 200MM MIN CABINET SIZE 600MM

AI PINA

ONYX

### CODE No.

QN-150B ONYX QN-150W ALPINA ON-150C CONCRETE

ON-150C CONCRET









# SCHOCK **QUADRO QN100**

OVERALL SINK SIZE L550MM X W430MM

BOWL DEPTH 200MM MIN CABINET SIZE 600MM

CODE No.

QN-100B ONYX QN-100W ALPINA QN-100C CONCRETE ON-100CR CROMA







# ONYX ALPINA CONCRETE C



OVERALL SINK SIZE L450MM X W430MM CODE No.

QN-100SB ONYX QN-100SW ALPINA ON-100SC CONCRETE

QN-100SCR CROMA





MIN CABINET SIZE 500MM







### CHAMBORD COLLECTION

Over the course of history, France has become synonymous with rich culture and strong heritage which is embodied through the spirit of **Chambord**. The desire for beautiful French craftsmanship is expressed through each product, from design to manufacturing and from raw materials to the finished product. Chambord have been using the same techniques, precision and pride since 1896. Bringing their product into your kitchen, you are bringing a piece of history and prestige.

These kitchen sinks are easy to clean, insensitive to temperature and effortlessly hygienic. Chambord sinks are statement as well as an object of utility at home in the grandest of kitchens.





# CHAMBORD PHILIPPE II FIRECLAY

OVERALL SINK SIZE L762MM X W460MM

BOWL DEPTH 250MM



CODE No. PHILIPPE-2W\*



# CHAMBORD PHILIPPE II FIRECLAY

OVERALL SINK SIZE L762MM X W460MM

BOWL DEPTH 250MM



CODE No. PHILIPPE-2B\*





## CHAMBORD HENRI-1W

OVERALL SINK SIZE L595MM X W470MM

### BOWL DEPTH 220MM



NOTE: BACK OF SINK IS NOT FULLY GLAZED.



OPTIONAL ACCESSORIES (SEE FOLD OUT PAGE)

## CHAMBORD HENRI-2W

OVERALL SINK SIZE L795MM X W470MM

### BOWL DEPTH 220MM



NOTE: BACK OF SINK IS NOT FULLY GLAZED.

## CODE No.

CODE No.

HENRI-3W (WHITE)

HENRI-3BR (BRETAGNE)\*
HENRI-3P (PROVENCE)\*

HENRI-3M (MOUSTEIRS)\*

CODE No. HENRI-1W (WHITE)

HENRI-1BR (BRETAGNE)\*
HENRI-1P (PROVENCE)\*

HENRI-1M (MOUSTEIRS)\*

HENRI-2W (WHITE) HENRI-2BR (BRETAGNE)\* HENRI-2P (PROVENCE)\* HENRI-2M (MOUSTEIRS)\*



OPTIONAL ACCESSORIES (SEE FOLD OUT PAGE)

## CHAMBORD HENRI-3W

OVERALL SINK SIZE L997MM X W470MM

### BOWL DEPTH 220MM | 220MM



NOTE: BACK OF SINK IS NOT FULLY GLAZED.



OPTIONAL ACCESSORIES (SEE FOLD OUT PAGE)
01

# CHAMBORD LEGRANDE I REVERSIBLE

OVERALL SINK SIZE L762MM X W460MM

BOWL DEPTH 258MM







## NEW

# CHAMBORD LEGRANDE II REVERSIBLE

OVERALL SINK SIZE L838MM X W460MM

BOWL DEPTH 258MM



CODE No. LEGRANDE-2W





### NEW

# CHAMBORD LEGRANDE III REVERSIBLE

OVERALL SINK SIZE L838MM X W460MM

BOWL DEPTH 258MM



CODE No. LEGRANDE-3W







 $The information within this Kitchen Collection is current as of July 2021. For up-to-date information, please visit {\it abey.com.au}$ 



# CHAMBORD LOUIS-1W

OVERALL SINK SIZE L595MM X W480MM

BOWL DEPTH 220MM



NOTE: BACK OF SINK IS NOT FULLY GLAZED.

CODE No. LOUIS-1W



OPTIONAL ACCESSORIES (SEE FOLD OUT PAGE)
01

CHAMBORD LOUIS-2W

OVERALL SINK SIZE L795MM X W480MM

BOWL DEPTH 220MM



NOTE: BACK OF SINK IS NOT FULLY GLAZED.

CODE No. LOUIS-2W



OPTIONAL ACCESSORIES (SEE FOLD OUT PAGE)

# CHAMBORD LOUIS-3W

OVERALL SINK SIZE L997MM X W480MM

BOWL DEPTH 220MM | 220MM



NOTE: BACK OF SINK IS NOT FULLY GLAZED.

CODE No. LOUIS-3W



OPTIONAL ACCESSORIES (SEE FOLD OUT PAGE)



# CHAMBORD CLOTAIRE I\*

OVERALL SINK SIZE L595MM X W500MM

BOWL DEPTH



NOTE: BACK OF SINK IS NOT FULLY GLAZED.

CODE No. CLOTAIRE-1W



OPTIONAL ACCESSORIES (SEE FOLD OUT PAGE)

# CHAMBORD CLOTAIRE II\*

OVERALL SINK SIZE L800MM X W500MM

BOWL DEPTH 220MM | 220MM



NOTE: BACK OF SINK IS NOT FULLY GLAZED.

CODE No. CLOTAIRE-2W



TAPHOLE CAN BE DRILLED

# CHAMBORD CLOTAIRE III\*

OVERALL SINK SIZE L898MM X W660MM

BOWL DEPTH 220MM | 220MM



NOTE: BACK OF SINK IS NOT FULLY GLAZED.

CODE No. CLOTAIRE-3W



"The spirit of **Chambord** has become synonymous with rich culture and strong heritage."

### BARAZZACOLLECTION

Based in Santa Lucia di Piave in Northern Italy, **Barazza** has over 40 years experience in producing sinkware and appliances that give you the freedom to be creative with your cooking space. Synonymous with high performance and advanced design, Barazza will always produce high-quality Stainless Steel worktops, sinks and appliances, all of which are designed and manufactured in Italy.



BARAZZA **R15** 

OVERALL SINK SIZE L220MM X W440MM

BOWL DEPTH 140MM MIN CABINET SIZE



CODE No. 1X1840I LIMITED STOCK



BARAZZA **R15** 

OVERALL SINK SIZE L340MM X W440MM

BOWL DEPTH 195MM MIN CABINET SIZE 400MM



CODE No. 1X3440I



OPTIONAL ACCESSORIES (SEE FOLD OUT PAGE)



BARAZZA **R15** 

OVERALL SINK SIZE L450MM X W440MM

BOWL DEPTH 195MM MIN CABINET SIZE 500MM



CODE No. 1X4540I





# BARAZZA **R15**

OVERALL SINK SIZE L750MM X W440MM

BOWL DEPTH 195MM MIN CABINET SIZE 800MM





OPTIONAL ACCESSORIES (SEE FOLD OUT PAGE)

02 10 41 63

# BARAZZA **R15**

OVERALL SINK SIZE L750MM X W440MM

BOWL DEPTH 195MM MIN CABINET SIZE 800MM



CODE No. 1X842I



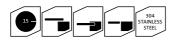
OPTIONAL ACCESSORIES (SEE FOLD OUT PAGE)

02 10 41 63

# BARAZZA **R15**

OVERALL SINK SIZE L750MM X W440MM

BOWL DEPTH S 140MM | L 200MM MIN CABINET SIZE 800MM



CODE No. 1X752IL 1X752IR

CODE No. 1X7040I



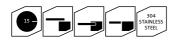
OPTIONAL ACCESSORIES (SEE FOLD OUT PAGE)

02 10 41 63

# BARAZZA **R15**

OVERALL SINK SIZE L910MM X W440MM

BOWL DEPTH 200MM MIN CABINET SIZE 1000MM



CODE No. 1X942I







# BARAZZA CUBO 340

OVERALL SINK SIZE L395MM X W455MM

BOWL DEPTH 215MM MIN CABINET SIZE 500MM



CODE No. AFS340





BARAZZA CUBO 400

OVERALL SINK SIZE L455MM X W455MM

BOWL DEPTH 215MM MIN CABINET SIZE



CODE No. AFS400



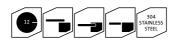
OPTIONAL ACCESSORIES (SEE FOLD OUT PAGE)

02 24 40 41 63

BARAZZA CUBO 170D

OVERALL SINK SIZE L655MM X W455MM

BOWL DEPTH S 170MM | L 215MM MIN CABINET SIZE 700MM



CODE No. AFS170D



OPTIONAL ACCESSORIES (SEE FOLD OUT PAGE)

02 24 40 41 63

BARAZZA CUBO 400D

OVERALL SINK SIZE L885MM X W455MM

BOWL DEPTH 215MM | 215MM MIN CABINET SIZE 900MM



CODE No. AFS400D



OPTIONAL ACCESSORIES (SEE FOLD OUT PAGE)

24 40 41 63

BARAZZA **FLEXI** 

OVERALL SINK SIZE L860MM X W510MM

BOWL DEPTH 215MM MIN CABINET SIZE 900MM

CODE No. 1QA841INK



NOTE: SUITABLE FOR 700MM PLUS BENCH WIDTHS









# BARAZZA **EASY 100**

OVERALL SINK SIZE L860MM X W500MM

BOWL DEPTH 215MM MIN CABINET SIZE 500MM



### CODE No. EASY100L EASY100R

NOTE L Indicates left bowl positioning. R Indicates right bowl positioning.



OPTIONAL ACCESSORIES (SEE FOLD OUT PAGE)



# BARAZZA **EASY 200**

OVERALL SINK SIZE L1160MM X W500MM

BOWL DEPTH 215MM | 215MM MIN CABINET SIZE 900MM CODE No. EASY200L EASY200R

## NOTE

L Indicates left bowl positioning. R Indicates right bowl positioning.





## ABEYCOLLECTION

Designed and manufactured to the world's highest quality specifications, the **Abey** Kitchen Collection offers inspirational, stylish and timeless products, and brings the latest in design and technology to Australia from around the world.

The Abey range is a result of consistent and on-going product development with a focus on innovation and quality. Part of our offering is the largest range of kitchen sinkware and tapware in Australia.



# **ABEY MONTEGO 360**

OVERALL SINK SIZE L400MM X W450MM

**BOWL DEPTH** 210MM

MIN CABINET SIZE 500MM



### CODE No. MOA360

INCLUDED ACCESSORIES





OPTIONAL ACCESSORIES (SEE FOLD OUT PAGE)

# 62 63 64

### NEW

## **ABEY MONTEGO 360D**

OVERALL SINK SIZE L775MM X W450MM

**BOWL DEPTH** 210MM

MIN CABINET SIZE 900MM



### CODE No. MOA360D

### INCLUDED ACCESSORIES





OPTIONAL ACCESSORIES (SEE FOLD OUT PAGE)



### NEW

## **ABEY MONTEGO 420D**

**OVERALL SINK SIZE** L775MM X W450MM

**BOWL DEPTH** S 200MM | L220MM MIN CABINET SIZE 900MM







CODE No.

MOA420D



OPTIONAL ACCESSORIES (SEE FOLD OUT PAGE) 62 63 64



ABEY LUCIA 100

OVERALL SINK SIZE L380MM X W440MM

BOWL DEPTH 200MM

MIN CABINET SIZE 500MM



CODE No. LUA100

INCLUDED **ACCESSORIES** 











## **ABEY LUCIA 130**

OVERALL SINK SIZE L540MM X W440MM

**BOWL DEPTH** 210MM

MIN CABINET SIZE 600MM



### CODE No. LUA130

INCLUDED **ACCESSORIES** 





OPTIONAL ACCESSORIES (SEE PG 76 FOR MORE DETAILS)



## **ABEY LUCIA 190\***

OVERALL SINK SIZE L608MM X W440MM

**BOWL DEPTH** S 160MM | L 200MM MIN CABINET SIZE 700MM



### CODE No. LUA190

INCLUDED ACCESSORIES





OPTIONAL ACCESSORIES (SEE FOLD OUT PAGE)



## **ABEY LUCIA 200\***

**OVERALL SINK SIZE** L724MM X W440MM

**BOWL DEPTH** 200MM | 200MM MIN CABINET SIZE 800MM



### CODE No. LUA200

ACCESSORIES

INCLUDED



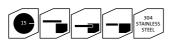
OPTIONAL ACCESSORIES (SEE FOLD OUT PAGE)



# **ABEY LUCIA 221\***

OVERALL SINK SIZE L769MM X W440MM


**BOWL DEPTH** S 160MM | L 210MM MIN CABINET SIZE 800MM



### CODE No. LUA221

INCLUDED





OPTIONAL ACCESSORIES (SEE FOLD OUT PAGE)





LIMITED STOCK

#### UNDERMOUNT

**ABEY** LAGO 180U\*

OVERALL SINK SIZE L660MM X W450MM

**BOWL DEPTH** S 160MM | L 200MM

304 STAINLESS STEEL

MIN CABINET SIZE 700MM



**INCLUDED ACCESSORIES** 





OPTIONAL ACCESSORIES (SEE FOLD OUT PAGE)



#### UNDERMOUNT

**ABEY LAGO 200U\*** 

OVERALL SINK SIZE L840MM X W450MM

BOWL DEPTH 200MM | 200MM

MIN CABINET SIZE 900MM



CODE No. LG200U

**INCLUDED ACCESSORIES** 





OPTIONAL ACCESSORIES (SEE FOLD OUT PAGE)
02 13 25 26 63



INSET

**ABEY LAGO 100** 

OVERALL SINK SIZE L430MM X W450MM

**BOWL DEPTH** 200MM

MIN CABINET SIZE 500MM





OPTIONAL ACCESSORIES (SEE FOLD OUT PAGE)





INSET

**ABEY** LAGO 180\*

OVERALL SINK SIZE L660MM X W450MM

BOWL DEPTH S 160MM | L 200MM

MIN CABINET SIZE 700MM



CODE No. LG180

**INCLUDED ACCESSORIES** 





OPTIONAL ACCESSORIES (SEE FOLD OUT PAGE) 02 13 25 26

INSET

**ABEY LAGO 200\*** 

**OVERALL SINK SIZE** L840MM X W450MM

**BOWL DEPTH** 200MM | 200MM MIN CABINET SIZE 900MM



CODE No. LG200

INCLUDED ACCESSORIES





OPTIONAL ACCESSORIES (SEE FOLD OUT PAGE)







INSET

# **ABFY** NUOUEEN THE HAWKSBURY

OVERALL SINK SIZE L406MM X W466MM

**BOWL DEPTH** 200MM

MIN CABINET SIZE 500MM



CODE No. INCLUDED Q100 ACCESSORIES



LIMITED STOCK



OPTIONAL ACCESSORIES (SEE FOLD OUT PAGE)



LIMITED STOCK

INSET

# **ABEY** NUQUEEN THE DAINTREE\*

OVERALL SINK SIZE L796MM X W475MM

**BOWL DEPTH** 200MM | 200MM MIN CABINET SIZE 900MM



INCLUDED ACCESSORIES







OPTIONAL ACCESSORIES (SEE FOLD OUT PAGE) 01 08 28 29



CODE No.

NEW

# **ABFY NUOUEEN THE** HAWKSBURY

OVERALL SINK SIZE L396MM X W446MM

**BOWL DEPTH** 200MM

MIN CABINET SIZE 500MM



CODE No. NO100

INCLUDED **ACCESSORIES** 





OPTIONAL ACCESSORIES (SEE FOLD OUT PAGE)



# **ABEY NUOUEEN THE BRISBANE\***

**OVERALL SINK SIZE** L681MM X W446MM

BOWL DEPTH S 180MM | L 200MM

MIN CABINET SIZE 800MM



CODE No NQ180

INCLUDED ACCESSORIES





OPTIONAL ACCESSORIES (SEE FOLD OUT PAGE)



INSET

**ABFY** 

# **NUOUEEN THE DAINTREE\***

OVERALL SINK SIZE L782MM X W446MM

**BOWL DEPTH** 190MM | 190MM MIN CABINET SIZE 900MM



CODE No. INCLUDED NQ200 **ACCESSORIES** 





OPTIONAL ACCESSORIES (SEE FOLD OUT PAGE)



# ABEY LUGANO 460SU

OVERALL SINK SIZE L960MM X W440MM

**BOWL DEPTH** 210MM

MIN CABINET SIZE 600MM



CODE No. ST460SU



OPTIONAL ACCESSORIES (SEE FOLD OUT PAGE)



# **ABEY** LUGANO 460DU

OVERALL SINK SIZE L1160MM X W440MM

BOWL DEPTH S 190MM | L 210MM

MIN CABINET SIZE 900MM



CODE No. ST460DU

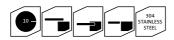




# **ABEY LUGANO 340DU**

**OVERALL SINK SIZE** L1160MM X W440MM

**BOWL DEPTH** 190MM | 190MM MIN CABINET SIZE 800MM



CODE No. ST340DU



OPTIONAL ACCESSORIES (SEE FOLD OUT PAGE)





### PIAZZA RANGE

Our Piazza Finishes are achieved using a process called "Physical Vapor Deposition" (PVD). There are three stages to this process.

Firstly, the stainless steel used to manufacture the sinks surface is shot-peened to create a harder and more durable surface that is both scratch resistant and impact-resistant.

Once this is completed, a Titanium Oxide Coating is deposited on the surface of the sink as a pure metal coating. This process transfers the titanium at a molecule level providing an extremely hardwearing coloured layer. Lastly, a nano-resin layer of hydrophobic active substance provides a long lasting, ultra-thin, durable and easy-to-clean surface.



ABEY PIAZZA 340

OVERALL SINK SIZE L390MM X W445MM

**BOWL DEPTH** 200MM

MIN CABINET SIZE 500MM

CODE No.

CR340B

CR340CO CR340G

CODE No.

CR500B



INCLUDED **ACCESSORIES** 







OPTIONAL ACCESSORIES (SEE FOLD OUT PAGE)



# **ABEY** PIAZZA 500

OVERALL SINK SIZE L545MM X W445MM

**BOWL DEPTH** 200MM

MIN CABINET SIZE 600MM



INCLUDED

**ACCESSORIES** 





OPTIONAL ACCESSORIES (SEE FOLD OUT PAGE) 02 10 24 40 41 70

# EUREKA GOLD



**OVERALL SINK SIZE** L758MM X W445MM

CODE No. CR340DB CR340DCO CR340DG



INCLUDED



OPTIONAL ACCESSORIES (SEE FOLD OUT PAGE) 02 10 24 40 41 70

#### **BOWL DEPTH** 200MM | 200MM



MIN CABINET SIZE 800MM













**OVERALL SINK SIZE** L889MM X W445MM

**BOWL DEPTH** 200MM | 200MM









1000MM



# **ABEY** PIAZZA 340

OVERALL SINK SIZE L390MM X W445MM

**BOWL DEPTH** 200MM

MIN CABINET SIZE 500MM



CODE No. CR340

INCLUDED **ACCESSORIES** 





OPTIONAL ACCESSORIES (SEE FOLD OUT PAGE)









# **ABEY** PIAZZA 540

OVERALL SINK SIZE L590MM X W445MM

**BOWL DEPTH** 200MM

MIN CABINET SIZE 700MM



CODE No. CR540

INCLUDED ACCESSORIES





OPTIONAL ACCESSORIES (SEE FOLD OUT PAGE)
02 10 24 40 41



# **ABEY** PIAZZA 340D

**OVERALL SINK SIZE** L758MM X W445MM

**BOWL DEPTH** 200MM | 200MM MIN CABINET SIZE 800MM



CODE No. CR340D

INCLUDED ACCESSORIES





OPTIONAL ACCESSORIES (SEE FOLD OUT PAGE) 02 10 24 40 41 56

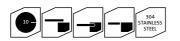


**ABEY** PIAZZA 720

OVERALL SINK SIZE L770MM X W445MM

**BOWL DEPTH** 200MM

MIN CABINET SIZE 900MM



CODE No. CR720

INCLUDED **ACCESSORIES** 





OPTIONAL ACCESSORIES (SEE FOLD OUT PAGE)







# ABEY PIAZZA 500D

OVERALL SINK SIZE L889MM X W445MM

BOWL DEPTH 200MM | 200MM

304 STAINLESS STEEL









OPTIONAL ACCESSORIES (SEE FOLD OUT PAGE)





# ABEY 316 MARINE GRADE STAINLESS STEEL

An Alfresco area would not be complete without a Sink and Kitchen Mixer that can stand the elements. Abey has created a range of 316 Marine Grade Stainless Steel Sinks and Kitchen Mixers which are functional a swell as inspirational.

Marine Grade Stainless Steel 316, due to the presence of molybdenum, is considerably more resistant to corrosive environments than the standard 304 stainless you will find in many indoor kitchen sinks and tapware. Marine Grade 316 is appropriate and suitable for sea water environments, coastal and marine applications. Because of its greater resistance to oxidation, it is the only choice for an alfresco area.



# ABEY 316 STAINLESS STEEL CODE No. ALFRESCO SINK 340\*

FRA340

OVERALL SINK SIZE L380MM X W440MM

**BOWL DEPTH** 

MIN CABINET SIZE





OPTIONAL ACCESSORIES (SEE FOLD OUT PAGE)

# ABEY 316 STAINLESS STEEL **ALFRESCO SINK 540\***

FRA540

CODE No. FRA700

**OVERALL SINK SIZE** L580MM X W440MM

**BOWL DEPTH** 220MM

MIN CABINET SIZE 700MM





OPTIONAL ACCESSORIES (SEE FOLD OUT PAGE)



# ABFY 316 STAINLESS STEEL **ALFRESCO SINK 700\***

**OVERALL SINK SIZE** L740MM X W440MM

**BOWL DEPTH** 230MM

MIN CABINET SIZE 800MM





OPTIONAL ACCESSORIES (SEE FOLD OUT PAGE)



# **ABFY** 316 STAINLESS STEEL **CONOS PRO** KITCHEN TAP **MIXER**

5 STAR, 61 /MIN WELS REGISTRATION #T33133



CODE No. 528006



**ABFY** 316 STAINLESS STEEL LAIOS **KITCHEN** MIXER

4 STAR. 6.51 /MIN WELS REGISTRATION #T33135



CODE No. 517000



## **ABFY** 316 STAINLESS STEEL LAIOS PULL OUT KITCHEN MIXER

5 STAR 61 /MIN WELS REGISTRATION #T33134



CODE NO. 517120



**ABFY** 316 STAINLESS STEEL **PULL OUT KITCHEN** MIXER

5 STAR. 51/MIN WELS REGISTRATION #T36679(V)



CODE NO. KTA037-316-BR





# ABEY **EURONOX 100**

OVERALL SINK SIZE L860MM X W500MM

BOWL DEPTH 175MM MIN CABINET SIZE 500MM



#### CODE No. EUA100L

EUA100L EUA100R

NOTE. L Indicates left bowl positioning. R Indicates right bowl positioning.



OPTIONAL ACCESSORIES (SEE FOLD OUT PAGE)



# ABEY **EURONOX 180**

OVERALL SINK SIZE L1160MM X W500MM

BOWL DEPTH 175MM | 175MM MIN CABINET SIZE 800MM



CODE No. EUA180L EUA180R

NOTE. L Indicates left bowl positioning. R Indicates right bowl positioning.



OPTIONAL ACCESSORIES (SEE FOLD OUT PAGE)



# ABEY **EN 100**

OVERALL SINK SIZE L840MM X W480MM

BOWL DEPTH 165MM MIN CABINET SIZE 500MM



#### CODE No. EN100L EN100R

NOTE.

L Indicates left bowl positioning. R Indicates right bowl positioning.







# ABEY **EN 175**

OVERALL SINK SIZE L1080MM X W480MM

BOWL DEPTH 165MM | 165MM MIN CABINET SIZE 700MM



#### CODE No. EN175L EN175R

NOTE. L Indicates left bowl positioning. R Indicates right bowl positioning.



OPTIONAL ACCESSORIES (SEE FOLD OUT PAGE)



# ABEY EN 200

OVERALL SINK SIZE L1140MM X W480MM

BOWL DEPTH 165MM | 165MM MIN CABINET SIZE 800MM



#### CODE No. EN200L EN200R

NOTE. L Indicates left bowl positioning. R Indicates right bowl positioning.



OPTIONAL ACCESSORIES (SEE FOLD OUT PAGE)





# ABEY PREPARATION ISLAND CANALE SLIM PSA900

OVERALL SINK SIZE L874MM X W145MM

BOWL DEPTH 203-217MM MIN CABINET SIZE 1000MM



CODE No. PSA900



# ABEY PREPARATION ISLAND CANALE SLIM PSA1200

OVERALL SINK SIZE L1155MM X W145MM

BOWL DEPTH 203-217MM MIN CABINET SIZE 1200MM



CODE No. PSA1200











CODE No. BS1 STAINLESS STEEL BS1B BLACK PEARL BS1CO ARTISAN COPPER BS1G EUREKA GOLD

OVERALL SINK SIZE L360MM X W360MM

BOWL DEPTH 160MM

MIN CABINET SIZE 450MM









# **ABEY BAR**

# BS2





CODE No. BS2 STAINLESS STEEL BS2B BLACK PEARL BS2CO ARTISAN COPPER

BS2G EUREKA GOLD OVERALL SINK SIZE L370MM X W450MM

BOWL DEPTH 160MM

MIN CABINET SIZE



# SCHOCK BAR EURO ER100



CODE No. ER-100B ONYX ER-100W ALPINA ER-100C CONCRETE ER-100CR CROMA OVERALL SINK SIZE 435MM ROUND

BOWL DEPTH 200MM

MIN CABINET SIZE 500MM



### **ABEY BAR** THE YARRA PR6





#### CODE No. PR6

OVERALL SINK SIZE 450MM ROUND **BOWL DEPTH** 185MM

MIN CABINET SIZE



## **ABEY LAUNDRY** LT100



CODE No. LT100 LT100B (WITH OVERFLOW)

OVERALL SINK SIZE L390MM X W450MM

BOWL DEPTH 230MM

304

STAINLESS STEEL

MIN CABINET SIZE

### ABEY LAUNDRY LT120



CODE No. LT120 LT120B (WITH OVERFLOW)

OVERALL SINK SIZE L470MM X W450MM

BOWL DEPTH 250MM

MIN CABINET SIZE 500MM



NEW







# ABEY LAUNDRY LT110



CODE No. LT110 LT110B (WITH OVERFLOW)

LEICHARDT LT45D OVERALL SINK SIZE L410MM X W450MM



ABEY LAUNDRY

THE DOUBLE

LT45DB (WITH OVERFLOW) LT45DC (WITH BYPASS & OVERFLOW)

OVERALL SINK SIZE L860MM X W510MM

BOWL DEPTH 260MM | 260MM

MIN CABINET SIZE







**BOWL DEPTH** 250MM











# ABEY LAUNDRY THE LODDEN PR45





#### CODE No.

PR45 PR45A (WITH BYPASS) PR45B (WITH OVERFLOW) PR45C (WITH BYPASS & OVERFLOW)

OVERALL SINK SIZE L600MM X W500MM

BOWL DEPTH

MIN CABINET SIZE

# ABEY LAUNDRY THE LEICHARDT LTS45UX





#### CODE No. LTS45UX LTS45UB (WITH OVERFLOW)

OVERALL SINK SIZE L458MM X W509MM

BOWL DEPTH

MIN CABINET SIZE

# ABEY LAUNDRY THE LEICHARDT LTS45





#### CODE No.

LTS45 LTS45A (WITH BYPASS) LTS45B (WITH OVERFLOW) LTS45C (WITH BYPASS & OVERFLOW)

OVERALL SINK SIZE L456MM X W522MM

BOWL DEPTH

MIN CABINET SIZE

# ABEY LAUNDRY **The Hunter Al100**





#### CODE No. AL100 AL100A (WITH BYPASS)

OVERALL SINK SIZE

BOWL DEPTH 200MM

MIN CABINET SIZE

# ABEY LAUNDRY THE LATROBE LT70





#### CODE No

LT70B (WITH OVERFLOW) LT70C (WITH BYPASS & OVERFLOW)

OVERALL SINK SIZE L726MM X W500MM

BOWL DEPTH 260MM

MIN CABINET SIZE 800MM

# SCHOCK LAUNDRY VIRTUS VN100XL



#### CODE No.

VN-100XLB ONYX VN-100XLW ALPINA VN-100XLC CONCRETE VN-100XLCR CROMA

OVERALL SINK SIZE L838MM X W530MM

BOWL DEPTH 240MM

MIN CABINET SIZE 900MM



# **ABEY** PACKAGES

# **ABFY LUCIA 190**



INSET, FLUSHMOUNT OR UNDERMOUNT L608MM X W440MM

#### LUA190T

Includes sink, cutting board, drainer tray with 3K1 pin lever mixer

#### LUA190T2

Includes sink, cutting board, drainer tray with SK5-AV goose neck pull out mixer

#### LUA190T5

Includes sink, cutting board, drainer tray with 2K1 square neck mixer





# ABFY **LUCIA 200**



INSET, FLUSHMOUNT OR UNDERMOUNT L724MM X W440MM

#### LUA200T

Includes sink, cutting board, drainer tray with 3K1 pin lever mixer

#### LUA200T2

Includes sink, cutting board, drainer tray with SK5-AV goose neck pull out mixer

#### LUA200T5

Includes sink, cutting board, drainer tray with 2K1 square neck mixer



OR



OR





# **ABFY** LUCIA 221



INSET, FLUSHMOUNT OR UNDERMOUNT L769MM X W440MM

# ABFY

# ALFRESCO 340



INSET, FLUSHMOUNT OR UNDERMOUNT L380MM X W440MM

#### LUA221T

Includes sink, cutting board, drainer tray with

# 3K1 pin lever mixer



LUA221T2

Includes sink, cutting

board, drainer tray

with SK5-AV goose

neck pull out mixer

LUA221T5

Includes sink, cutting board, drainer tray with 2K1 square neck mixer





Includes Sink, 517000



# FRA340T

Drainer Tray with 316 Stainless Steel Mixer







FRA340T2



# ABEY MONTEGO 360D



INSET, FLUSHMOUNT OR UNDERMOUNT L775MM X W450MM

#### MOA360DT

Includes sink, cutting board drainer tray with 3K2 side lever mixer MOA360DT2

Includes sink, cutting board, drainer tray with 3K4 goose neck side lever mixer

#### MOA360DT3

Includes sink, cutting board, drainer tray with 3K6 side lever mixer

#### MOA360DT4

Includes sink, cutting board, drainer tray with SK5-AV kitchen mixer





OR

# ABEY MONTEGO 420D



INSET, FLUSHMOUNT OR UNDERMOUNT L775MM X W450MM

#### MOA420DT

Includes sink, cutting board, drainer tray with 3K2 side lever mixer

#### MOA420DT2

Includes sink, cutting board, drainer tray with 3K4 goose neck side lever mixer

# MOA420DT3

Includes sink, cutting board, drainer tray with 3K6 side lever mixer

# MOA420DT4

Includes sink, cutting board, drainer tray with SK5-AV kitchen mixer



# ABEY ALFRESCO 540



INSET, FLUSHMOUNT OR UNDERMOUNT L580MM X W440MM

#### FRA540T

Includes Sink, Drainer Tray with 316 Stainless Steel Mixer 517000



OP



Drainer Tray with 316

Stainless Steel Pull

FRA540T2

Includes Sink,

# ABEY ALFRESCO 700



INSET, FLUSHMOUNT OR UNDERMOUNT L740MM X W440MM

# FRA700T

Includes Sink, Drainer Tray with 316 Stainless Steel Mixer 517000

#### FRA700T2

Includes Sink, Drainer Tray with 316 Stainless Steel Pull Out Mixer 517120



OR



# **ABEY** PACKAGES

# **SCHOCK TYPOS TD100**



INSET L860MM X W500MM



TD100TB Includes sink and ISA mixer in Onyx

TD100TC

Includes sink and



TD100TCR



ISA mixer in Concrete

TD100TW Includes sink and ISA mixer in Alpina

# **SCHOCK TYPOS TD200**



INSET L1160MM X W500MM

TD200TB Includes sink and ISA mixer in Onyx



Includes sink and







**CHAMBORD** 

**CLOTAIRE-1W** 



TD200TW Includes sink and ISA mixer in Alpina



# **SCHOCK TYPOS TN200**



INSET OR UNDERMOUNT L860MM X W500MM



### Includes sink and ISA mixer in Onyx

TN200TC

Includes sink and

ISA mixer in Concrete



TN200TCR

Includes sink and ISA mixer in Croma



#### Includes sink and Provincial mixer in Chrome



CLOTAIRE-1WT

IINSET.

FLUSHMOUNT

OR UNDERMOUNT L595MM X W500MM

CLOTAIRE-1WTBN Includes sink and Provincial mixer in

CLOTAIRE-1WTBR Includes sink and Provincial mixer

in Bronze



Brushed Nickel



# **SCHOCK FORMHAUS FD100**



INSET, L1000MM X W500MM

#### FD100LBT

Includes sink, cutting board, dish rack with ISA mixer in Onyx







Includes sink, cutting board, dish rack and ISA PULL OUT Mixer in Onyx



# FD100LWT2

OR

OR

Includes sink, cutting board, dish rack and ISA PULL OUT Mixer in Alpina

Includes sink, cutting board,dish rack with ISA mixer in Alpina

FD100LWT





# SCHOCK **FORMHAUS FD200**



INSET, L1160MM X W500MM

#### FD200LBT

Includes sink, cutting board, dish rack with ISA mixer in Onyx



FD200LBT2

Includes sink, cutting board, dish rack and ISA PULL OUT Mixer in Onyx





#### FD200LWT

OR

OR

Includes sink, cutting board, dish rack with ISA mixer in Alpina





#### FD200LWT2

Includes sink, cutting board, dish rack and ISA PULL OUT Mixer in Alpina







# **CHAMBORD CLOTAIRE-2W**



INSET. FLUSHMOUNT OR UNDERMOUNT L800MM X W500MM

#### CLOTAIRE-2WT Includes sink and Provincial pull out

mixer in Chrome



OR



mixer in Brushed Nickel

CLOTAIRE-2WTBN

Includes sink and

Provincial pull out

OR



CLOTAIRE-2WTBR

Includes sink and

Provincial pull out

mixer in Bronze

# **CHAMBORD CLOTAIRE 3W**



INSET. FLUSHMOUNT OR UNDERMOUNT L898MM X W660MM

#### CLOTAIRE-3WT Includes sink and Provincial pull out

mixer in Chrome

#### CLOTAIRE-3WTBN Includes sink and

Provincial pull out mixer in Brushed Nickel

#### CLOTAIRE-3WTBR

Includes sink and Provincial pull out mixer in Bronze



OR



OR



# **ABEY** PACKAGES

**Abey's** quality sink packages include our popular sink designs, your choice of kitchen mixer as well as a chopping board and drainer tray.





UNDERMOUNT L840MM X W450MM

LG200UT5

Includes sink, cutting

board, drainer tray

with 2K1 square

neck mixer

# L840/M/M X W450

#### LG200UT

Includes sink, cutting board, drainer tray with 3K1 standard mixer.

### LG200UT2

Includes sink, cutting board, drainer tray with SK5-AV Gooseneck pull out mixer.



**F** 

# ABEY LAGO 180U



UNDERMOUNT L660MM X W450MM

#### LG180UT

Includes sink, cutting board, drainer tray with 3K1 standard mixer.

#### LG180UT2

Includes sink, cutting board, drainer tray with SK5-AV gooseneck pull out mixer.

LG180UT5

Includes sink, cutting board, drainer tray with 2K1 square neck mixer.







# ABEY **NUQUEEN NQ200**



INSET OR UNDERMOUNT L782MM X W446MM X D190MM

#### NQ200T11

304 Stainless Steel Drain Tray 304 Stainless Steel Square Neck Kitchen Mixer 4 Star, 6.5L/min



# NQ200T10

OR

304 Stainless Steel Drain Tray 304 Stainless Steel Gooseneck Kitchen Mixer 4 Star, 6.5L/min



# ABEY NUQUEEN NQ180



INSET OR UNDERMOUNT L681MM X W446MM X D L200MM/ S180MM

#### NQ180T11

304 Stainless Steel Drain Tray 304 Stainless Steel Square Neck Kitchen Mixer 4 Star, 6.5L/min



#### NQ180T10

304 Stainless Steel Drain Tray 304 Stainless Steel Gooseneck Kitchen Mixer 4 Star, 6.5L/min







# ABEY **LAGO 200**



INSET L840MM X W450MM

#### LG200T

Includes sink, cutting board, drainer tray with 3K1 standard mixer.

# LG200T2

Includes sink, cutting board, drainer tray with SK5-AV gooseneck pull out mixer.

#### LG200T5

Includes sink, cutting board, drainer tray with 2K1 square neck mixer.











# ABEY **LAGO 180**



INSET L660MM X W450MM

#### LG180T

Includes sink, cutting board, drainer tray with 3K1 standard mixer.

#### LG180T2

Includes sink, cutting board, drainer tray with SK5-AV gooseneck pull out mixer.

#### LG180T5

Includes sink, cutting board, drainer tray with 2K1 square neck mixer.













BRUSHED

NICKEL

BLACK

METAL

RRIISHED

CHROME

# **GESSI**COLLECTION

As a genuine Italian company, **Gessi** focuses on uncompromising craftsmanship, and a new style of living with designs that are to be experienced, not just admired. Everything Gessi creates, and every process involved in the creation, considers the environment in which we live in and the environment in which the product resides. This is one of the many reasons Gessi is actively sought after by architects, interior designers and creatives for not only their work space, but also their private residences, hotels and even yachts. Gessi is committed to designing innovatively using state-of-the-art technology, while also having a low environmental impact. They excel at creating sharp design and finishes, while using the highest quality material and meticulous Italian workmanship.



BLACK

METAL

BRUSHER

BLACK

BRUSHED

NICKEL

CHROME







# GESSI HAPPY PULL OUT SINK MIXER

5 STAR FLOW RATE 6.0/L MIN WELS REGISTRATION #T32119 MADE IN ITALY



#### CODE No. 60061GB GLOSS BLACK 60061GW GLOSS WHITE 60061R GLOSS RED



GESSI MESH PULL OUT KITCHEN MIXER 5 STAR FLOW RATE 5.0/L MIN

WELS REGISTRATION #T32121 MADE IN ITALY



#### CODE NO. 60003BNB BRUSHED NICKEL/ BLACK HANDLE



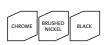




#### NEW

## **GESSI PROTON** KITCHEN MIXER

4 STAR FLOW RATE 7.0/L MIN WELS REGISTRATION #T32105 MADE IN ITALY



#### CODE No. 17175 CHROMF 17175BN BRUSHED NICKEL 17175B BLACK



#### NEW

### **GESSI PROTON PULL OUT DUAL SPRAY** KITCHEN MIXER

5 STAR FLOW RATE 5.0/L MIN WELS REGISTRATION #T32118 MADE IN ITALY

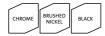


CODE No. 17177 CHROME 17177BN BRUSHED NICKEL 17177B BLACK SPOUT



## **GESSI PROTON** CONCEALED **PULL OUT** KITCHEN MIXER

5 STAR FLOW RATE 6.0/L MIN WELS REGISTRATION #T30088 MADE IN ITALY



#### CODE No.

17153 CHROME 17153BN BRUSHED NICKEL 17153B BLACK



## **GESSI EMPORIO PULL OUT** KITCHEN MIXER

4 STAR FLOW RATE 7.5/L MIN WELS REGISTRATION #T24574 MADE IN ITALY

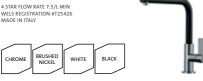


#### CODE No. 29811 CHROME 29811BN BRUSHED NICKEL



## **GESSI EMPORIO KITCHEN** MIXER

WELS REGISTRATION #T25426



CODE No.

17051 CHROME

17051BN BRUSHED NICKEL

17051B BLACK SPOUT

### **GESSI EMPORIO PULL OUT** KITCHEN MIXER

5 STAR FLOW RATE 6.0/L MIN WELS REGISTRATION #T25477 MADE IN ITALY



# CODE No.

17053 CHROME 17053BN BRUSHED NICKEL 17053W WHITE SPOUT 17053B BLACK SPOUT



### **GESSI EMPORIO PULL OUT** (DUAL SPRAY) KITCHEN MIXER

5 STAR FLOW RATE 6.0/L MIN WELS REGISTRATION #T31062 MADE IN ITALY



#### CODE No

37064 CHROME 37064BN BRUSHED NICKEL 37064W WHITE SPOUT 37064B BLACK SPOUT



## **GESSI EMPORIO PULL OUT DUAL FUNCTION SPRAY** KITCHEN MIXER

5 STAR FLOW RATE 6.0/L MIN WELS REGISTRATION #T30051 MADE IN ITALY



### CODE No.

23543 CHROME 23543BN BRUSHED NICKEL



ARMANDO

# ARMANDOVICARIOCOLLECTION

Located in Gozzano, Italy, **Armando Vicario** are renowned for their modern design and high-quality kitchen tapware. Their products have been selling for over 40 years, and have consistently used professionalism, experience and constant engagement to produce high-quality taps for a modern design and reliable "Made in Italy" mark. Sleek, simple and stylish — the Armando Vicario range displays European elegance that is designed to last and to impress.

Their well-articulated product range starts from modern single lever mixers in a young and functional design, to the most classic old time pieces.





CODE No

SK5-AV CHROME



CHROME WELS REGISTRATION #T37948

ONY

MADE IN ITALY

FINISHES WELS REGISTRATION #T37948(V)

CONCRETE

CROMA













4 STAR FLOW RATE 7.5/L MIN CHROME WELS REGISTRATION #T25594 FINISHES WELS REGISTRATION #T25594(V) MADE IN ITALY



# CODE No. LUZ CHROME LUZ-BC BRUSHED CHROME LUZ-B BLACK



# ARMANDO VICARIO LUZ 1 **PULL OUT**

4 STAR FLOW RATE 7.5/L MIN CHROME WELS REGISTRATION #T21841 FINISHES WELS REGISTRATION #T21841(V) MADE IN ITALY



# CODE No.

LUZ-1 CHROME LUZ-1BC BRUSHED CHROME LUZ-1B BLACK

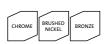






### ARMANDO VICARIO SINGLE LEVER KITCHEN MIXER

4 STAR FLOW RATE 7.5/L MIN WELS REGISTRATION #T25595 FINISHES WELS REGISTRATION #T25595(V)



#### CODE No 2050C CHROMF 2050BN BRUSHED NICKEL 2050BR BRONZE



### ARMANDO VICARIO **PROVINCIAL PALAIS**

4 STAR FLOW RATE 7.5/L MIN CHROME WELS REGISTRATION #T25199 FINISHES WELS REGISTRATION #T25199(V)

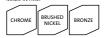


CODE No.
PALAIS CHROME
PALAIS-BN BRUSHED NICKEL
PALAIS-BR BRONZE



## ARMANDO VICARIO **PROVINCIAL EXPOSED BREECH SET**

3 STAR FLOW RATE 9.0/L MIN WELS REGISTRATION #T26558 FINISHES WELS REGISTRATION #T26558(V)



CODE No. 400160 CHROME 400160BN BRUSHED NICKEL 400160BR BRONZE



#### ARMANDO **VICARIO PROVINCIAL** SINGLE LEVER KITCHEN MIXER WITH PULL OUT

5 STAR FLOW RATE, 6.0L/MIN CHROME WELS REGISTRATION #T31039 FINISHES WELS REGISTRATION #T31039(V) MADE IN ITALY



#### CODE No. 400674 CHROME 400674BN BRUSHED NICKEL 400674BR BRONZE



### ARMANDO VICARIO **PROVINCIAL** MIXER WITH **SPRAY**

5 STAR FLOW RATE 5.0/L MIN CHROME WELS REGISTRATION #T32658 FINISHES WELS REGISTRATION #T32658(V) MADE IN ITALY







# GARETHASHTONCOLLECTION

Gareth Ashton captures the essence of global design. Its range is built on the latest technologies, practices and solutions in the industry to ensure their customer a pleasurable kitchen experience with modern tapware. Using their unique heritage of innovation, Gareth Ashton continues to bring contemporary style into the homes and spaces of Australia. Today, Gareth Ashton offers not only kitchen tapware solutions, but also a complete bathroom look with toilets, basins, baths, showers and accessories.

They use a contemporary design of minimalism, sleek lines and a combination of organic and angular shapes — Gareth Ashton is, and always will be, a perfect addition to any modern kitchen space.

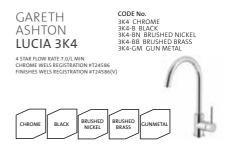














## **GARETH** ASHTON LUCIA 3K5 (SPRING COIL PULL DOWN)

5 STAR FLOW RATE 5.0/L MIN WELS REGISTRATION #T17044





CODE No.

# **GARETH** ASHTON 3K6-B BIACK 3K6-BB BRUSHED BRASS 3K6-BB BRUSHED NICKEL 3K6-BM BRUSHED NICKEL 3K6-GM GUN METAL ASHTON MIXER 3K6 PULL OUT

4 STAR FLOW RATE 6.5L/MIN WELS REGISTRATION #T31037 FINISHES WELS REGISTRATION #T31037(V)





CODE No.

3K6 CHROME

### GARETH **ASHTON** LUCIA PULL OUT SPRAY MIXER

5 STAR FLOW RATE 5.0/L MIN WELS REGISTRATION #T37180





# **GARETH** ASHTON 316 STAINLESS STEEL

5 STAR FLOW RATE 5.0/L MIN WELS REGISTRATION #T36679(V)





BRUSHED NICKEL



5 STAR FLOW RATE 5.0/L MIN WELS REGISTRATION #T37938 (V) FINISHES 6K1-B BLACK
6K1-BB BRUSHED BRASS
6K1-BN BRUSHED NICKEL
6K1-GM GUNMETAL

BRUSHED
BRUSHED
BRASS

GARETH ASHTON CONIC 5K1 C (LED)

5 STAR FLOW RATE 6.0/L MIN WELS REGISTRATION #T25317



#### CODE No. 5K1-C CHROME

CODE No.

6K1



GARETH
ASHTON
CONIC 5K2

(CONCEALED PULL OUT)

5 STAR FLOW RATE 6.0/L MIN WELS REGISTRATION #T26148



#### CODE No. 5K2 CHROME



#### NEV

### GARETH ASHTON INDUSTRIAL PULL OUT

5 STAR FLOW RATE 5.0/L MIN CHROME WELS REGISTRATION #T37942 FINISHES WELS REGISTRATION #T37942(V)



#### CODE No. 7K1-B BLACK



#### NEW

# GARETH ASHTON INDUSTRIAL DUAL FUNCTION PULL OUT

5 STAR FLOW RATE 5.0/L MIN WELS REGISTRATION #T38258









**ASHTON** 304 KTA011 SOUARE NECK KITCHEN MIXER

4 STAR FLOW RATE 6.5/L MIN WELS REGISTRATION T35917 (V)



# CODE No KTA-011 CHROMF KTA011-BR BRUSHED STEEL KTA011-B MATT BLACK

KTA014-BR BRUSHED STEEL

KTA014-CO ARTISAN COPPER

KTA014-B MATT BLACK

KTA014-BP BLACK PEARL

KTA014-G EUREKA GOLD

MATCHES WITH PIAZZA SINK FINISHES

**GARETH ASHTON** 304 KTA014 **GOOSE NECK PULL OUT** KITCHEN MIXER

5 STAR FLOW RATE 5.5/L MIN WELS REGISTRATION #T36022 (V)

RRIISHED MATT STEEL

ARTISAN COPPER GOLD

CODE No.

**GARETH ASHTON** 304 KTA029 GOOSE NECK KITCHEN MIXER

4 STAR FLOW RATE 6.5/L MIN WELS REGISTRATION #T36965(V)

BRUSHED STEEL BLACK CODE No. KTA029 CHROME KTA029-BR BRUSHED STEEL



GARETH **ASHTON** 304 BTA014 **GOOSE NECK** BAR SINK MIXER

4 STAR FLOW RATE 6.5/L MIN WELS REGISTRATION #T36964 (V)

BRUSHED BLACK PEARL

EUREKA GOLD

ΔΡΤΙΚΔΝ

COPPER

CODE No.

BTA014-BP BLACK PEARL

MATCHES WITH BAR SINK

FINISHES BTA014-BR BRUSHED STEEL BTA014-CO ARTISAN COPPER



# ABEY MALIBU P

4 STAR FLOW RATE 7.0/L MIN WELS REGISTRATION #T25890



# CODE No. MALIBUP CHROME

CODE No. MALIBUQ CHROME



# ABEY MIXMASTER

3 STAR FLOW RATE 8.0/L MIN WELS REGISTRATION #T17036



CODE No. MK2-D CHROME



# CHROME

# ABEY MALIBU O

4 STAR FLOW RATE 7.0/L MIN WELS REGISTRATION #T25889



### ABEY DISABLED MIXER

CHROME

CHROME

3 STAR FLOW RATE 8.0/L MIN WELS REGISTRATION #T17036(V)





# **ABEY** MIXMASTER (PULL OUT SPRAY)

4 STAR FLOW RATE 6.5/L MIN WELS REGISTRATION #T17145



#### CODE No. MPOSM CHROME



# ABEY MIXMASTER

4 STAR FLOW RATE 7.5/L MIN WELS REGISTRATION #T17035



# CODE No.

MK1 CHROME





 $The information within this Kitchen Collection is current as of July 2021. For up-to-date information, please visit {\it abey.com.au}$ 

# ACCESSORIES

DR006 STAINLESS STEEL DISH RACK



DR007 STAINLESS STEEL DISH RACK



DTA23 SCHOCK DRAIN TRAY

02



CNA-5-388 CONCERTINA 5 SECTION



ADT1 STAINLESS STEEL DRAIN TRAY



DTA16 STAINLESS STEEL DRAIN TRAY



DT-05 STAINLESS STEEL DRAIN TRAY



DTA08
DRAIN TRAY
LIMITED STOCK



SLCB SLIDING BAMBOO CUTTING BOARD



1TOF29 CUTTING BOARD WITH MAGNETS



CBB390 CUTTING BOARD



CBB220 CUTTING BOARD



AQCB BAMBOO CUTTING BOARD



SBCB CUTTING BOARD



CBB210PZ BAMBOO CUTTING BOARD



CBB245
BAMBOO SMALL CUTTING BOARD



1VSOF STAINLESS STEEL DRAINER



1VOF
STAINLESS
STEEL COLANDER



COA29 COLANDER



CBB386S CUTTING BOARD



CBB368 LARGE BAMBOO CUTTING BOARD



629371RG/629370PUR TRIM KIT ROSE GOLD/BLACK



629371BN TRIM KIT BRUSHED NICKEL



629373BN/629372PUR TRIM KIT ROSE GOLD/BRUSHED NICKEL/ BLACK



629373BN TRIM KIT BRUSHED NICKEL



629018 EASY CARE CLEANING KIT



629019
EASY CARE BRIGHTENER
(SUITABLE FOR WHITE SINKS)



629309RG/629309BN/629309PUR TRIM KIT ROSE GOLD/BRUSHED NICKEL /BLACK



629320RG/629320BN/629320PUR
TRIM KIT ROSE GOLD/BRUSHED NICKEL



DG1 DRAIN GRID



DTA18-316 ALFRESCO DRAIN TRAY



629099 PRO CARE SET (SUITABLE FOR CRISTADUR SINKS)



CBB328 BAMBOO CUTTING BOARD



CNA-3-845 UNIVERSAL CONCERTINA




COA-53 STAINLESS STEEL COLANDER



CBFR182 UNIVERSAL 3 PIECE CUTTING BOARD

















#### VICTORIA

Abev Head Office

57-81 Abev Rd

Cobblebank

Ph: 03 9747 7777

Selection Gallery

335 Ferrars St

Albert Park

**Ph**: 03 8696 4000

#### **NEW SOUTH WALES**

Selection Gallery

1E Danke St

Waterloo

Ph: 02 8572 8500

#### OUEENSLAND

#### Office

33–35 Blue Eagle Dr

Meadowbrook

Ph: 1800 809 143

Selection Gallery

94 Petrie Tce

Brisbane

Ph: 07 3369 4777

#### NORTHERN TERRITORY

Ph: 1800 809 143

#### SOUTH AUSTRALIA

Ph: 1800 809 143

#### TASMANIA

Ph: 1800 809 143

#### WESTERN AUSTRALIA

Selection Gallery

12 Sundercombe St

Ochorna Park

Ph: 08 9208 4500

OCT 2021



The information within this Kitchen Collection is current as of July 2021. For up-to-date information, please visit abey.com.au. Abey recommends sink cut outs to only be undertaken with the actual physical product as a guide.

#### **I N F O R M A T I O N** A B E Y

Abey's Selection Galleries specialise in showcasing the latest trends and designs from Italy. With a large range on offer, you can create a Kitchen that is tailored to your taste whilst displaying the latest in European styling. With a qualified design team to assist you, immerse yourself in the selection process at one of our galleries today.