



Overview

The ECIPower LiFePO4 12V 5Ah rechargeable battery is optimized for low rate applications which require high energy density.

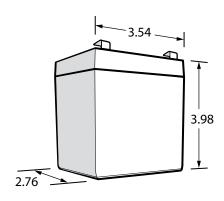
Features

- · High energy density
- Automatic protection with internal battery management system
- Low self-discharge rate
- · Long cycle life

- Excellent performance in all operating temperatures
- 4 batteries in series or parallel

UL1642 at cell level

Battery Dimensions:



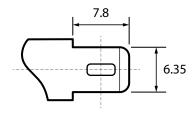
Battery Specifications:

Safety Standard

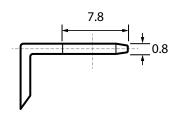
| NOMINAL CHARACTERISTICS | | | | |
|-----------------------------------|--|--|--|--|
| Nominal Voltage / V | 12.8V | | | |
| Nominal Capacity /Ah (77°F, 0.2C) | ≥ 5Ah | | | |
| MECHANICAL CHARACTERISTICS | | | | |
| Weight | 1.4 lbs | | | |
| Dimensions LxWxH | 3.54 x 2.76 x 3.98 in | | | |
| BCI | - | | | |
| Terminal | F2 | | | |
| ELECTRICAL CHARACTERISTICS | | | | |
| Voltage Window | 9.2 – 14.6V | | | |
| Charge Voltage | 14.4V | | | |
| Standby Voltage | 13.8V | | | |
| Max. Continue Discharge Current | charge Current 5A | | | |
| Max. Permanent Discharge Current | nent Discharge Current 7.5A 5Sec | | | |
| Recommend Max. Continue Charge Cu | ırrent 2.5A | | | |
| OPERATION CONDITIONS | | | | |
| Cycle Life (68°F 0.2C 100%DOD) | >2500 Cycles | | | |
| Operating Temperature | Discharge:- 4 – 140°F Charge:32 – 140°F | | | |
| Storage Temperature | 32 – 86°F | | | |
| Storage Duration | 12 Months at 77°F | | | |

Terminal Dimensions:

Top View



Side View

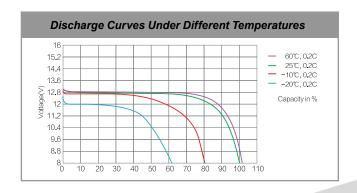


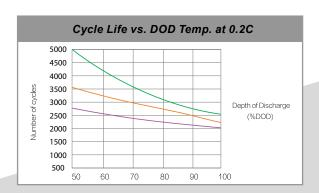


BMS Parameters

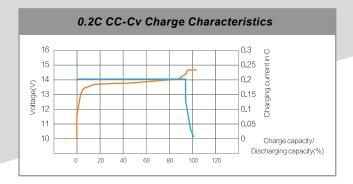
| TYPE | FUNCTION | SETTING VALUE | RECOVERY |
|---------------------------------|------------------------------------|---------------|---|
| Over-Voltage | Cell Voltage Protection | >3.65 ± 0.05V | Delay 1.0 \pm 0.5S; Cell Voltage \leq 3.5 \pm 0.1V |
| Under-Voltage | Cell Voltage Protection | <2.2 ± 0.1V | Delay 1.0 \pm 0.5S; Cell Voltage \geq 2.6 \pm 0.1V |
| Over-Current | Over-Current Protection | >15 ± 3A | Disconnect charger or load Auto recovery |
| | Delay | 1.0 ± 0.2S | |
| Charge: >167 ± 9°F or <23 ± 9°F | | F | <131 ± 9°F and >41 ± 9°F |
| Temperature | Discharge: >167 ± 9°F or <-4 ± 9°F | | <131 ± 9°F and >14 ± 9°F |
| Oall Dalamas | Balancing Voltage | | 3.6 ± 0.1V |
| Cell Balance | Balancing Current | | 35 ± 15mA |
| Short Circuit | 200uS - 1200uS | | Disconnect load Auto recovery |

Battery Attributes









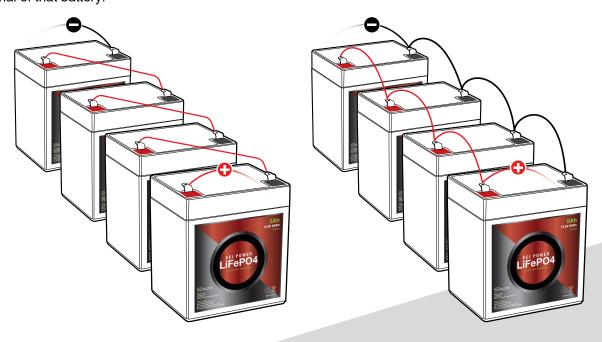


Series & Parallel Connection

Supports expansion up to 4 batteries sequenced in either series at 48V 5Ah, or in parallel at 12V 20Ah.

When wiring sequenced batteries: DO NOT connect both negative and positive wires from your electrical system to just one single battery or connect them to batteries in the center of your sequence.

When sequencing wiring multiple batteries together in either parallel or series, it is important to remember that your sequenced batteries need to be wired to your electrical system in such a way that the negative and positive wires from your system connect to the battery bank via the first and the last batteries in the For instance, the first battery in your sequence might have the negative wire of your system connected to the sequence. negative terminal and the last battery in your sequence will have the positive wire of your system connected to the positive terminal of that battery.



4 In Series - 48V 5Ah

4 In Parallel - 12V 20Ah



CAUTION

- 1. Use identical batteries to connect in parallel or in series.
- 2. Ensure all batteries have the same voltage level by fully charging each battery prior to connecting in parallel or series. (Voltage difference <0.2V)
- 3. DO NOT mix old and new batteries.
- 4. DO NOT connect the batteries in parallel AND series at the same time.
- 5. DO NOT connect more than 4 batteries per circuit.
- 6. Once a year, the batteries should be removed from string and individually charged. The voltage difference upon reassembly should be no more than 0.5V.

Battery Charging

LiFePO4 Batteries perform a 2-stage charging algorithm called "Constant Current/Constant Voltage" (CC/CV). The standard LiFePO4 profile is 0.2C CC charge to 14.2V, and then, CV at 14.4V charge until the charge current declines to $\leq 0.05C$.

The recommended max. charging current for a 5Ah LiFePO4 battery is 2.5A (0.5C). A faster charge of 5A (1C) may be used as necessary, however, regularly charging your battery this way may shorten its life and subsequently its total capacity due to the extra heat generated during this process.

We do not recommend using any other types of chargers for LiFePO4 batteries, such as SLA and Gel chargers. Those chargers are designed specifically for acid-based battery chemistry and normally come with desulfation, equalization, and float charging features, all of which are harmful for LiFePO4 batteries. Furthermore, irreparable damage can occur despite the built-in BMS as this safety system can't protect a LiFePO4 battery from an SLA charger. This occurs because keeping a LiFePO4 battery at 100% by using the SLA float charging feature will not trigger any preset protection parameters, unfortunately, in the long term, this will greatly accelerate aging and degradation in the battery's cells as their activity is constantly stimulated due to the extra power coming from the SLA charger. This extra stimulation leads to polarization (buildup of material where the electrodes make contact with the electrolyte) as well as electrolyte decay.

Using an SLA charger with an OCV (Open-Circuit Voltage) detection setting may not only damage the battery as stated previously but it may also fail to wake up an over-discharged LiFePO4 battery. Beware that the BMS in LiFePO4 batteries will halt battery function this will effectively deactivate the battery to protect it from any damage contingent with over-discharge, over-current, and other protection parameters. In this deactivated state, the battery voltage is set to 0V in an effort to prevent it from being charged and discharged. The 0V will often be interpreted as an open circuit by SLA chargers, so it will often refuse to perform charging and or activate the battery.

It's necessary to use the correct charging algorithm (CC/CV; 14.4V) as SLA smart chargers will never fully charge a LiFePO4 battery or charge it adequately enough to provide maximum lifespan and efficiency.



Warnings:

- 1. Do not immerse the battery in water or allow it to get wet.
- 2. Do not use or store the battery near sources of heat such as a fire or heater.
- 3. Do not reverse the positive (+) and negative (-) terminals.
- 4. Do not connect the battery directly to wall outlets or car cigarette-lighter sockets without proper charging equipment. Do not allow exposed ends of cables connected to opposite terminals to touch.
- 5. Do not put the battery into a fire or apply direct heat.
- 6. Do not use the battery if the battery casing has been pierced, broken, cracked, or otherwise visibly damaged. Do not forcibly open the battery casing for any reason.
- 7. Avoid severe physical shock. Do not throw the battery or heavily strike the battery in any way. Do not put excessive pressure or step on the battery.
- 8. Never solder anything directly to the battery terminals.
- 9. Do not attempt to disassemble or modify the battery in any way.
- 10. Do not place the battery in a microwave oven or pressurized container.

Usage and Storage:

- 1. Before use, inspect battery to ensure that there is no visible damage or structural deformities.
- 2. <u>DO NOT USE</u> if terminals are bent or broken, battery is abnormally hot prior to use, wet or if the box it came in appears to have severe physical or water damage that has extended on to the battery, leaking, loose, casing is cracked, bloated, melted, heavily stressed, and or indented. If the battery is exhibiting any of these issues or if you suspect the integrity of the battery has been compromised immediately contact our support team for further assistance.
- 3. To ensure proper performance and prevent damage or malfunctions, it is highly recommended that these battery packs be installed by a professional or experienced individual. Be sure to monitor battery packs when charging for the first time and also when using (discharging) for the first time. Monitor temperature and performance for any physical or internal operation discrepancies. For operation issues contact support.
- 4. The battery pack should be stored in a cool, dry and well-ventilated area, and should never be stacked under heavy objects, be exposed to open flame, high temperatures, or corrosive materials.
- 5. The battery should be stored in the proper specified temperature conditions. Recommended Storage humidity is 60±15%.
- Store battery at 40% 60% capacity. Every three months in storage, it is recommended to charge the battery fully, then discharge it fully, and finally recharge the battery back to 40% - 60% capacity again to avoid over-discharge during storage.

Terms and Conditions:

Please read all specifications, usage, storage conditions, and warnings on this document before use. Always adhere to our handling and usage directions for this battery pack. Misuse of batteries can cause the battery to malfunction, degrade and reduce its capacity or life expectancy, overheat, explode, or become a fire hazard. Customers are responsible for the proper use and storage of this battery pack which is outlined on this document. If at any point, the battery excessively overheats, leaks, etc, or does not function as stated, or is visibly damaged; DO NOT USE. Please contact our support team for further assistance. We do not bear responsibility for any damages caused by the misuse of this battery accidental or otherwise.