

Lock-stitch chenille Taping & Coiling embroidery machines

TLMX SERIES

Innovative combination embroidery machines to create a greater diversity of variations



Features

- Brilliant embroidery arrangements are available, using cord or tape materials!
- Wide variations of stitch types are easily selectable through the operation panel.
- High quality lock-stitch chenille embroidery, stitched at a max. of 1,000 rpm

TLMX Mixed Type

The mixed type series, integrating lock-stitch chenille embroidery heads and standard embroidery heads in pairs! High-performance models in drastic pursuit of functionality and operability.



TLMX 100/T00 Series

100 Series is specialized for embroidery with lock stitch chenille embroidery heads. T00 series is also available with 2 lock stitch chenille heads positioned in pairs.



TLMX Triple Mixed Type

The triple mixed type joins two lock-stitch chenille embroidery heads and a standard embroidery head! Your embroidery variations will be expanded, using a maximum of 4 kinds of materials.



Numerous state of the art technologies are built-in to stitch a wealth of materials securely.

Stable stitching has been brought to reality at high speeds.

Lock-stitch chenille head

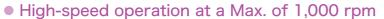
Lock-stitch chenille heads with a precision M-axis drive for Bobbins and highly sophisticated Nipple operation to stitch materials securely have integrated the most advanced technologies to create higher value added products.

Attachment in compact units

Attachments for Taping, Coiling, Zigzag swing stitch embroidery are supplied in units.

It is easy to replace the units with a screw. Once adjustment is done, readjustment is not necessary.

Working efficiency has been drastically increased.



Max. 1,000 rpm is available for taping or zigzag swing stitch embroidery, max. 500 rpm for coiling embroidery. High speed operation contributes to improvement of productivity.

M-axis free control system to allow adjustment head by head

Bobbins can be moved as necessary by using the Tension base switch.

This facilitates embroidery operations like bobbin exchange or machine adjustment in units of heads.

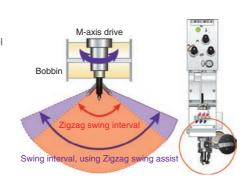
M-axis start direction control to secure stitching

To prevent stitch start errors, this function stops the bobbin and guide temporarily in the stitching direction after stitching the materials.

Zigzag swing assist (PAT.P)

Zigzag swing interval is adjustable in the range of 6-16mm on the operation panel for zigzag swing stitches.

This function also gives swing interval to the bobbins to stitch even thick materials securely, avoiding contact with the needle.



■ Zigzag swing stitch data automatic generator ⟨PAT⟩ to generate frame movement

This function automatically generates 6 kinds of zigzag swing stitch patterns based on the running stitch data.

They can be selected according to the type of material or embroidery design. (See "Stitch Variations".)

 Thread breakage detector and Middle thread guide with thread take-up spring in the pursuit of stable stitching

Thread breakage detector and Middle thread guide with take-up spring have been introduced, both of which are well reputed with multicolor heads.

W-Bobbin attachment to develop your design arrangements

2 bobbins are mountable to a lock-stitch chenille head. This enables 2 kinds of embroidery stitches of taping and zigzag swing stitch embroidery without replacing bobbins, reducing the time for replacement of materials and developing the potentials of your designs.





Thread breakage detector

etector Middle thread guide with thread take-up spring



W-Robbin attachme

Automatic Nipple lifting function to improve working efficiency

Both the Needles and Nipples are lifted up to their retracting positions and bobbins return to the fixed position right after completion of embroidery. This facilitates embroidery works like frame exchange.

• Nipple stroke adjustment in response to materials (PAT)

Nipple stroke can be adjusted on the operational panel according to the material being used. Adjustment range is a max. of 8mm from the lower dead point. The height of the lower dead point is also adjustable up to 3mm. Nipple stroke adjustment adds variations to the stitch finishing conditions on the materials.

Technologies and functions

Supporting every customer in comfort

A user-friendly color LCD operation panel

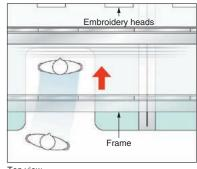
An easy-to view color LCD operation panel and special use keys are designed in a compact interface to enable operation by instinct. The job currently being embroidered on the machine is displayed on the screen inreal time $\langle PAT \rangle$.

%6.5 inch color LCD operation panel is mounted to the models with total machine length 4,330mm or less.



Table offset switch (PAT.P)

This special switch is mounted under the table of a jumbo embroidery machine to retract the frame temporarily to any position out of the way for jobs such as threading.



Top view

4 5

Option

Automatic frame changer (AFC)

An automatic frame changer for continuous embroidery of fabric in roll. Powerful and high performance AFC system has incorporated a fabric clamping device (PAT.P) to hold the fabric, a fabric snaking feed prevention mechanism and a fabric stretching mechanism, allows you to create delicate and sophisticated continuous embroidery.



Sequin device IV

Sequins in diameter of 2 - 22mm are applicable! Wide range of sequins from small to large sizes or in various shapes like noncircular or eccentric type are applicable for creation of you designs as needed, depending on your applications.

High-speed cording device (KB-2M)

Various kinds of cording materials can be stitched at high speeds. Exchange of the attachment enables looping embroidery. Simple adjustment of the height varies stitch volume and expands the range of embroidery expressions.



Jog remote-controller (PAT)

The jog remote-controller has consolidated the function of frame travel operations.

It is independent of the operation panel and allows to move the frame while the operator is close to the needles.





Sequin device III twin type (PAT)

It is now possible toembroider a max.of 4 different sizes, shapes and colors on each head! 2 kinds of sequins on one side can be interchanged and embroidered at high speed as desired. This next-generation Sequin device permits more design options and improves production



Automatic lubrication system

Automatic lubrication is performed for improved production efficiency and maintenance free operation

Boring device II

A special knife bores fabric and the device overlocks the hole. Hole size is adjustable as needed and the shape can be created in the course of design data making



Special Attachments/Guides

Replacement of Attachments or Guides expands your embroidery variations and allows you to create unique expressions with ease.

**Standard type Guide base is used in common

Stitch variations

Taping embroidery

Taping embroidery stitches the center of tape or cord materials. The standard type Guide allows basic taping embroidery

Application of optional Guides expands the range of embroidery variations.



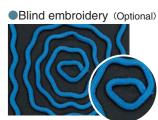


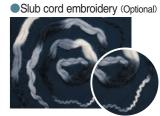
Taping embroidery











Zigzag swing stitch embroidery

Zigzag swing stitches fabric by swinging the zigzag swing lever to right or left, using Zigzag swing attachment 6 swing stitch patterns are selectable. Thin materials, ultra thick materials, sequin spangle cords, which have decorative parts and cannot be stitched by cording embroidery, can be embroidered in zigzag swing stitches.


Zigzag swing stitch pattern 6

position of the original stitch data.

Original stitches Automatically generated stitches

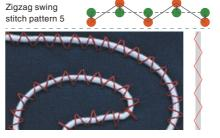
Zigzag swing stitch pattern 4

Zigzag swing lever will swing right or left for every original stitch.



Zigzag swing stitch pattern 5

A stitch is added in the opposite direction of the zigzag swing lever swinging direction for the original stitch. This allows you to stitch thicker materials.



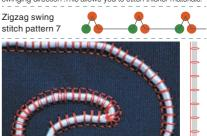
Zigzag swing ••• •••

2 stitches are added to the needle locating



Zigzag swing stitch pattern 7

A stitch is added to the needle locating point of the original data and in the opposite direction of the zigzag swing lever swinging direction .This allows you to stitch thicker materials.



Zigzag swing

1 stitch is added to the needle locating position


Zigzag swing stitch pattern 8

of the original stitch data.




Zigzag swing stitch pattern 9


A stitch is added to the needle locating position of odd-numbered stitches in the original stitch data. Material is stitched with every odd-numbered stitch.



Coiling embroidery

3 kinds of materials- embroidery thread, core thread and coiling thread are used: Core thread is stitched while it is wound by coiling thread. The winding times of material can be set from 4 steps (1/1, 1/2, 1/3, 1/4).



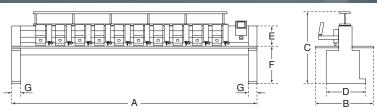


TLMX Mixed Type/Triple Mixed Type

		13 13 To To				Embroider	y space [mm]							
Model	Needles	Pairs	Lock-stitch chenille heads	Multicolor heads	Head interval	D × W (offset)	Continuous(w)	А	В	С	D	Е	F	G
TLMX-904	9	4	4	4	550	680×550(230)	2,200	4,045	1,800	1,540	1,000	330	839	100
TLMX-915	9	15	15	15	550	850×550(230)	8,250	10,295	2,140	1,730	1,300	530	833	200
TLMX-915	9	15	15	15	550	1,000×550(230)	8,250	10,295	2,440	1,730	1,300	530	833	200
TLMX-915	9	15	15	15	550	1,200×550(230)	8,250	10,295	2,840	1,730	1,300	530	833	200
TLMX-915	9	15	15	15	550	1,500×550(230)	8,250	10,295	3,440	1,730	1,300	530	833	200
TLMX-1201	12	1	1	1	645	680×645(290)	645	2,700	1,790	1,540	1,000	330	839	100
TLMX-1202	12	2	2	2	645	680×645(290)	1,290	3,345	1,790	1,540	1,000	330	839	100
TLMX-1202	12	2	2	2	645	1,200×645(290)	1,290	3,345	2,830	1,540	1,510	330	839	100
TLMX-T0908	9	8	8×2	8	745	1,200×745(425)	5,960	8,570	2,840	1,630	1,300	430	833	200
TLMX-T1204	12	4	4×2	4	840	1,200×840(485)	3,360	6,210	2,840	1,630	1,300	430	826	200

TLMX-1210 a=model name、b=number of needles、c=number of pairs

**Consultation for orders of special embroidery with embroidery space, number of heads, number of needles etc is also available.



Factory options	•	Automatic lubrication system、Jumbo rotary hook、Automatic frame changer、Bobbin Changer I、Sequin Device IV、Sequin device II twin type、Lochrose Embroidery Device、Position Marker							
Options		Jog remote-controller							
	Standard heads	High-speed cording device. Boring device I 、Emb. lame attachment							
	Lock-stitch chenille heads	Special guides(for frill/tuck emb Special attachment(for tuck emb	roidery, slub cord embroidery) proidery, thin cord embroidery, bli	nd embroidery, standing embroide	ery)				
Revolution		Standard embroidery heads	Lock-stitch chenille heads						
		Standard embroidery	Taping embroidery	Zigzag swing stitch embroidery	Coiling embroidery				
		Max. 1,000rpm Max. 500rpm							
Stitch length		0.1mm~12.7mm							
Power consumption		2.1kw							
Power supply		3-phase: 200-240V, 350/380/400/415/440V 50Hz/60Hz							
Motors		AC Servo motor ×1、Pulse motor ×2							

Joinin is also available.

2. Running speed may vary, depending on machine models, frame types and/or applicable conditions.
and/or applicable conditions.

TLMX 100 / T 00 series

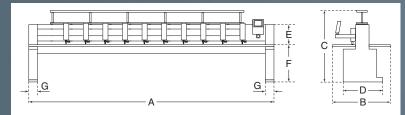
		Į.	5 C	Embroider								
Model	Needles	Lock-stitch chenille heads	Head interval	D × W (offset)	Continuous(w)	Α	В	С	D	Е	F	G
TLMX-112	1	12	500	1,200×500	6,000	7,450	2,840	1,630	1,300	430	833	200

[Example of a model code]

TLMX-110 a=model name, b=number of needles, c=number of pairs

TLMX-T09 a=model name、b=number of pairs

*Consultation for orders of special embroidery with embroidery space, number of heads, number of needles etc. is also available.



Factory options	Automatic lubrication system、Jumbo rotary hook、Automatic frame changer、Bobbin ChangerⅡ								
Options									
	Special guides(for frill/tuck embroidery, slub cord embroidery) Special attachment(for tuck embroidery, thin cord embroidery, blind embroidery, standing embroidery)								
Revolution	Taping embroidery	Zigzag swing stitch embroidery	Coiling embroidery						
	Max. 1,	Max. 500rpm							
Stitch length	0.1mm~12.7mm								
Power consumption	1.9kw								
Power supply	3-phase: 200-240V, 350/380/400/415/440V 50Hz/60Hz								
Motors	AC Servo motor ×1、Pulse motor ×2								

*We reserve the right to change the specification for improvements without previous notice. Running speed may vary, depending on machine models, frame types and/or applicable conditions.

*Effective embroidery space may vary, depending on type of product to be embroidered and/or applicable conditions.

*No design nor registered trademark of the products contained in this catalog may be used without the prior permission.

Tajima Industries Ltd.

19-22, Shirakabe 3-chome, Higashi-ku Nagoya 461-0011 JAPAN TEL. +81-52-932-3444, 3445 FAX. +81-52-932-2457, 3449





https://www.facebook.com/TajimaGroup

Manufacturer

TISM Co.,Ltd.

