



# High Accuracy CNC Coordinate Measuring Machine STRATO-Apex Series



Catalog No. E16001(7)

### Mitutoyo

### STRATO-Apex Series: A state-of-the-art CNC coordinate measuring machine that achieves high accuracy combined with high-speed operation

The high drive speed and acceleration guarantee top scanning performance in a machine that also offers high-accuracy measuring in the 1 µm class

## Improved machine rigidity • High speed and accuracy in measurement is ensured by a redesign of the machine body that has improved rigidity of the structure, and by a remodeled guide mechanism Newly developed, built-in, high-performance controller • Uses a digital servo system that processes all control loops for position, speed, and current as digital signals. • The digital servo system offers the following benefits: 1) Little drift or deterioration with time 2) Wide dynamic range 3) Easy implementation of various types of control algorithm Scanning measurement technology • High-performance scanning measurement has been achieved through the improved structural rigidity and incorporation of a newly developed compensation technology Maximum permissible scanning probing error: $MPE_{THP} = 1.3 \mu m$ (STRATO-Apex 574) Maximum permissible scanning test time MPT<sub>+HP</sub> = 40 sec (STRATO-Apex 574) (cf. Existing FALCIO Series: $MPE_{THP} = 2.2 \mu m$ ) $MPT_{\tau HP} = 110 \text{ sec.}$ ) \*Probe used: SP25M

### Internal heat generation minimized

- The controller is positioned outside the main unit, thereby eliminating the effect of the generated heat on the main unit.
- Compact layout has been achieved, resulting in a small footprint, even with the externally positioned controller.

### Ultra-high precision glass scales

- An ultra-high precision crystallized glass scale which has practically no thermal expansion (coefficient of linear expansion 0.01×10<sup>-6</sup>/°C) is combined with a high-performance reflective linear encoder with resolution of 2/100 µm to create the ultra-high accuracy measurement unit installed on each axis of STRATO-Apex. This is basically the same unit as used in the LEGEX Series of ultra-high accuracy CNC coordinate measuring machines. (Applies to STRATO-Apex 700/900 Series).
- A unique securing method used for the scales minimizes the hysteresis error that can result from the difference in the coefficients of linear expansion between the installation plane and scale.

### Vibration-damping unit included as a standard accessory

 Vibration of the floor where the unit is installed shows up as measurement value variations. The STRATO-Apex Series comes equipped with a vibration-damping unit that uses auto-leveling air springs. The vibration-damping unit not only prevents floor vibrations from reaching the main unit, but also has a function that uses a sensor to detect load changes caused by movements of the individual axes and placement of a workpiece and quickly restores the main unit to horizontal orientation.



▲Vibration-damping unit with auto-leveling air springs

### Mitutovo



STRATO-Apex 700/900 Series



▲Vibration-damping unit positioning

## **STRATO-Apex 574**

### Length measurement error of E<sub>0</sub>, MPE=0.7 + 2.5L/1000 (µm)



STRATO-Apex 574

### **Specifications**

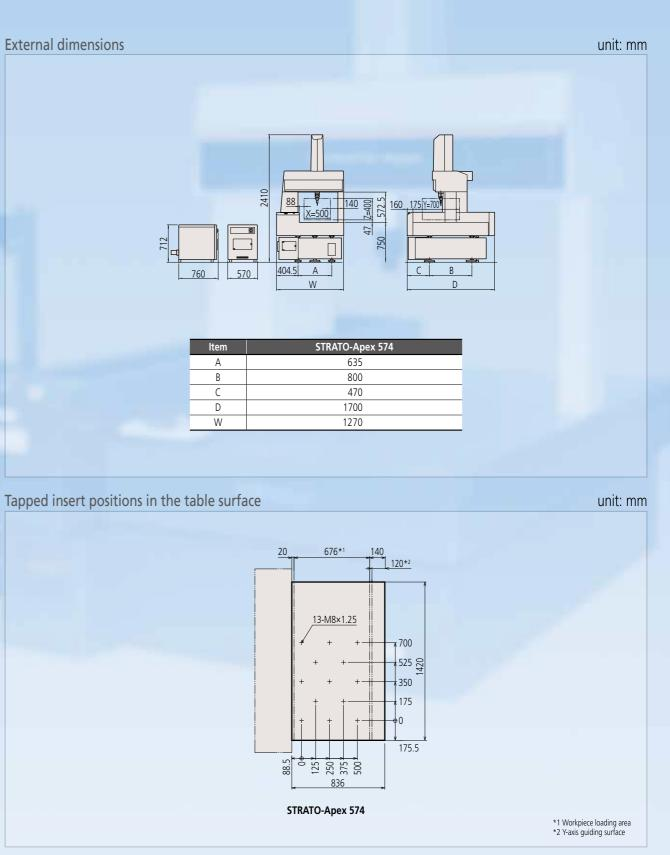
	Model		STRATO-Apex 574		
	X axis		500 mm		
Measuring range	Y axis		700 mm		
5 5	Z axis		400 mm		
Guide method			Air bearings on all axes		
	CNC made		Moving speed: From 8 to 300 mm/s for each axis (maximum combined speed: 519 mm/s)		
	CNC mode		Measuring speed 1 – 3 mm/s		
Drive speed			Moving speed 0 – 80 mm/s		
	J/S mode		Measuring speed 0 – 3 mm/s		
			Fine speed 0.05 mm/s		
Drive acceleration	1		1333 mm/s <sup>2</sup> for each axis (maximum combined acceleration: 2309 mm/s <sup>2</sup> )		
Measuring method			Linear encoder		
Resolution			0.00002 mm		
	Material		Granite		
Work table	Size (table surface)		676×1420 mm		
	Tapped inserts		M8×1.25		
M/aulunia an	Maximum height		560 mm		
Workpiece	Maximum mass		180 kg		
Machine mass (includ and controller, but no	des the vibration-dampir ot workpiece)	g platform	1620 kg		
Power supply specific			Power supply voltage: AC100-120/200-240 V±10 %; power supply capacity: 700 W		
Air cupply	Pressure		0.4 MPa		
Air supply	Consumption		60 L/min under normal conditions (air source: At least 120 L/min)		
	Temperature range		18 to 22 °C		
Guaranteed accuracy	Tomporaturo chango	Per hour	1.0 °C		
temperature environment	Temperature change	Per 24 hours	2.0 °C		
	Temperature gradient	vertical/horizontal	1.0 °C/m		

\* While the appearance of the natural stone measuring table varies according to the source, the high stability for which this material is known can always be relied upon.

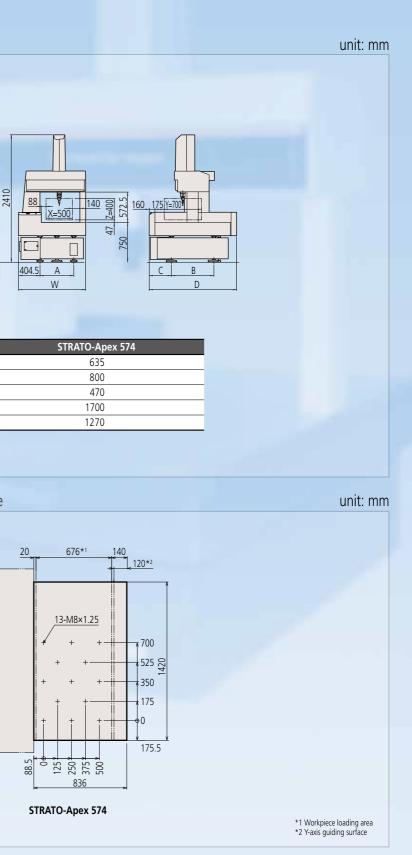
Length measurement error unit: µm					Si
Standard	Probe used	bbe used Max. permissible length measurement error			
ISO 10360-2: 2009	SP25M	E0, MPE=0.7 + 2.5L/1000 E150, MPE=0.7 + 2.5L/1000			ISC
Repeatabilty				unit: µm	Sc
Standard	Probe	e used	Repeatability ra	nge of E₀	
ISO 10360-2: 2009	SP2	25M	Ro, MPL=0.	7	ISC

Single stylus form error					
Standard	Probe used	Max. permissible single stylus form error			
ISO 10360-5: 2010	SP25M	Pftu, mpe=0.7			
Scanning pro	bing err	or unit: µm			
Standard	Probe used	Maximum permissible scanning probing error (Maximum permissible scanning test time [sec])			
ISO 10360-4: 2000	SP25M	МРЕтнр=1.3 (МРТ <sub>тНР</sub> =40)			

Note: This machine incorporates a main unit Startup system (relocation detection system), which disable operation when an unexpected vibration is applied or the machine is relocated. Be sure to contact your nearest Mitutoyo Sales Office prior to relocating this machine after initial installation.



Tapped insert positions in the table surface





# STRATO-Apex 700/900 Series



### **Specifications**

	Model		STRATO-Apex 776	STRATO-Apex 7106	STRATO-Apex 9106	STRATO-Apex 9166	
	X axis		700	700 mm		900 mm	
Measuring range	Y axis		700 mm	1000	) mm	1600 mm	
	Z axis			600	mm		
Guide method				Air bearings	s on all axes		
	CNC mode		Moving speed: Fro	m 8 to 300 mm/s for each	axis (maximum combined	d speed: 519 mm/s)	
				Measuring spe	ed 1 – 3 mm/s		
Drive speed				Moving speed	d 0 – 80 mm/s		
	J/S mode			Measuring spe	eed 0 – 3 mm/s		
				Fine speed	0.05 mm/s		
Drive acceleration			1500 mm/s	for each axis (maximum	combined acceleration: 2	2598 mm/s <sup>2</sup> )	
Measuring method				Linear e	encoder		
Resolution			0.00002 mm				
	Material		Granite				
Work table	Size (table surface)		862×1420 mm	862×1720 mm	1062×1720 mm	1062×2320 mm	
	Tapped inserts		M8×1.25				
Workpiece	Maximum height		770 mm				
Workpiece	Maximum mass		500 kg	800 kg		1200 kg	
Machine mass (incluc and controller, but no	les the vibration-dampir ot workpiece)	g platform	1895 kg	2180 kg	2410 kg	3085 kg	
Power supply specific			Power supply voltage: AC100-120/200-240 V±10 %; power supply capacity: 700 W				
	Pressure		0.4 MPa				
Air supply	Consumption		60 L/min under normal conditions (air source: At least 120 L/min)				
	Temperature range		19 to 21 °C				
Guaranteed accuracy	Temperature change	Per hour		1.0	٥°C		
temperature environment		Per 24 hours		2.0	٥°C		
	Temperature gradient	vertical/horizontal	1.0 °C/m				

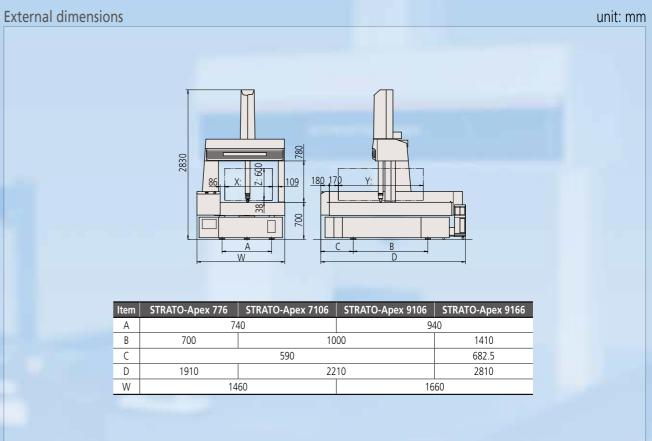
\* While the appearance of the natural stone measuring table varies according to the source, the high stability for which this material is known can always be relied upon.

Length measurement error unit: µm					
Standard Probe used Max. per			issible length measurement error		
ISO 10360-2: 2009 SP25M			E0, MPE=0.9 + 2.5L/1000 50, MPE=0.9 + 2.5L/1000		
Repeatabilty			unit: µm		
Standard Probe used		e used	Repeatability range of E <sub>0</sub>		
ISO 10360-2: 2009	SP25M		R0, MPL=0.8		

Single stylus form error unit: µ				
Standard	Probe used	Max. permissible single	e stylus form error	
ISO 10360-5: 2010	SP25M	Pftu, mpe=	=0.9	
Scanning probing error unit: µr				
Standard	Probe used	Maximum permissible so (Maximum permissible so	canning probing error canning test time [sec])	
ISO 10360-4: 2000	SP25M	МРЕтнр=1.8 (М	MPT <sub>tHP</sub> =45)	

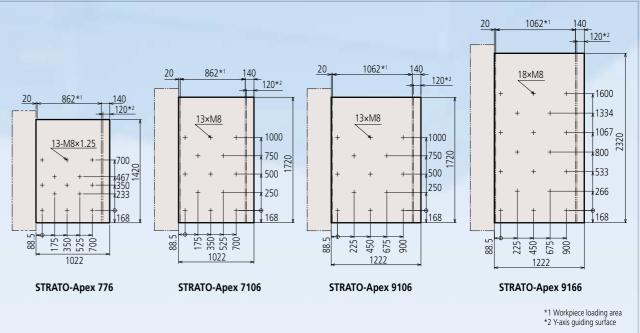
Note: This machine incorporates a main unit Startup system (relocation detection system), which disable operation when an unexpected vibration is applied or the machine is relocated. Be sure to contact your nearest Mitutoyo Sales Office prior to relocating this machine after initial installation.

### **Providing the High Speed and Accuracy** in Moving-Bridge Type Coordinate Measuring Machines Integration of Key Measurement Technologies



Α	740		
В	700	10	
С		590	
D	1910	22	
W	1460		

Tapped insert positions in the table surface



6



unit: mm

### Mitutoyo

# **STRATO-Apex 1600 Series**



STRATO-Apex 1600 Series

### **Specifications**

Model			STRATO-Apex 162012	STRATO-Apex 162016	STRATO-Apex 163012	STRATO-Apex 163016	
	X axis		1600 mm				
Measuring range	Y axis		2000	) mm	3000	) mm	
	Z axis		1200 mm	1600 mm	1200 mm	1600 mm	
Scale unit				Linear e			
	CNC mode		Moving speed: Fro	m 8 to 350 mm/s for each	axis (maximum combined	d speed: 606 mm/s)	
					ed 1 – 3 mm/s		
Drive speed					d 0 – 80 mm/s		
	J/S mode				ed 0 – 3 mm/s		
					0.05 mm/s		
Drive acceleration			780 mm/s <sup>2</sup>	for each axis (maximum o		350 mm/s²)	
	Resolution			0.00005 mm			
	Gide merhod		Air bearings on all axes				
	Material		Granite				
	Size (table surface)		1850×3280 mm 1850×4280 mm				
	Tapped inserts		M8×1.25				
	Maximum height		1350 mm	1750 mm	1350 mm	1750 mm	
· · ·	Maximum mass		3500 kg		400	0 kg	
Machine mass (include and controller, but not	lachine mass (includes the vibration-damping platform nd controller, but not workpiece)		11150 kg	11200 kg	15300 kg	15350 kg	
Power supply specifica	Power supply specifications		Power supply voltage: AC100-120/200-240 V±10 % power supply capacity: 1500 W				
Air supply	Pressure		0.4 MPa				
All supply	Consumption		100 L/min under normal conditions (air source: At least 250 L/min)				
	Temperature range		18 to 22 °C				
Guaranteed accuracy temperature	Temperature change	Per hour		1.0	°C		
environment	remperature change	Per 24 hours		2.0	°C		
·	Temperature gradient	vertical/horizontal		1.0 °	°C/m		

\* While the appearance of the natural stone measuring table varies according to the source, the high stability for which this material is known can always be relied upon.

unit: µm

### STRATO-Apex 162012/163012 Length measurement error

Standard	Probe used	Max. permi	ssible length measurement error
ISO 10360-2: 2009	SP25M	E0, MPE=2.5 + 4.0L/1000 E150 MPE=2.5 + 4.0L/1000	
Repeatabilty	,		unit: µm
Standard	Probe	e used	Repeatability range of E <sub>0</sub>
ISO 10360-2: 2009	SP2	25M	Ro, MPL=2.5

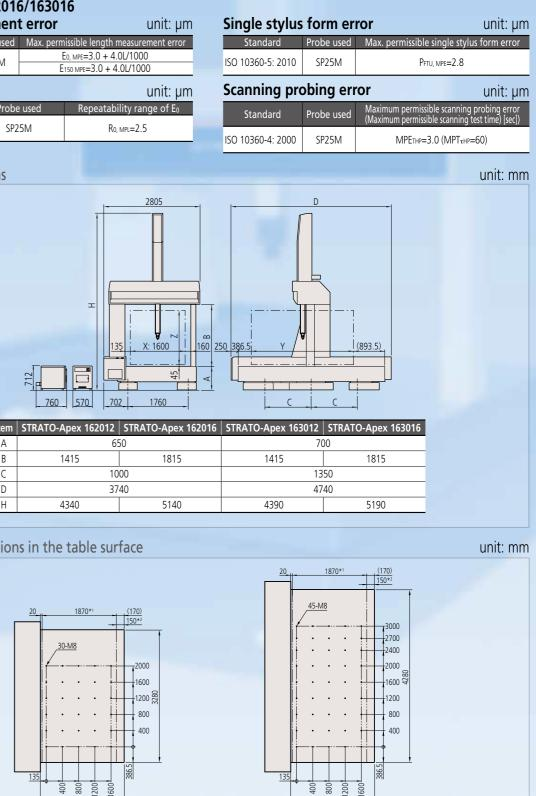
Single stylus	form er	ror	unit: µm
Standard	Probe used	Max. permissible single	e stylus form error
ISO 10360-5: 2010	SP25M	Pftu, mpe=	2.3
Scanning pro	obing eri	ror	unit: µm
Standard	Probe used	Maximum permissible sca (Maximum permissible sca	nning probing error nning test time [sec])
ISO 10360-4: 2000	SP25M	MPEthp=2.5 (М	PT <sub>tHP</sub> =60)

Note: This machine incorporates a main unit Startup system (relocation detection system), which disable operation when an unexpected vibration is applied or the machine is relocated. Be sure to contact your nearest Mitutoyo Sales Office prior to relocating this machine after initial installation.

### High accuracy combined with wide measuring range Best suited for highly accurate measurement of large workpieces

STRATO-Apex 162016/163016 Length measurement error unit: µm				
Standard	Probe used	Max. perm	issible length measurement error	
ISO 10360-2: 2009	SP25M	SP25M E0, MPE=3.0 + 4.0L/1000 E150 MPE=3.0 + 4.0L/1000		
Repeatabilty			unit: µm	
Standard	Probe	e used	Repeatability range of $E_0$	
ISO 10360-2: 2009	SP2	5M	Ro, MPL=2.5	

**External dimensions** 

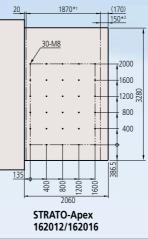


STRATO-Apex

163012/163016

Item	STRATO-Apex 162012	STRATO-Apex 162010		
А	650			
В	1415	1815		
С	1000			
D	37	40		
Н	4340	5140		

Tapped insert positions in the table surface



### Mitutoyo

\*1 Workpiece loading area \*2 Y-axis guiding surface

### Mitutoyo

### Software options handle all kinds of measurement

#### CAT1000S (freeform surface evaluation program)

Checks and compares the workpiece with the CAD data containing freeform surfaces and directly outputs the results in the form of CAD data in various formats. Software to directly convert from/to various types of CAD data is available as an option.



#### GEOPAK (high-functionality general-purpose measurement program)

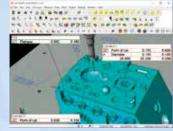
This module is the heart of the MCOSMOS software system and is used to measure and analyze geometric elements. All the functions are provided by icons or pull-down menus, so even novices can promptly select desired functions. Its main features include easier viewing of measuring procedures and

results such as realtime graphic display of measurement results and a function for direct call-up of elements from results graphics.



#### CAT1000P (offline teaching program)

This module enables the user to use CAD data and on-screen simulation to create parts programs for making automated measurements (offline teaching).

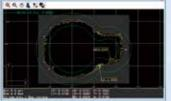


This module allows the user to begin creating a parts program as soon as the design data has been finalized, shortening the entire process.

### SCANPAK (contour measurement program)

Software for scanning and evaluating workpiece contours (2D). Evaluates contour tolerance between measurement data and design data, and performs

various types of element and interelement calculations based on a desired range of measurement data specified by the user.




#### GEARPAK Express (Gear Measurement and Evaluation Software for CNC Coordinate Measuring Machines)

A 3D model created from the provided gear specifications enables you to visually and easily check whether measurement will be performed as intended. Furthermore, automatic program creation and on-screen measurement guidance help guick and easy setting of the coordinate system.



MSURF (non-contact laser measurement and evaluation program) MSURF-S is used for obtaining measured point cloud data with the



SurfaceMeasure (non-contact laser probe), while MSURF-I is used for comparing this data with the master model data, and for making dimensional measurements. Furthermore, MSURF-G for offline teaching allows the user to create a measurement macro even without the actual workpiece, improving the measuring machine's uptime.

### MeasurLink (statistical-processing and process-controlling program)

Performs various types of statistical computations using measurement results. In addition, by displaying a control diagram on a real-time basis, this program allows defects that may occur in the future (e.g., wear or damage to cutting tools) to be discovered early on. This program can also be linked to a higher-level network environment to build a central control system.

#### Terration



#### MPP-310Q (scanning probe)

A probe that collects coordinate values (point cloud data) at high accuracy by moving at speeds of up to of 120 mm/s while in contact with the workpiece. Because MPP- 310Q can also be used with the rotary table (MRT320) for synchronous scanning, it is effective for measuring gears, blades, ball screws, cylindrical cams, etc.



#### **MiCAT Planner**

<Automatic measurement program generation software for CMMs> This software package dramatically reduces part-programming creation time by automatically generating the part program. Tolerance information from a 3D CAD model is read to determine which features of the part should be measured to verify conformance to specification. Compared to conventional





methods (teaching), this method

programs as well as

saving time.

creates more-efficient measurement

#### SP25M (compact high-accuracy scanning probe)

This is a compact, highaccuracy, multi-function scanning probe with a 25-mm outside diameter that makes scanning measurements, high-accuracy point measurements, and centripetal point measurements (optional function). The SP25M is used with the PH10MQ/10M auto



probe head to provide a high degree of measurement freedom.

#### QVP (vision probe)

This probe automatically detects edges from image data of the workpiece magnified by a CCD camera. It is extremely useful for measuring microfabricated products that cannot be measured using a contact-type probe and soft objects that cannot be subjected to any measurement force. The QVP can also be used for measuring height based on autofocusing.



#### SurfaceMeasure Series (non-contact laser probe)

A lightweight, high-performance, non-contact probe developed for CNC coordinate measuring machines. Powder spray-less measurement has been achieved through automatic setting of appropriate laser intensity and camera sensitivity according to environment or material, providing a simpler and more comfortable laser scanning environment.





201FS



### SURFTEST PROBE (Probe for surface roughness measurement)

The SURFTEST PROBE is a highly sensitive detector for measuring surface roughness using a CNC coordinate measuring machine. It is compatible with automatic probe-changing systems and therefore can be handled just as easily as the usual touch trigger or scanning probes. This new probe provides the ability to perform combined, automatic measurement of dimension, form and surface roughness on one machine at one setup. Mitutoyo will endeavor to meet requests for assistance with custom measurement applications by providing dedicated software making best use of its wide range of optional detectors.





### **Condition Monitor**

Conduct preventive maintenance through CMM status monitoring



- Temperature log
  Number of probe inputs
- Number of probe inputs
  Other selectable information

### MPP-10 (probe for effective screw depth measurement)

The probe that made it possible for a coordinate measuring machine to measure effective screw depth for the first time. The introduction of the auto probe changing system allows normal dimensional measurements as well as effective screw depth measurements to be made automatically.



Incomplete thread Complete thread



### Whatever your challenges are, Mitutoyo supports you from start to finish.

Mitutoyo is not only a manufacturer of top quality measuring products but one that also offers qualified support for the lifetime of the equipment, backed up by comprehensive services that ensure your staff can make the very best use of the investment.

Apart from the basics of calibration and repair, Mitutoyo offers product and metrology training, as well as IT support for the sophisticated software used in modern measuring technology. We can also design, build, test and deliver bespoke measuring solutions and even, if deemed cost-effective, take your critical measurement challenges in-house on a sub-contract basis.



## Find additional product literature and our product catalogue

https://www.mitutoyo.co.jp/global.html

Our products are classified as regulated items under Japanese Foreign Exchange and Foreign Trade Law. Please consult us in advance if you wish to export our products to any other country. If the purchased product is exported, even though it is not a regulated item (Catch-All controls item), the customer service available for that product may be affected. If you have any questions, please consult your local Mitutoyo sales office.

Note: Product illustrations are without obligation. Product descriptions, in particular any and all technical specifications, are only binding when explicitly agreed upon.

MITUTOYO and MiCAT are either registered trademarks or trademarks of Mitutoyo Corp. in Japan and/or other countries/regions. Other product, company and brand names mentioned herein are for identification purposes only and may be the trademarks of their respective holders.



#### **Mitutoyo Corporation**

20-1, Sakado 1-Chome, Takatsu-ku, Kawasaki-shi, Kanagawa 213-8533, Japan T +81 (0) 44 813-8230 F +81 (0) 44 813-8231 https://www.mitutoyo.co.jp