Boori

Universal

8

3 Door wardrobe 通用三门衣柜





IMPORTANT:

PLEASE READ THE INSTRUCTIONS CAREFULLY AND KEEP FOR FUTURE REFERENCE

注意:请仔细阅读此说明书,并妥善保管以便日后参考。

Boori Australia Pty Ltd 18-20 Charles Street St. Marys Sydney NSW 2760 Australia Tel: 61 2 9833 3769 Fax: 61 2 9673 4240

www.boori.com.au

Boori (Europe) Ltd 1 Coombe Square Chapel Street Thatcham **RG19 4JF** Tel: (44) 016 3529 5670

Fax: (44) 016 3587 7552 www.boori.co.uk

Halim & Boori Company

10F. Halim INT'L B/D, #1674-4, Seocho-Dong, Seocho-Gu, Seoul, Korea

Tel: +82-2-598-1470 Fax: +82-2-583-8885 E-mail: ted@boori.co.kr Postal code: 137-725.

ブーリジャパン(株) 〒541-0057

日本国大阪府大阪市 中央区北久宝寺町4-2-10

Tel: 06-4963-3939 Fax: 06-4963-3900 E-mail: info@boori.co.jp 博瑞儿童用品(上海)有限公司

上海市青浦区徐泾镇华徐公路577号 VEG微格创意园A8-10室

邮编: 201702 电话: 021-52966600 传真: 021-52966636 网址: www.boori.com.cn

Universal 3 Door wardrobe (BK-3DWR)

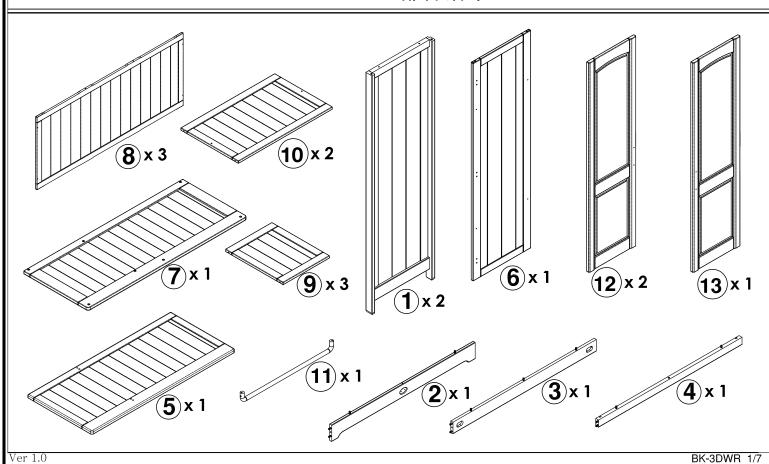
Dimensions/产品规格: 1514mm*620mm*2000mm

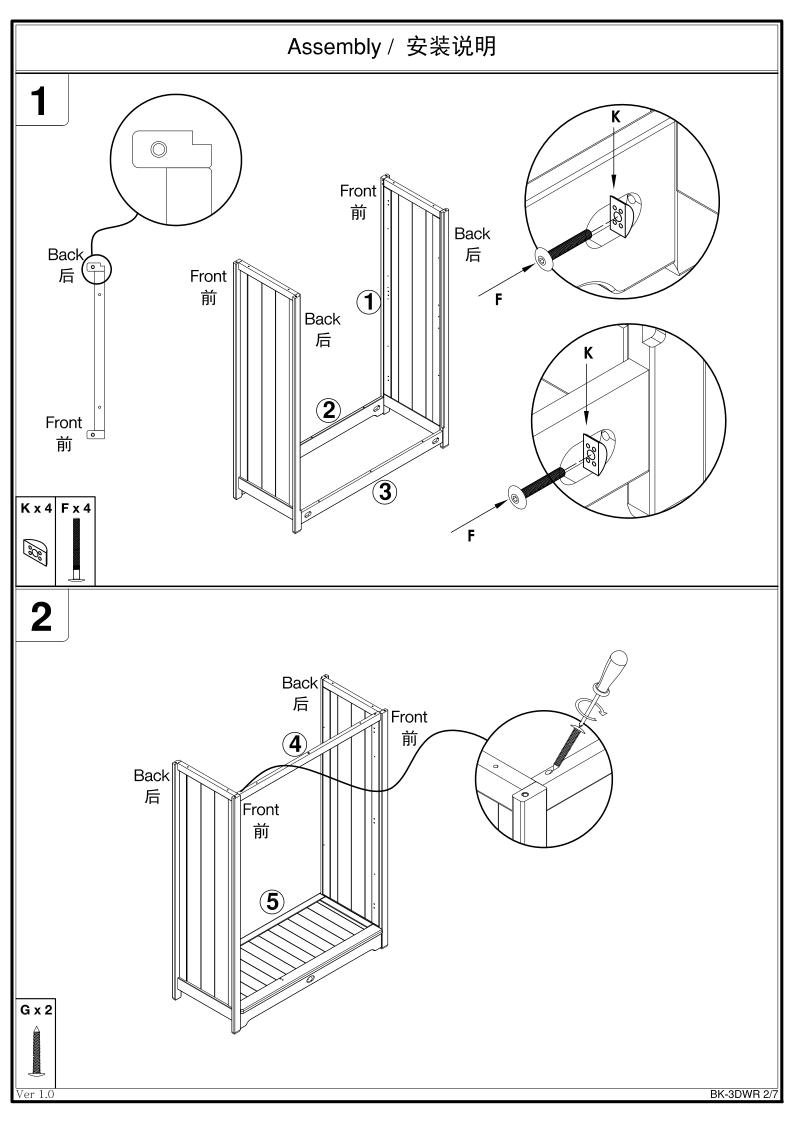
Matenals/材质: European Beech /欧洲榉木

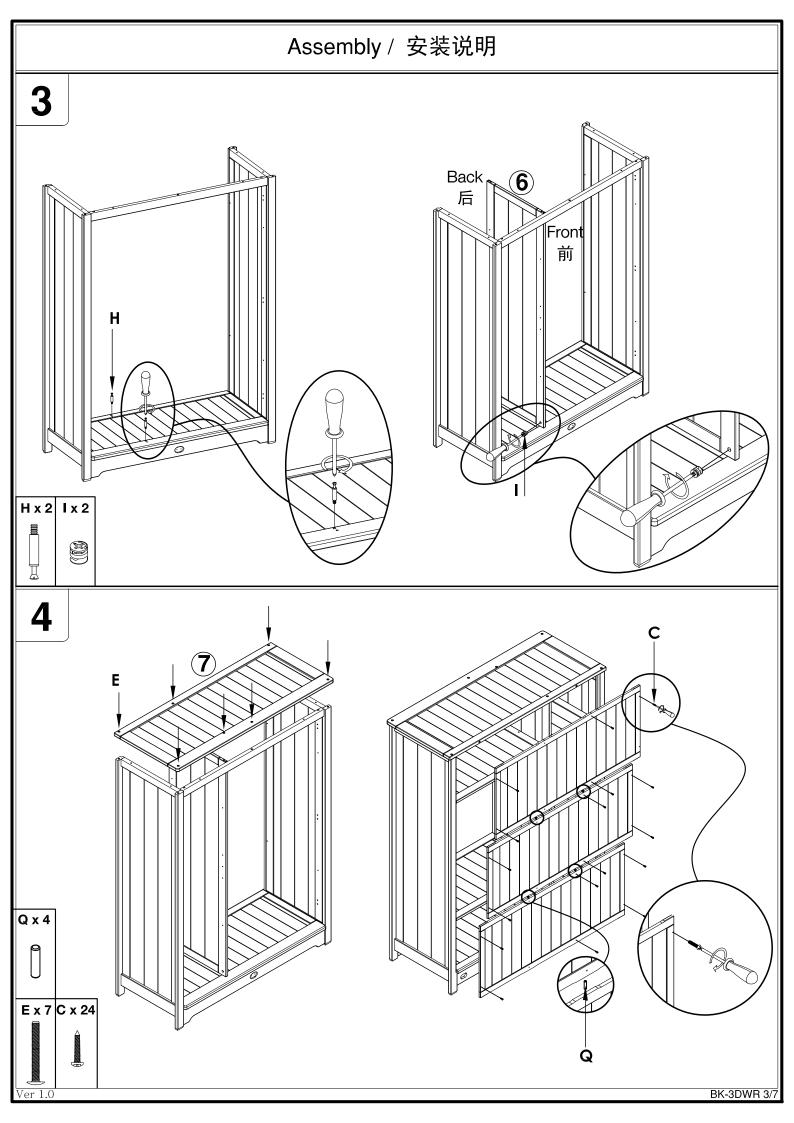
Hardware / 五金单

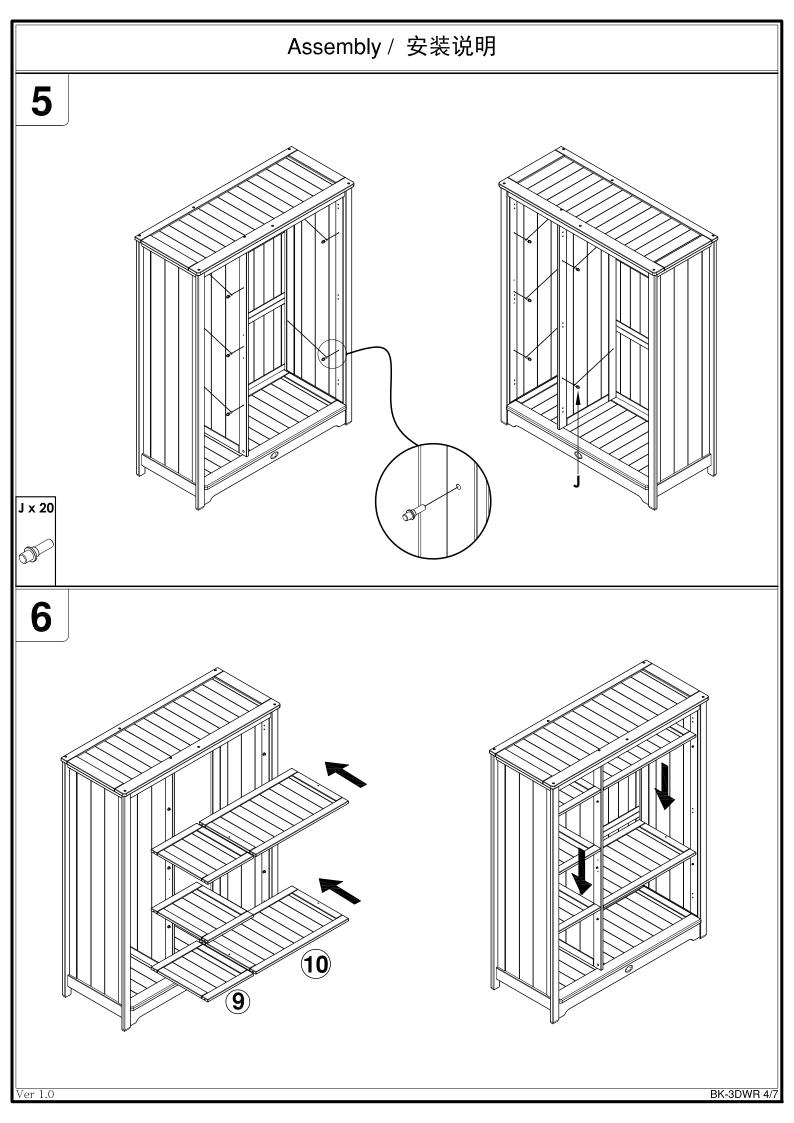
A x 1	B x 54	C x 24	Dx6	Ex9	Fx4	G x 2	H x 2	I x 2
<u> </u>	Ø3.5x16	Ø3.5x25	M4x40	M6x47	M6x60			
J x 20	Kx4	Lx6	M x 3	N x 1	O x 1	P x 3	Q x 4	
	(000)			M5x16				

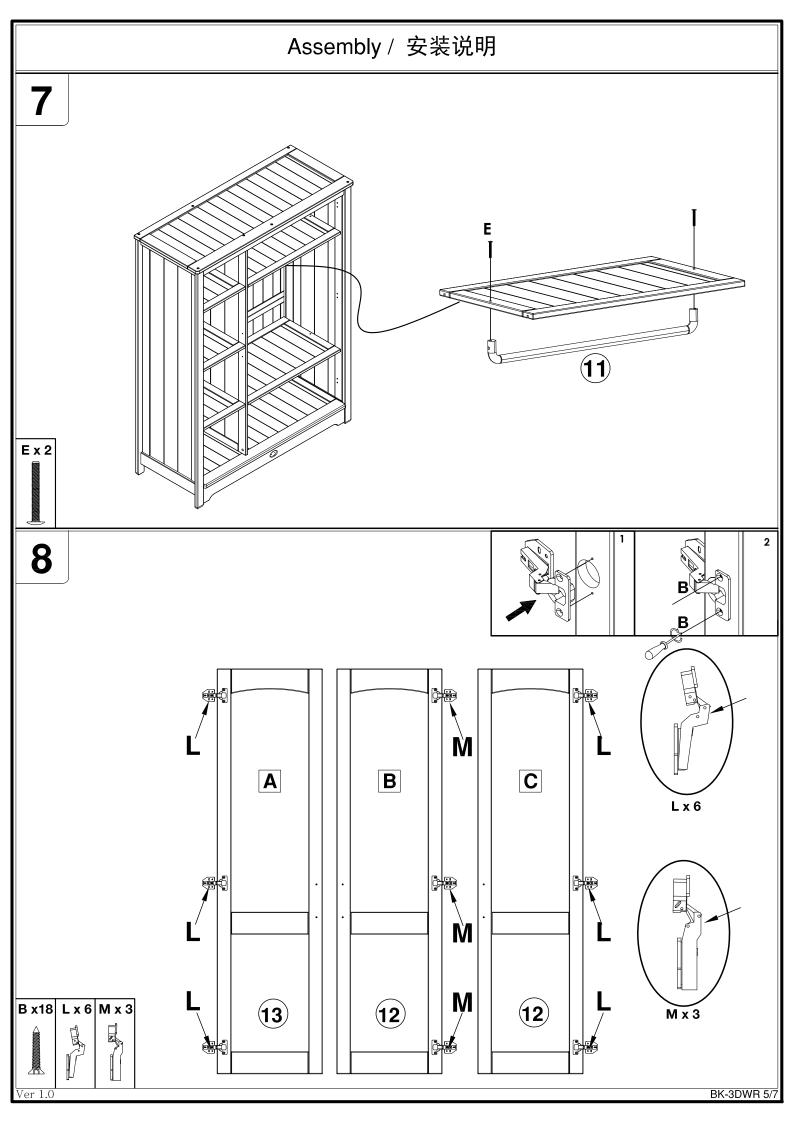
Parts List / 部件清单

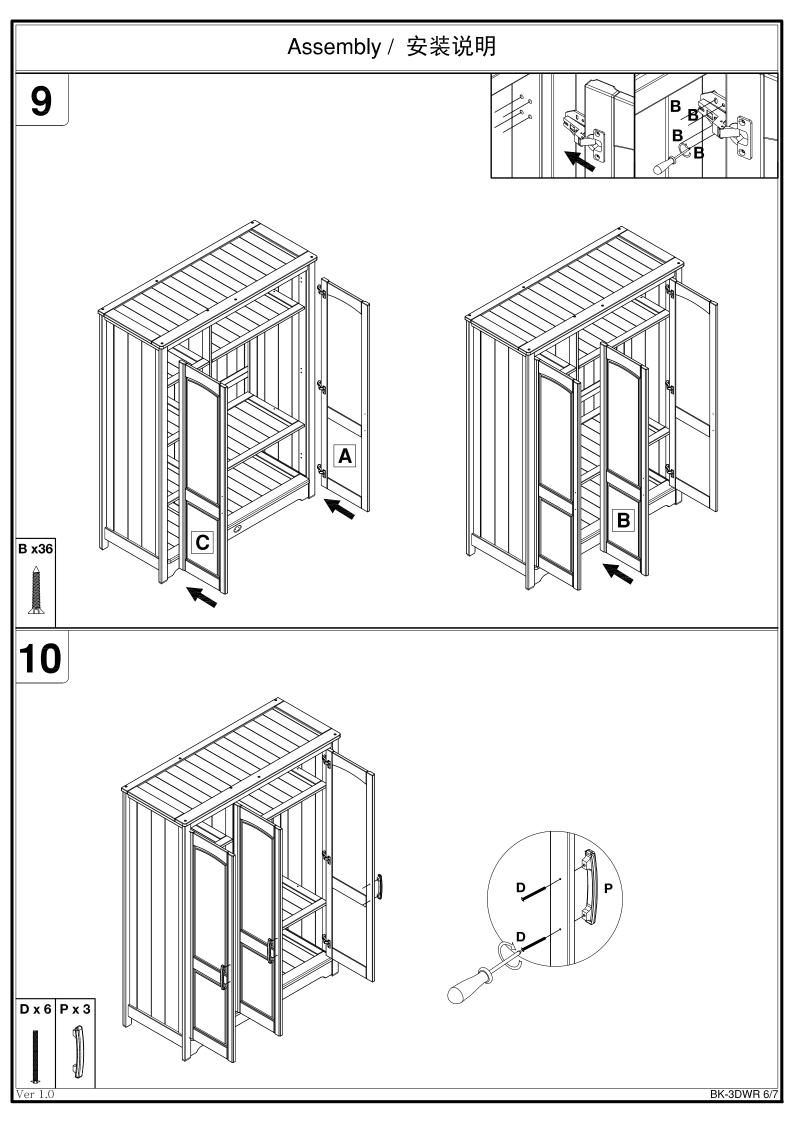










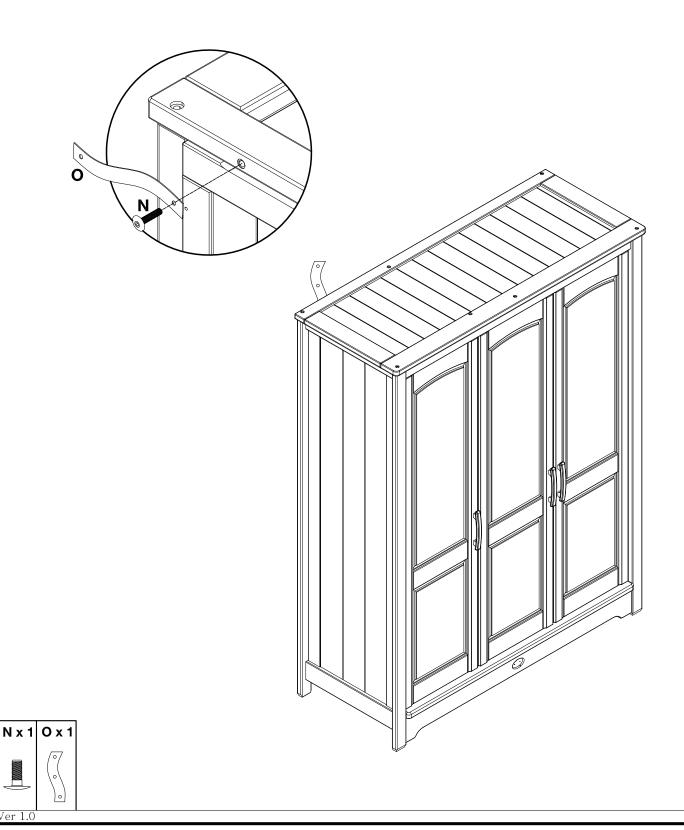


Assembly / 安装说明

11

Note: Place the assembled furniture adjacent to the wall and fix to the wall using the appropriate screw for that wall type. If you are in any doubt about the correct type of fitting to use, please seek professional advice.

注意: 请将组装好的家具靠墙放置,并用相应的安全带与螺丝将其固定在墙上。 如果您对所使用的五金有疑问,请寻求相关专业的建议。



BK-3DWR 7/7



Kids Furniture Care Instructions

We hope you love your new Boori Kids furniture and it becomes an important part of your family home. In order to keep your furniture looking its best, please follow these care instructions.

Assembly

- When assembling your furniture, please follow the assembly instructions and use the tools supplied
- Boori products should only be assembled by an adult away from children
- Heavy components should be lifted by two people to prevent injury
- Every section that is assembled should be checked after assembly before moving onto the next stage

Product Positioning

- This product is made of timber and is therefore flammable
- Do not place your Boori furniture near open flames, fire places or extreme heat sources such as electric or gas heaters
- Do not direct sprayers or humidifiers at the furniture as they can cause damage
- Where possible avoid exposing furniture to extreme changes in temperature. Timber is a natural product and will want to expand and contract as the temperature varies. Extreme temperature variations can damage timber products.
- Avoid direct exposure to sunlight as this can cause our natural timber and plant oil colours to fade.
- Black rubber feet on items such as radios, computers and picture frames can cause marks. Always use a felt mat (not plastic) to protect your Boori furniture
- Do not place in damp environments or areas with high levels of moisture as this encourages mould growth.

Cleaning

- Clean your furniture by wiping with a soft, damp cloth
- If necessary, use a mild soapy solution and wipe clean with a soft cloth
- Do not use strong household cleaners
- Always wipe in the direction of the wood grain, not in circles.
- Wipe up spills immediately with a soft cloth
- Protect the furniture against bedwetting as this can lead to discolouration

Maintenance

- We advise that you regularly check the safety of your furniture
- Ensure all bolts and screws are tightened and check for loose connections, missing parts or sharp or pointed edges
- · Avoid contact with sharp objects and hot liquids
- When moving furniture always lift and place it into position; do not drag. We recommend that two people lift or alter the positioning of the furniture

Product testing Standards

• Standard: GB 28007-2011 EN 747-1: 2012+ A1: 2015 AS/NZS 4220: 2010