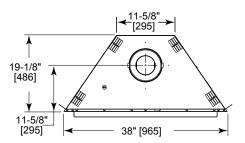
Specifications Novus NDV3933I-B



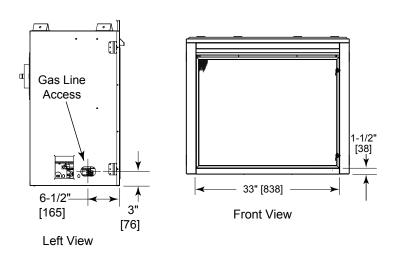
Please consult the manufacturer's installation manual for all details and requirements before making a final design layout decision.

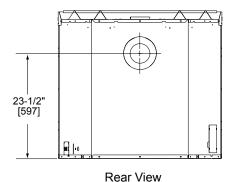
# Novus NDV3933I-B Direct Vent Gas Fireplace

MODEL	FRONT WIDTH		BACK WIDTH		HEIGHT		DEPTH		VIEWING AREA
NDV3933I-B	Actual	Framing	Actual	Framing	Actual	Framing	Actual	Framing	33 x 22-5/8
ND V03001-D	38	39	11-5/8	39	35-1/4	34-7/8	19-1/8	19-5/8	



Top View





Alternative Gas Access 31-1/2" 34-1/2" Electrical [800] [876] Access 35-1/4" 2-3/8" [896] [60] 2" 8" [203] [51] 15-3/4" [400]

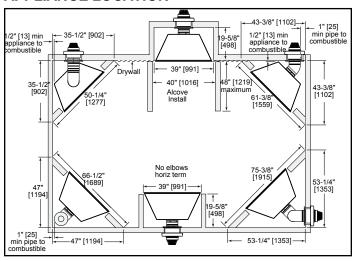
Right View

Specifications Novus NDV3933I-B

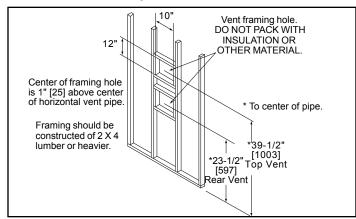
## MINIMUM FIREPLACE CLEARANCES

AREA	TO COMBUSTIBLES (in inches)		
CLEARANCE TO CEILING	30		
COMBUSTIBLE/NON-COMBUSTIBLE FLOOR	0		
SIDES OF APPLIANCE	0		
FRONT OF APPLIANCE	36		

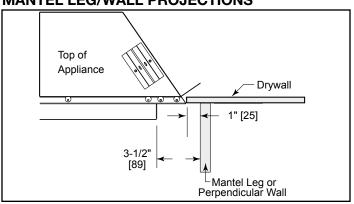
#### APPLIANCE LOCATION



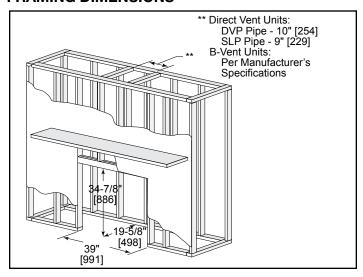
#### WALL PENETRATION



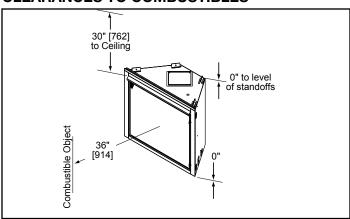
## MANTEL LEG/WALL PROJECTIONS



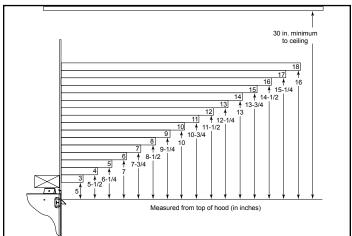
#### FRAMING DIMENSIONS



#### **CLEARANCES TO COMBUSTIBLES**



# **MANTEL PROJECTIONS**



C UL US LISTED	UL307B				
CAN	CSA 2.33b-2008				
US	ANSI Z21.88a-2008				
PRODUCT LISTING CODES					

Product information provided is not complete and is subject to change without notice. Product installation must adhere strictly to instructions accompanying product to avoid risk of fire and potential injury.

Additional information can be found online at www.heatilator.com



