# Gem Chandelier Ring 10

GMCHRN10

C€ IP20 UK

#### Materials

Hand blown corroded borosilicate glass and hand finished or electroplated brass.

#### Weight incl. canopy

~10 kg

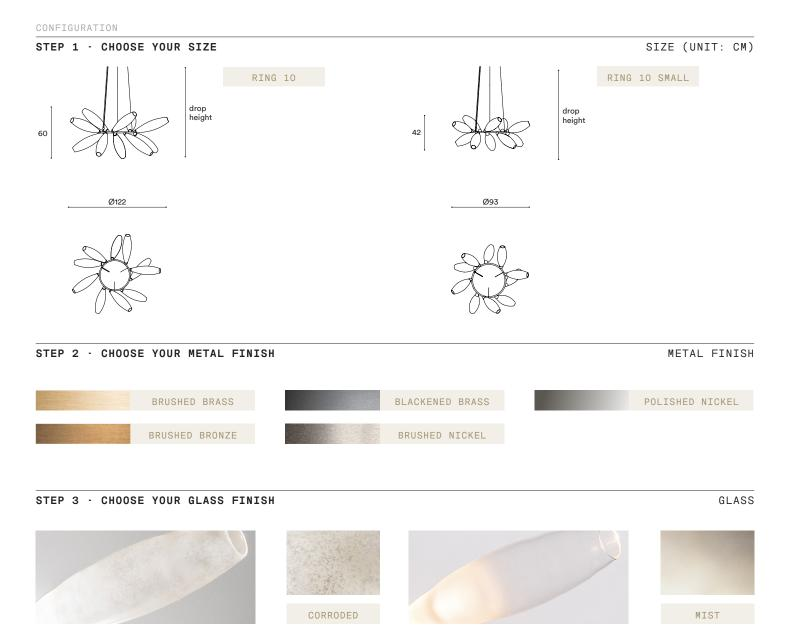
**Power Input** 220-240V 50-60Hz

## Light Source (included)

10 Proprietary Gem LEDs. 22W, 2070 Lumens, 2700K warm white. CRI>95.



GEM CHANDELIER RING 10



GIOPATO & COOMBES

### STEP 5 - CHOOSE YOUR CANOPY AND DRIVER

CANOPY + DRIVER

ТҮРЕ

## + STANDARD BUILTIN PHASECUT DRIVER

A. We provide a D170 canopy with a builtin LED driver with **phasecut dimming** as standard.

D170 | Ø17 X 5CM

SCM MATCHING FINISH PHASECUT

#### + OTHER BUILTIN DRIVERS AVAILABLE ON REQUEST

B. We can also provide builtin LED drivers with 1-10 Volt, Switch / Push or DALI dimming, if required by your electrician.



## + REMOTE DRIVERS AVAILABLE ON REQUEST

B. If your electrician can wire the LED Drivers remotely (rather than builtin to the canopy) we can provide the following options:



MATCHING FINISH	
PHASECUT	
1-10 VOLT	
SWITCH/PUSH	
DALI	

# Gem Chandelier Ring 14

GMCHRN14

C€ IP20 UK

#### Materials

Hand blown corroded borosilicate glass and hand finished or electroplated brass.

### Weight incl. canopy

~13 kg

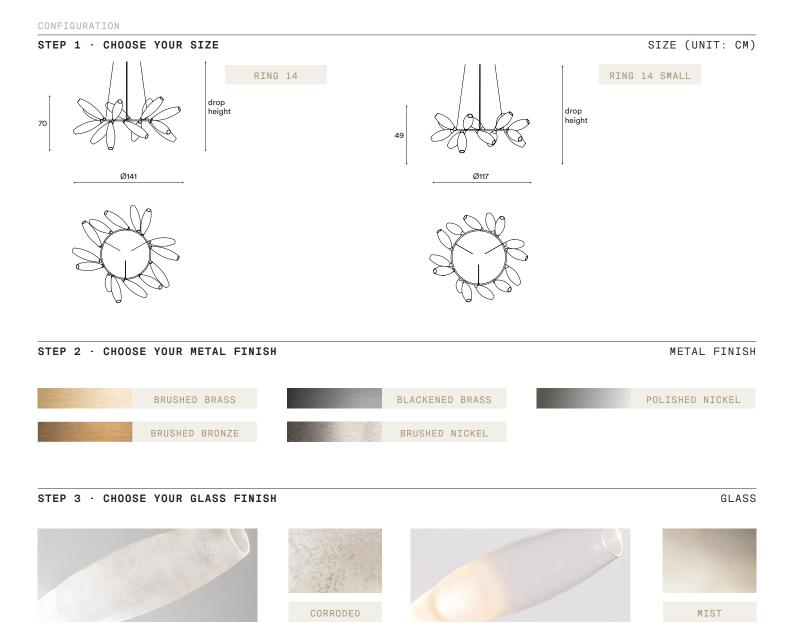
**Power Input** 220-240V 50-60Hz

## Light Source (included)

14 Proprietary Gem LEDs. 31W, 2900 Lumens, 2700K warm white. CRI>95.



GEM CHANDELIER RING 14



el Wire and Flex Cable Available options:	STEP 4 - CHOOSE YOUR SUSPENS	SION TYPE	
4 M	Steel Wire and Flex Cable	Available options:	
10M		4 M	
		10M	

### STEP 5 - CHOOSE YOUR CANOPY AND DRIVER

CANOPY + DRIVER

## + STANDARD BUILTIN PHASECUT DRIVER

A. We provide a D170 canopy with a builtin LED driver with **phasecut dimming** as standard.

D170 | Ø17 X 5CM

X 5CM MATCHING FINISH
PHASECUT

#### + OTHER BUILTIN DRIVERS AVAILABLE ON REQUEST

B. We can also provide builtin LED drivers with 1-10 Volt, Switch / Push or DALI dimming, if required by your electrician.



## + REMOTE DRIVERS AVAILABLE ON REQUEST

B. If your electrician can wire the LED Drivers remotely (rather than builtin to the canopy) we can provide the following options:



MATCHING FINISH	
PHASECUT	
1-10 VOLT	
SWITCH/PUSH	
DALT	
DALI	

# Gem Chandelier Ring 20

GMCHRN20

C€ IP20 UK

#### Materials

Hand blown corroded borosilicate glass and hand finished or electroplated brass.

#### Weight incl. canopy

~19 kg

**Power Input** 220-240V 50-60Hz

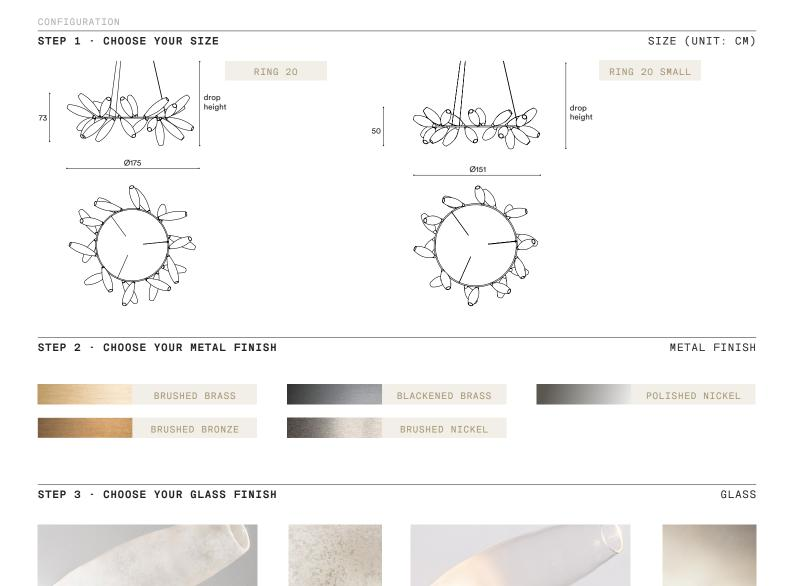
# Light Source (included)

20 Proprietary Gem LEDs. 44W, 4140 Lumens, 2700K warm white. CRI>95.



MIST

GEM CHANDELIER RING 20



GIOPATOSCOOMBES

CORRODED

EP 4 - CHOOSE YOUR SUS	PENSION TYPE	SUSPENS
Steel Wire and Flex Cable Suspension, adjustable on site.	Available options:	
	4.M	
	10M	

## STEP 5 - CHOOSE YOUR CANOPY AND DRIVER

CANOPY + DRIVER

## + STANDARD BUILTIN PHASECUT DRIVER

A. We provide a D300 canopy with a builtin LED driver with **phasecut dimming** as standard.

D3(

00   Ø30 X 5CM	MATCHING FINISH
	PHASECUT

#### + OTHER BUILTIN DRIVERS AVAILABLE ON REQUEST

B. We can also provide builtin LED drivers with 1-10 Volt, Switch / Push or DALI dimming, if required by your electrician.



## + REMOTE DRIVERS AVAILABLE ON REQUEST

B. If your electrician can wire the LED Drivers remotely (rather than builtin to the canopy) we can provide the following options:

