Dewdrops Chandelier Circular 05 Bubbles

DDCHCR05

UK CA IP20

Materials

Hand blown transparent borosilicate glass and hand finished or electroplated brass.

Weight incl. canopy


~5.5 kg

Power Input

220-240V 50-60Hz

Light Source (included)

5 LED GlassDrops, 2 LED UpSpots. 20W, 1650 Lumens, 2700K warm white. CRI>90.

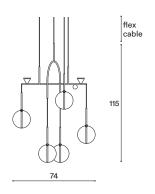


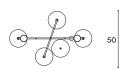
CONFIGURATION

STEP 1 - CHOOSE YOUR METAL FINISH



SIZE (UNIT: CM)





STEP 2 - CHOOSE YOUR SUSPENSION TYPE

SUSPENSION TYPE



Black Fabric Flex Cable

Drop height adjustable on site:




White Fabric Flex Cable


Drop height adjustable on site:

+ STANDARD BUILTIN PHASECUT DRIVER

A. We provide a D300 canopy with a builtin LED driver with **phasecut dimming** as standard.



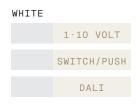





+ OTHER BUILTIN DRIVERS AVAILABLE ON REQUEST

B. We can also provide builtin LED drivers with 1-10 Volt, Switch / Push or DALI dimming, if required by your electrician.







+ REMOTE DRIVERS AVAILABLE ON REQUEST

B. If your electrician can wire the LED Drivers remotely (rather than builtin to the canopy) we can provide the following options:







Dewdrops Chandelier Linear 07 Bubbles

DDCHLN07

IP20

Materials

Hand blown transparent borosilicate glass and hand finished or electroplated

Weight incl. canopy

~8 kg

Power Input

220-240V 50-60Hz

Light Source (included)

7 LED GlassDrops, 3 LED UpSpots. 29W, 2390 Lumens, 2700K warm white. CRI>90.

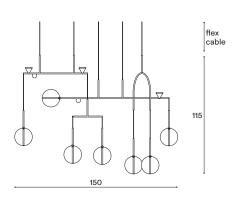


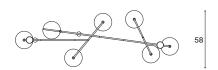
CONFIGURATION

STEP 1 - CHOOSE YOUR METAL FINISH



SIZE (UNIT: CM)





STEP 2 - CHOOSE YOUR SUSPENSION TYPE

SUSPENSION TYPE



Black Fabric Flex Cable

Drop height adjustable on site:

4M	
10M	



White Fabric Flex Cable


Drop height adjustable on site:

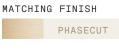
4 M	
10M	

+ STANDARD BUILTIN PHASECUT DRIVER

A. We provide a L950 canopy with a builtin LED driver with **phasecut dimming** as standard.



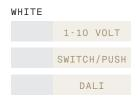





+ OTHER BUILTIN DRIVERS AVAILABLE ON REQUEST

B. We can also provide builtin LED drivers with 1-10 Volt, Switch / Push or DALI dimming, if required by your electrician.







+ REMOTE DRIVERS AVAILABLE ON REQUEST

B. If your electrician can wire the LED Drivers remotely (rather than builtin to the canopy) we can provide the following options:

