# Cirque Floor-to-Ceiling Column

CQFCCM

C€ IP20 UK

### Materials


Transparent borosilicate glass and hand finished brass.

### Power Input

220-240V 50-60Hz

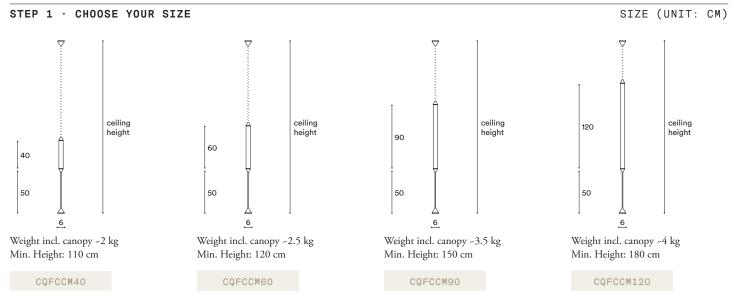
# Light Source (included)

2 Proprietary Cirque LEDs. 9W, 800Lumens, 2700K warm white. CRI>95.



CIRQUE FLOOR-TO-CEILING COLUMN 90

CONFIGURATION



STEP 2 - CHOOSE YOUR METAL FINISH

METAL FINISH



## STEP 3 - CHOOSE YOUR CEILING HEIGHT

CEILING HEIGHT

# Metal tube suspension

Specify your Ceiling height in cm to our sales team.

Note:

No cable showing Not adjustable on site

MADE TO ORDER

# + STANDARD BUILTIN PHASECUT DRIVER

A. We provide a D95 canopy with a builtin LED driver with **phasecut dimming** as standard.

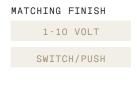




# + OTHER BUILTIN DRIVERS AVAILABLE ON REQUEST

B. We can also provide builtin LED drivers with **1-10 Volt, Switch / Push or DALI** dimming, if required by your electrician. These dimming options are available as following:







MATCHING FINISH
DALI

## + REMOTE DRIVERS AVAILABLE ON REQUEST

B. If your electrician can wire the LED Driver remotely (rather than builtin to the canopy) we can provide it. These dimming options are available as following:



