UP / DOWN LIGHT

DATE: PROJECT: FIRM: CATALOG NO.: COMMENTS:























UD Series luminaires from Lumux are elegant architectural up and down lights, precision engineered for durability and performance.

UD420 offers a distinctively contemporary, minimalist design. Ideal for illuminating walkways, porches and porticos, and as accent lighting, UD420 is a powerful outdoor LED solution. UD420 features a diecast aluminum housing with a shielded light source to enhance visual comfort, with field-selectable CCT and Wattage, and 30°, 40°, and 60° beam angle options. An optional external emergency battery pack delivers 1,000 Im over 90 min. UD Series luminaires are energy-efficient for long-lasting indoor and outdoor applications.



UP / DOWN LIGHT

DATE: PROJECT: FIRM: CATALOG NO.: COMMENTS:

UD420 is a high-efficacy luminaire with independent up and down specification, beam angle options, and field-selectable CCT and Wattage.

Ordering Guide

| Catalog No. | Beam Angle | Wattage | LED Color | Color Temp ¹ | Voltage | Finish | Options ² |
|-------------|-------------------|-----------------|-----------|----------------------------------|----------|---|---|
| UD420 | 30° 40° 60° | 6W 9W 12W | White | 2700K 3000K 3500K 4000K | 120-277v | Black White Silver Bronze Custom RAL ² | □ Uplight & Downlight □ Uplight only □ Downlight only □ Photocell □ External Battery Pack |

¹Consult factory for additional options ²Consult factory for additional pricing

Catalog No.: _

| Performance Specifications | | | |
|-----------------------------------|------------------------------|--|--|
| Flux 1,150 lm (4000K) | LER 100 lm/W (4000K) | | |
| Power 12W | 120-277v input voltage | | |
| Starting temp. rated to -20°F | Photocell option | | |
| Integrated 0-10v Dimming | External Battery Pack option | | |
| Lumon Maintonanco*: 170 > 60K brs | | | |

Lumen Maintenance*: L70 > 60K hrs





*Lumen Maintenance Report: Nichia Test Documentation No.: NFSW757GT-V3

| Environmental Specifications | | | |
|--|------------------------------|--|--|
| Downlight BUG Rating: B1-U0-G0 | Field-selectable CCT | | |
| CRI 80 | Color temperature options | | |
| IP65 | ETL listed for wet-locations | | |
| Effective Projected Area: < 0.4 sq.ft. | Marine Grade option | | |
| 5-year limited warranty | Made in the USA | | |

Delivered Lumens & Wattage per color temperature:

| UD420 6W (30°/40° beam) UD420 9W (30°/40° beam) UD420 12W (30°/40° beam) IBP | 550 lm 850 lm 1050 lm | 900 lm | 600 lm 900 lm 1150 lm | 6W 9W 12W |
|---|-----------------------------|--------|-----------------------------|-----------------|
|---|-----------------------------|--------|-----------------------------|-----------------|

Housing: Heavy-duty construction of corrosion resistant, low copper diecast aluminum, enclosing a glass optic and anodized aluminum reflector with a step baffle frame, secured with vandal resistant, stainless steel screws.

Lens: Sealed one-piece shatter-proof clear glass optic.

Gasket: Closed-cell silicone foam gasket seals out moisture, dust, and insects, for weather-tight operation. IP65 - ETL listed for wet-locations.

Mounting: Surface mounted to wall or column. Mounting bracket provided fits any standard 3" or 4" junction box.

Finish: Zinc polyester powder coat finish in black, white, silver, bronze, or any custom RAL color. Consult factory for marine grade or antimicrobial finish.

Light Engine: Constant Current driver with integrated 0-10v dimming, powering high quality LEDs with field-selectable color temperature and wattage: 6W, 9W, and 12W.

External Emergency Battery Pack: Optional external emergency 10W EBP provides 1,000 lumens with 90 minute battery life.

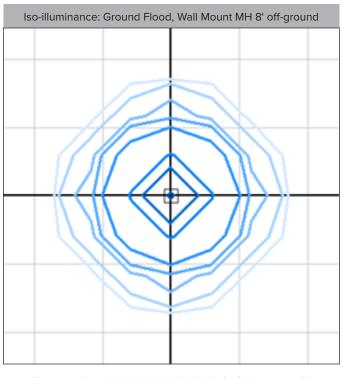
Content of specification sheet subject to change

LUMUX LIGHTING — 7803 Industry Ave, Pico Rivera, CA 90660 sales@lumux.com | 562-801-5100

LUMUX UP / DOWN LIGHT UD420 - 30° BEAM

| Photometry | IESNA: LM-63-2002 |
|---------------------------------|-------------------------------|
| TEST: 14626184.01 | TEST LAB: UL Verification Svs |
| LUMINAIRE: UD420 | DATE: 2023-01-06 |
| IES Classification: n/a | Longitudinal Class: n/a |
| Luminaire Lumens | 1156 (4000K) |
| Luminaire Efficacy Rating (LER) | 100 lm/W |
| Total Luminaire Watts | 11.53W |
| Upward Waste Light Ratio | 0.52 |
| Max. Candela | 1643.2 |
| Max. Cd. < 90° Vertical | 1521.8 |
| Max. Cd. (At 90 Deg. Vert.) | 1.4 (0.1% Luminaire) |
| Max. Cd. (80 to <90 Deg. Vert.) | 2 (0.2% Luminaire) |
| Cutoff Classification: N.A. | BUG Rating: B1-U4-G0 |

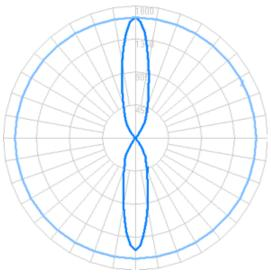
Technical aspects may change without notice.



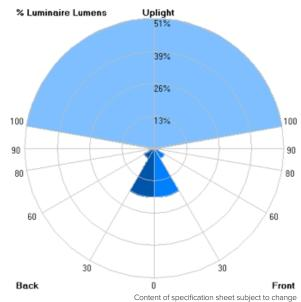
Foot-candles: 0.1, 0.2, 0.5, 1, 2, 5, 10 | Grid spacing 5'

Sample isoilluminance plots. For actual values, use Lumux IES file with photometry software and correct surface reflectances.

Candela



| Zonal Lumens - Wall Mount | | | | | |
|---------------------------|-----------|--------|-------|--|--|
| LCS | Zone | Lumens | %Lum. | | |
| FL | (0-30) | 224.9 | 19.4 | | |
| FM | (30-60) | 52.2 | 4.5 | | |
| FH | (60-80) | 3.4 | 0.3 | | |
| FVH | (80-90) | 0.9 | 0.1 | | |
| BL | (0-30) | 224.9 | 19.4 | | |
| BM | (30-60) | 52.2 | 4.5 | | |
| BH | (60-80) | 3.4 | 0.3 | | |
| BVH | (80-90) | 0.9 | 0.1 | | |
| UL | (90-100) | 1.7 | 0.1 | | |
| UH | (100-180) | 596.2 | 51.4 | | |
| | Total | 1161 | 100 | | |



LUMUX LIGHTING 7803 Industry Ave, Pico Rivera, CA 90660 sales@lumux.com | 562-801-5100

LUMINAIRES IN THE COLLECTION UP & DOWN LIGHTS - CYLINDRICAL



DL100



DL500



UD110



UD410



UD420



UD430



UD440