LUMUX STEP LIGHT SL640


DATE: PROJECT: FIRM: CATALOG NO.: COMMENTS:







SL640SS stainless steel faceplate window grill over impact-resistant glass diffuser



SL640 powder coated faceplate window grill over impact-resistant glass diffuser

SL640 from Lumux is an elegant architectural window pane step light, precision engineered for durability and performance.

SL640 offers a distinctively contemporary, minimalist design. Ideal for illuminating steps, facades, and walls, SL640 is a powerful outdoor LED solution. SL600 Series step lights are energy-efficient for long-lasting indoor and outdoor applications. The SL600 Series features models with clear woven frost-glass diffusers, protective grills, or glare-hoods to shield the light source.





Content of specification sheet subject to change

LUMUX STEP LIGHT SL640

DATE: PROJECT: FIRM: CATALOG NO.: COMMENTS:

SL640 is an elegant step and wall light with a windowpane design and many color options, perfect for campus, resort and residential use.

Ordering Guide

Catalog No.	LED Color	Color Temp ¹	Voltage	Finish	Options ²
SL640	White	2700K	120-277v	Stainless Steel	□ 0-10v Dimming □ Concrete pour box
	Amber-TF Amber	<u>3000K</u> 3500K		Black White	
	Red	4000K		Silver	
	Green			Bronze	
	Blue			Custom RAL ²	

¹Consult factory for additional options

²Consult factory for additional pricing


Catalog No.: _

Performance Specifications			
Flux 330 lm (4000K)	LER 40 Im/W		
Power 9W	120-277v input voltage		
Starting temp. rated to -20°F	Constant Current		
Dimmable driver (0-10v) option			
Lumen Maintenance*: L70 >100K hrs			

10.75" 9.25" c/c mounting



SL640SS stainless steel faceplate window grill over impact-resistant glass diffuser



SL640 powder coated faceplate window grill over impact-resistant glass diffuser

Environmental Specifications			
BUG rating: B0-U3-G1			
CRI 80	Color temperature options		
IP65	ETL listed for wet-locations		
Effective Projected Area n/a	Marine Grade option		
5-year limited warranty	Made in the USA		

Delivered Lumens & Wattage per color temperature:

SI 640			3500K 330 lm		
SL040	500 III	520 111	550 III	550 III	900

For higher lumen packages, please consult the Lumux sales team.

Housing: SL640 features a stainless steel or powder-coated faceplate mounted to a diecast aluminum housing with vandal-resistant stainless steel screws.

Lens: Sealed one-piece shatter-proof frosted glass diffuser.

Gasket: Closed-cell silicone foam gasket that seals out moisture, dust, and insects, for weather tight operation.

Mounting: Recessed, with optional concrete pour-box.

Installation: Please refer to installation instructions.

Finish: Zinc-polyester powder coat finish in black, white, silver, bronze, or any custom RAL color. Consult factory for marine grade or anti-microbial finish.

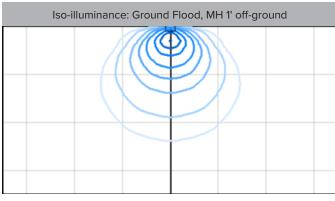
Dimensions & Options

*Lumen Maintenance Report: Forzlux Test Documentation No.: BB12TB

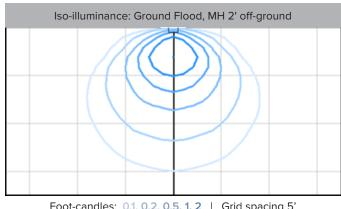
LUMUX **STEP LIGHT** SL640

Photometry	IESNA: LM-63-2002
TEST: 1173030 (edited)	TEST LAB: UL Verification Svs.
LUMINAIRE: SL640	DATE: 2022-01-01
IES Classification: Type IV	Longitudinal Class: Very Short
Luminaire Lumens	334 (4000K)
Luminaire Efficacy Rating (LER)	40
Total Luminaire Watts	8.423W
Upward Waste Light Ratio	0.49
Max. Candela	171.9
Max. Cd. < 90° Vertical	171.9
Max. Cd. (At 90 Deg. Vert.)	171.9 (51.4% Luminaire)
Max. Cd. (80 to <90 Deg. Vert.)	171.9 (51.5% Luminaire)
Cutoff Classification: N.A.	BUG Rating: B0-U3-G1

Technical aspects may change without notice.

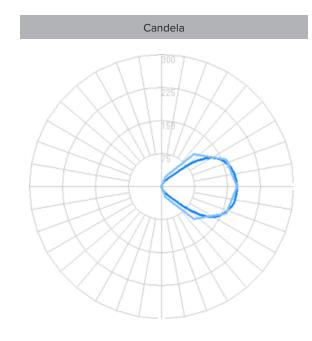


Foot-candles: 0.1, 0.2, 0.5, 1, 2, 5, 10 | Grid spacing 5'

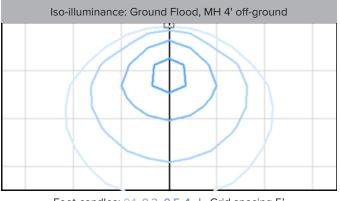


Foot-candles: 0.1, 0.2, 0.5, 1, 2 | Grid spacing 5'

DATE:	
PROJECT:	
FIRM:	
CATALOG NO.:	
COMMENTS:	



Zonal Lumens					
LCS	Zone	Lumens	%Lum.		
FL	(0-30)	1.4	0.4		
FM	(30-60)	34.4	10.3		
FH	(60-80)	84.0	25.1		
FVH	(80-90)	50.7	15.2		
BL	(0-30)	0.0	0.0		
BM	(30-60)	0.0	0.0		
BH	(60-80)	0.05	0.0		
BVH	(80-90)	0.05	00.0		
UL	(90-100)	50.6	15.1		
UH	(100-180)	113.0	33.8		
	Total	334	100		



Foot-candles: 0.1, 0.2, 0.5, 1 | Grid spacing 5'

Content of specification sheet subject to change

- LUMUX LIGHTING -Sample isoilluminance plots. For actual values, use Lumux IES 7803 Industry Ave, Pico Rivera, CA 90660 sales@lumux.com | 562-801-5100

LUMUX HOUSING & POUR BO

DATE:

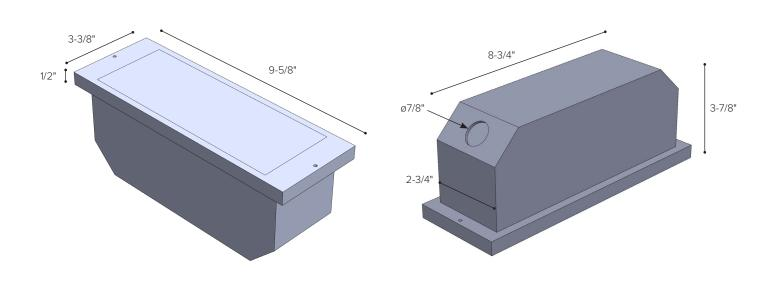
PROJECT:

FIRM:

CATALOG NO.:

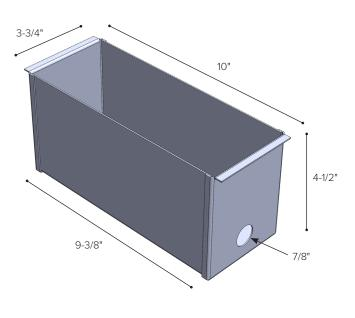
COMMENTS:

HOUSING & POUR BOX DIMENSIONS SL600 SERIES



Luminaire Housing - Top View





Concrete Pour Box


LUMINAIRES IN THIS COLLECTION SL600 SERIES DIFFUSER & LOUVER OPTIONS



SL600SS stainless steel faceplate impact-resistant glass diffuser



SL630SS stainless steel faceplate flat grill over impact-resistant glass diffuser



SL632SS stainless steel faceplate fine grill with angled louvers



SL640SS stainless steel faceplate window grill over impact-resistant glass diffuser



SL650 powdercoated faceplate glare-hood over impact-resistant glass diffuser



SL600 powdercoated faceplate impact-resistant glass diffuser



SL630 powdercoated faceplate flat grill over impact-resistant glass diffuser



SL632 powdercoated faceplate grill featuring angled louvers



SL632V powdercoated faceplate SL632VSS stainless steel faceplate angled louvers for vertical installation

Content of specification sheet subject to change

LUMUX LIGHTING 7803 Industry Ave, Pico Rivera, CA 90660 sales@lumux.com | 562-801-5100