

DATE:	DATE:
OJECT:	PROJECT:
FIRM:	FIRM:
OG NO.:	CATALOG NO.:
MENTS:	COMMENTS:

### **STEP LIGHT**

**SL632** 
























**SL632SS** stainless steel faceplate fine grill with angled louvers



**SL632** powdercoated faceplate grill featuring angled louvers

# SL632 from Lumux is an elegant architectural grill aperture step light, precision engineered for durability and performance.

SL632 offers a distinctively contemporary, minimalist design. Ideal for illuminating steps, facades, and walls, SL632 is a powerful outdoor LED solution. SL600 Series step lights are energy-efficient for long-lasting indoor and outdoor applications. The SL600 Series features models with clear woven frost-glass diffusers, protective grills, or glare-hoods to shield the light source.

up to **135** lm

9<sub>w</sub>

up to **16** lm/W

Content of specification sheet subject to change



DATE:	
PROJECT:	
FIRM:	
CATALOG NO.:	
COMMENTS:	

## STEP LIGHT

**SL632** 

SL632 is an elegant step and wall light with a modern design and faceplate finish options, perfect for campus, resort and residential use.

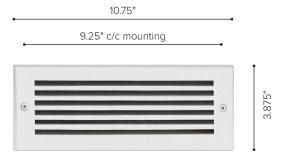
#### **Ordering Guide**

Catalog No.	LED Color	Color Temp <sup>1</sup>	Voltage	Finish	Options <sup>2</sup>
SL632	White	2700K	120-277v	Stainless Steel	0-10v Dimming
	Amber-TF	3000K		Black	☐ Concrete pour box
	Amber	3500K		White	
	Red	4000K		Silver	
	Green			Bronze	
	Blue			Custom RAL <sup>2</sup>	

<sup>&</sup>lt;sup>1</sup>Consult factory for additional options

<sup>&</sup>lt;sup>2</sup>Consult factory for additional pricing

Performance Specifications		
Flux 135 lm (4000K)	LER 16 lm/W	
Power 9W	120-277v input voltage	
Starting temp. rated to -20°F	Constant Current	
Dimmable driver (0-10v) option		
Lumen Maintenance*: L70 >100K hrs		



**SL632SS** stainless steel faceplate fine grill with angled louvers



**SL632** powdercoated faceplate grill featuring angled louvers

#### Catalog No.: \_

Environmental Specifications		
BUG rating: B0-U3-G1		
CRI 80	Color temperature options	
IP65	ETL listed for wet-locations	
Effective Projected Area n/a	Marine Grade option	
5-year limited warranty	Made in the USA	

#### Delivered Lumens & Wattage per color temperature:

	-,		3500K		
SL630	125 lm	130 lm	135 lm	135 lm	9W

For higher lumen packages, please consult the Lumux sales team.

**Housing:** SL632 features a stainless steel or powder-coated faceplate grill mounted to a diecast aluminum housing with vandal-resistant stainless steel screws.

Lens: Sealed one-piece shatter-proof frosted glass diffuser.

**Gasket:** Closed-cell silicone foam gasket that seals out moisture, dust, and insects, for weather tight operation.

Mounting: Recessed, with optional concrete pour-box.

Installation: Please refer to installation instructions.

**Finish:** Zinc-polyester powder coat finish in black, white, silver, bronze, or any custom RAL color. Consult factory for marine grade or anti-microbial finish.

#### **Dimensions & Options**

\*Lumen Maintenance Report: Forzlux Test Documentation No.: BB12TB



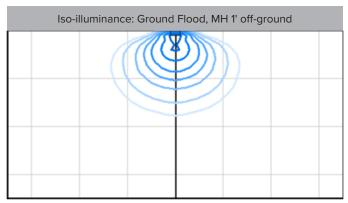
ΓE:	DATE:
CT:	PROJECT:
M:	FIRM:
O.:	CATALOG NO.:
rs:	COMMENTS:

## **STEP LIGHT**

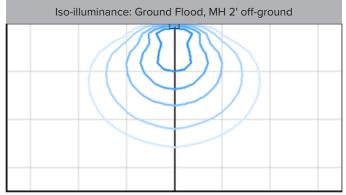
**SL632** 

IESNA: LM-63-2002
TEST LAB: UL LLC
DATE: 2022-01-20
Longitudinal Class: Very Short
137 (4000K)
16
8.644W
0.03
176.9
176.9
17.5 (12.8% Luminaire)
131.1 (95.7% Luminaire)
BUG Rating: B0-U1-G1

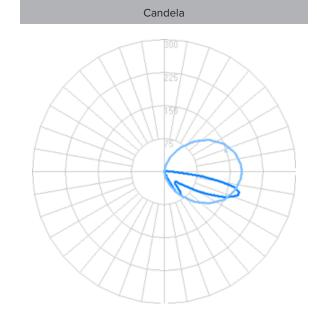
Technical aspects may change without notice.



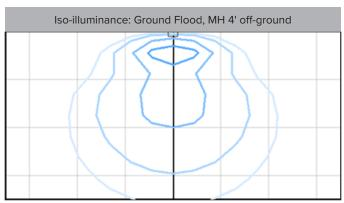
Foot-candles: 0.1, 0.2, 0.5, 1, 2, 5, 10 | Grid spacing 5'



Foot-candles: 0.1, 0.2, 0.5, 1, 2 | Grid spacing 5'



Zonal Lumens				
LCS	Zone	Lumens	%Lum.	
FL	(0-30)	1.4	1.1	
FM	(30-60)	32.3	23.6	
FH	(60-80)	78.1	57.0	
FVH	(80-90)	21.0	15.3	
BL	(0-30)	0.05	0.0	
BM	(30-60)	0.05	0.0	
BH	(60-80)	0.1	0.1	
BVH	(80-90)	0.05	0.0	
UL	(90-100)	3.2	2.3	
UH	(100-180)	0.9	0.7	
	Total	137	100	



Foot-candles: 0.1, 0.2, 0.5, 1 | Grid spacing 5'

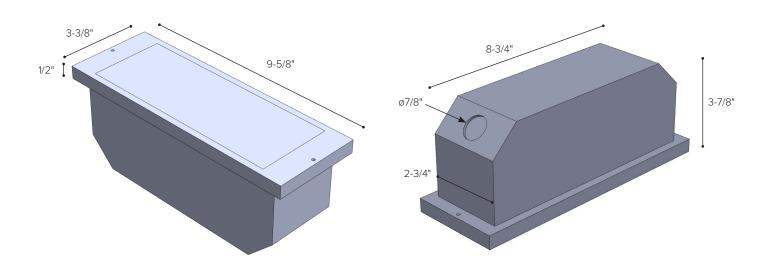
Content of specification sheet subject to change



DATE:	
PROJECT:	
FIRM:	
CATALOG NO.:	
COMMENTS:	

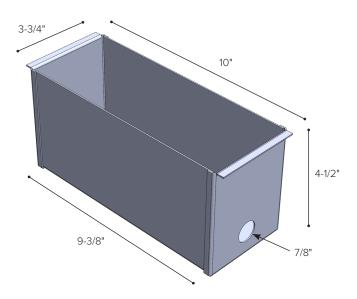
## **HOUSING & POUR BOX DIMENSIONS**

**SL600 SERIES** 



Luminaire Housing - Top View

Luminaire Housing - Bottom View



Concrete Pour Box

# LUMUX

## **LUMINAIRES IN THIS COLLECTION**

### SL600 SERIES DIFFUSER & LOUVER OPTIONS



**SL600SS** stainless steel faceplate impact-resistant glass diffuser




**SL600** powdercoated faceplate impact-resistant glass diffuser



**SL630SS** stainless steel faceplate flat grill over impact-resistant glass diffuser



**SL630** powdercoated faceplate flat grill over impact-resistant glass diffuser



**SL632SS** stainless steel faceplate fine grill with angled louvers



**SL632** powdercoated faceplate grill featuring angled louvers



**SL640SS** stainless steel faceplate window grill over impact-resistant glass diffuser





SL632V powdercoated faceplate SL632VSS stainless steel faceplate angled louvers for vertical installation



**SL650** powdercoated faceplate glare-hood over impact-resistant glass diffuser