LUMUX STEP LIGHT

DATE: PROJECT: FIRM: CATALOG NO.: COMMENTS:





SL100H

















SL100 with louver option

SL100H from Lumux is an elegant architectural step light, precision engineered for durability and performance.

SL100H offers two installation models, with either an unshielded diffuser or louvered faceplate. SL100H-1 is designed for single-side installation. The SL100H-2 model offers through-wall installation with a luminaire on both sides of the wall, perfect for hospital and medical accent illumination in both hallways and patient or laboratory rooms simultaneously, and is adjustable to fit against and within a 4" to 5" wide wall.





Content of specification sheet subject to change

LUMUX **STEP LIGHT**

DATE: PROJECT: FIRM: CATALOG NO .:

COMMENTS:

SL100H

SL100H is a functional ADA accent light with optional dual aperture, perfect for lighting both a hall and a patient room on either side of a wall.

Ordering Guide


Catalog No.	Faceplate	Wattage	LED Color	Color Temp ¹	Voltage	Finish	Options ²
SL100H-1 SL100H-2	Diffuser Louvered	10W	White Amber-TF	2700K 3000K 3500K 4000K	120-277v	Black White Silver Bronze	0-10V Dimming
				40001		Custom RAL ²	

¹Consult factory for additional options ²Consult factory for additional pricing

Catalog No.:

Performance Specifications				
Flux 280 lm (4000K)	LER 28 Im/W			
Power 10W	120-277v input voltage			
Starting temp. rated to -20°F				
0-10v Dimming Driver option				
Lumen Maintenance*: tbd				





Environmental Specifications BUG rating: B0-U1-G0 Amber-TF turtle-friendly option CRI 80 Color temperature options IP65 ETL listed for wet-locations Effective Projected Area: n/a Marine Grade option 5-year limited warranty Made in the USA

Delivered Lumens & Wattage per color temperature:

SL100H	2700K	3000K	3500K	4000K	WATTS
Diffuser	240 lm	265 lm	270 lm	280 lm	10W
Louvered	40 lm	50 lm	55 lm	60 lm	10W

*Estimated lumens. For higher lumen packages, please consult the Lumux sales team.

Housing: SL100H features a powder coated faceplate with optional protective lighting grill mounted to a diecast low-copper aluminum housing with vandal-resistant stainless steel screws. Available in single sided SL100H-1 or dual-sided SL100H-2.

Lens: Sealed one-piece shatter-proof frosted polycarbonate diffuser.

Gasket: Closed-cell silicone foam gasket that seals out moisture, dust, and insects, for weather tight operation.

Mounting: Recessed mounted into wall with integral housing. SL100H-1 fits within a 4" thick drywall wall. SL100H-2 housing is adjutable for wall thickness between 4" and 5".

Installation: Please refer to installation instructions.

Finish: Zinc-polyester powder coat finish in black, white, silver, bronze, or any custom RAL color. Consult factory for marine grade or anti-microbial finish.

Light Engine: Standard constant current non-dimming driver powering high quality LEDs. 0-10v dimming driver optional.

Content of specification sheet subject to change

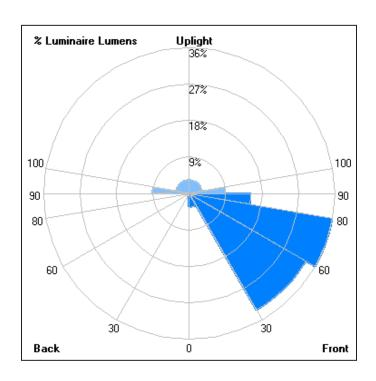
LUMUX LIGHTING -7803 Industry Ave, Pico Rivera, CA 90660 sales@lumux.com | 562-801-5100

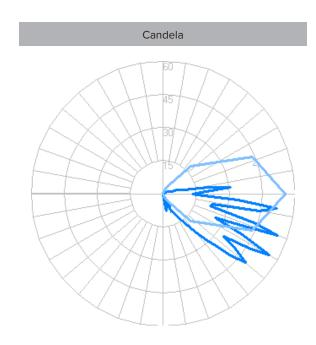
Dimensions

LUMUX STEP LIGHT SL100H

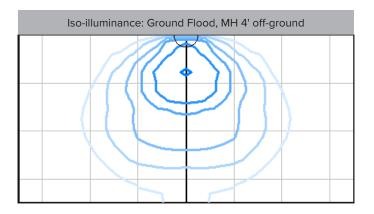
Photometry	IESNA: LM-63-2002
TEST: 33007	TEST LAB: Underwriters Laboratories Inc.
LUMINAIRE: SL100H	DATE: 2014-05-19
IES Classification: Type IV	Longitudinal Class: Very Short
Luminaire Lumens	51 (4000K)
Luminaire Efficacy Rating (LER)	5 lm/W
Total Luminaire Watts	9.7W
Upward Waste Light Ratio	0.12
Max. Candela	55.7 (360H, 60V)
Max. Cd. < 90° Vertical	55.7 (360H, 60V)
Max. Cd. (At 90 Deg. Vert.)	13.4 (26.3%Lum)
Max. Cd. (80 to <90 Deg. Vert.)	52.3 (102.5%Lum)
Cutoff Classification: N.A.	BUG Rating: B0-U1-G0

Technical aspects may change without notice.





Zonal Lumens					
LCS	Zone	Lumens	%Lum.		
FL	(0-30)	1.7	3.4		
FM	(30-60)	17.0	33.1		
FH	(60-80)	18.4	35.9		
FVH	(80-90)	7.8	15.3		
BL	(0-30)	< 0.05	0.0		
BM	(30-60)	0.1	0.1		
BH	(60-80)	< 0.05	0.0		
BVH	(80-90)	< 0.05	0.0		
UL	(90-100)	4.6	9.0		
UH	(100-180)	1.7	3.2		
	Total	51.3	100		



Content of specification sheet subject to change

– LUMUX LIGHTING –

7803 Industry Ave, Pico Rivera, CA 90660 sales@lumux.com | 562-801-5100

LUMUX STEP LIGHT SL SERIES COLLECTION



SL100H window



SL410SS



SL400SS



SL100H grill



SL2000Q



SL420SS



SL100



SL2000R



SL450SS